Hover over the icon to get more information on the data in this dashboard. $\label{eq:continuous}$



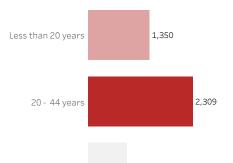


Graphs will not be displayed for counties with fewer than 10 cases.

6,849

COVID-19 Cases by Age Group



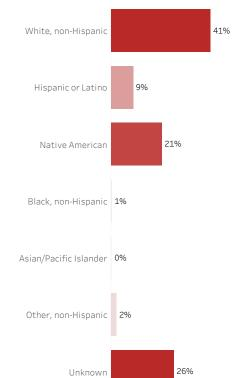






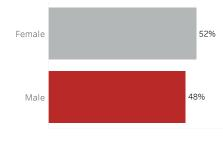


COVID-19 Cases by Race/Ethnicity



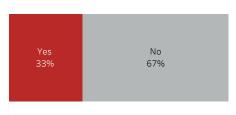
© Mapbox © OSM

COVID-19 Cases by Gender



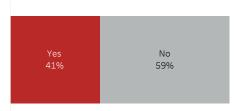
4/10/2021 Date updated:

Chronic medical condition



High-risk

(65+ years OR 1+ chronic medical condition)



Chronic medical conditions include diabetes, cardiac disease, hypertension, chronic pulmonary disease, chronic kidney disease, or chronic liver disease.