Hover over the icon to get more information on the data in this dashboard. $\label{eq:continuous}$

COVID-19 Cases by Race/Ethnicity

9%

21%

25%

White, non-Hispanic

Hispanic or Latino

Native American

Black, non-Hispanic 1%

Asian/Pacific Islander 0%

Other, non-Hispanic



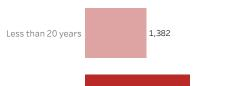


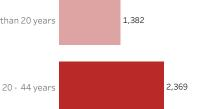
Graphs will not be displayed for counties with fewer than 10 cases.

7,007

COVID-19 Cases by Age Group













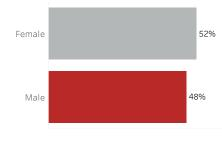




41%

© Mapbox © OSM

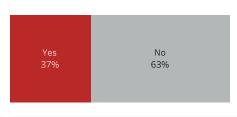
COVID-19 Cases by Gender



6/11/2021 Date updated:

Chronic medical condition

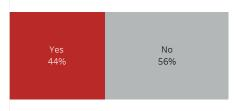
Unknown



High-risk



Unknown



3%

Chronic medical conditions include diabetes, cardiac disease, hypertension, chronic pulmonary disease, chronic kidney disease, or chronic liver disease.