Hover over the icon to get more information on the data in this dashboard. $\label{eq:continuous}$



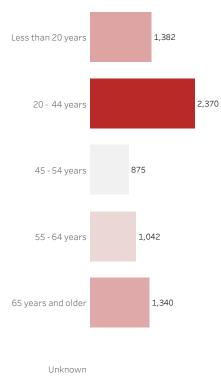


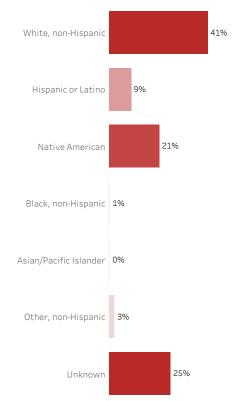
Graphs will not be displayed for counties with fewer than 10 cases.





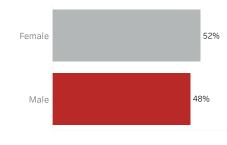




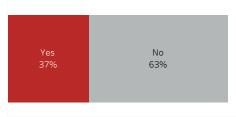


© Mapbox © OSM

COVID-19 Cases by Gender

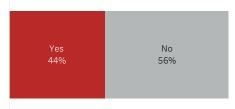






High-risk

(65+ years OR 1+ chronic medical condition)



Date updated:

6/12/2021

Chronic medical conditions include diabetes, cardiac disease, hypertension, chronic pulmonary disease, chronic kidney disease, or chronic liver disease.