

Doses in Arizona

Total number of COVID-19 vaccine doses administered: 3,558,392

Total number of COVID-19 vaccine doses ordered: 3,198,240

Percent of COVID-19 vaccine doses utilized: 111.3%

People in Arizona

Total number of **people** who have received at least 2,239,657

one dose of COVID-19 vaccine: 2,239,0

Percent of people vaccinated: 31.2%

Number of people who are **fully vaccinated** against

COVID-19: **1,423,624**

Click below to filter data by the county of vaccine administration.

*Filtering will show all people with at least one dose in the selected county or State POD.

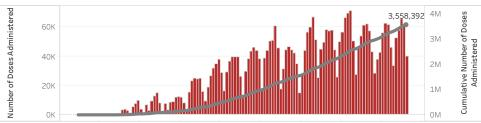


Mapbox © OSM

Click to filter on State PODs

 ${}^*36,\!742\,$ doses with missing county. Doses with missing county are included in the statewide counts.


The number of doses administered by administration date (■ cumulative sum ■ doses by day)



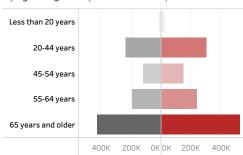
i

12/24/2020 1/8/2021 1/23/2021 2/7/2021 2/22/2021 3/9/2021 3/24/2021

People who have received at least one dose by race/ethnicity



People who have received at least one dose by age and gender (■ male ■ female)



Date updated: 4/3/2021