

i

People in Arizona Doses in Arizona

Total number of COVID-19 vaccine doses administered: 4,380,165

Total number of COVID-19 vaccine doses ordered: 3,967,370

Percent of COVID-19 vaccine doses utilized: 110.4%

Total number of **people** who have received at least 2,676,093

one dose of COVID-19 vaccine:

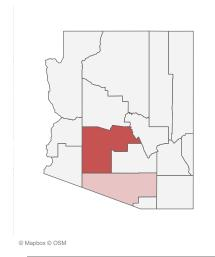
Percent of people vaccinated: 37.2%

Number of people who are fully vaccinated against

1,846,402 COVID-19:

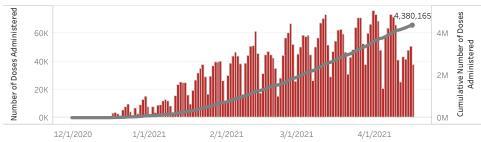


\*Filtering will show all people with at least one dose in the selected county or State POD.



\*45,288 doses with missing county. Doses with missing county are included in the statewide counts.

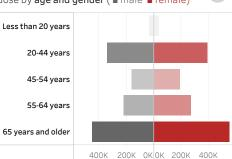
The number of doses administered by administration date ( ■ cumulative sum ■ doses by day)



by race/ethnicity White, non-Hispanic 1,300,036 (48.6%) Other Race 463,943 (17.3%) Unknown 371,914 (13.9%) 323,637 (12.1%) Hispanic or Latino Asian or Pacific Islander, 94,767 (3.5%) non-Hispanic American Indian or Alaska 64,599 (2.4%) Native, non-Hispanic Black or African American, **57,197** (2.1%) non-Hispanic

People who have received at least one dose

People who have received at least one dose by age and gender ( ■ male ■ female)



Date updated: 4/17/2021