

Doses in Arizona People in Arizona

Total number of COVID-19 vaccine doses administered: 5,798,330

Total number of COVID-19 vaccine doses ordered: 5,152,840

Percent of COVID-19 vaccine doses utilized: 112.5%

Total number of **people** who have received at least 3,277,630

one dose of COVID-19 vaccine:

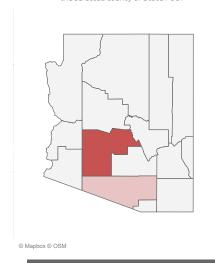
Percent of people vaccinated: 45.6%

Number of people who are fully vaccinated against

2,751,511 COVID-19:

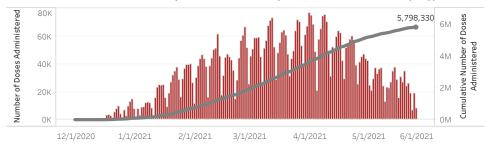
 $\operatorname{{\bf Click}}$ below to filter data by the county of vaccine administration

*Filtering will show all people with at least one dose in the selected county or State POD.



*52,338 doses with missing county. Doses with missing county are included in the statewide counts.

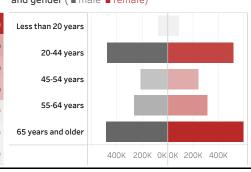
The number of doses administered by administration date (■ cumulative sum ■ doses by day)



People who have received at least one dose by race/ethnicity

White, non-Hispanic	1,557,483 (47.5%)
Other Race	550,778 (16.8%)
Hispanic or Latino	455,526 (13.9%)
Unknown	431,285 (13.2%)
Asian or Pacific Islander, non-Hispanic	123,895 (3.8%)
American Indian or Alaska Native, non-Hispanic	80,469 (2.5%)
Black or African American, non-Hispanic	78,194 (2.4%)

People who have received at least one dose by age and gender (■ male ■ female)



Date updated: 5/26/2021