

Doses in Arizona

Total number of COVID-19 vaccine doses administered: 5,908,567

Total number of COVID-19 vaccine doses ordered: 5,167,210

Percent of COVID-19 vaccine doses utilized: 114.3%

People in Arizona

Total number of **people** who have received at least 3,337,456

one dose of COVID-19 vaccine:

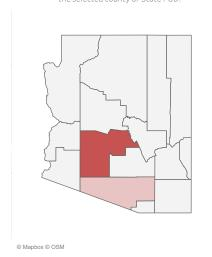
Percent of people vaccinated: 46.4%

Number of people who are fully vaccinated against

2,825,938 COVID-19:

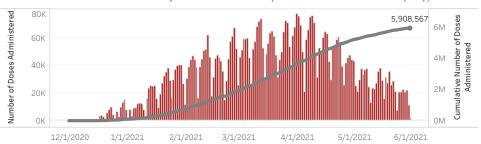
 $\operatorname{{\bf Click}}$ below to filter data by the county of vaccine administration

*Filtering will show all people with at least one dose in the selected county or State POD.



*52,641 doses with missing county. Doses with missing county are included in the statewide counts.

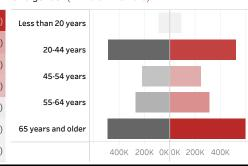
The number of doses administered by administration date (■ cumulative sum ■ doses by day)



People who have received at least one dose by race/ethnicity

White, non-Hispanic	1,582,026 (47.4%
Other Race	559,161 (16.8%
Hispanic or Latino	471,047 (14.1%
Unknown	433,403 (13.0%
Asian or Pacific Islander, non-Hispanic	126,789 (3.8%
American Indian or Alaska Native, non-Hispanic	84,178 (2.5%
Black or African American, non-Hispanic	80,852 (2.4%

People who have received at least one dose by age and gender (■ male ■ female)



Date updated: 5/31/2021