

Doses in Arizona People in Arizona

Total number of COVID-19 vaccine doses administered: 5,971,702

Total number of COVID-19 vaccine doses ordered: 5,167,210

Percent of COVID-19 vaccine doses utilized: 115.6%

Total number of **people** who have received at least 3,367,228

one dose of COVID-19 vaccine:

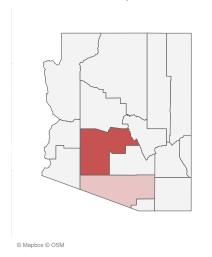
Percent of people vaccinated: 46.8%

Number of people who are fully vaccinated against

2,856,017 COVID-19:

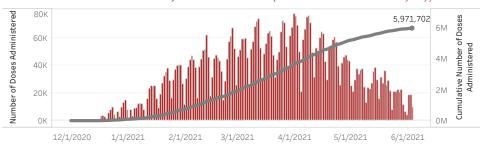
 $\operatorname{{\bf Click}}$  below to filter data by the county of vaccine administration

\*Filtering will show all people with at least one dose in the selected county or State POD.



\*54,399 doses with missing county. Doses with missing county are included in the statewide counts.

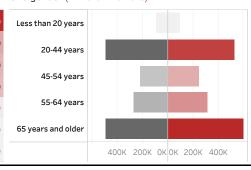
The number of doses administered by administration date ( ■ cumulative sum ■ doses by day)



People who have received at least one dose by race/ethnicity

White, non-Hispanic	<b>1,593,097</b> (47.3%)
Other Race	<b>562,661</b> (16.7%)
Hispanic or Latino	479,523 (14.2%)
Unknown	<b>436,914</b> (13.0%)
Asian or Pacific Islander, non-Hispanic	<b>128,123</b> (3.8%)
American Indian or Alaska Native, non-Hispanic	84,916 (2.5%)
Black or African American, non-Hispanic	81,994 (2.4%)

People who have received at least one dose by age and gender ( ■ male ■ female)



Date updated: 6/4/2021