

Doses in Arizona People in Arizona

Total number of COVID-19 vaccine doses administered: 5,995,809

Total number of COVID-19 vaccine doses ordered: 5,167,210

Percent of COVID-19 vaccine doses utilized: 116.0%

Total number of **people** who have received at least 3,377,402

one dose of COVID-19 vaccine:

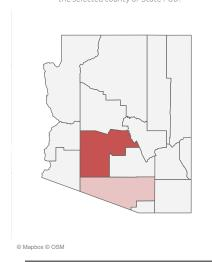
Percent of people vaccinated: 47.0%

Number of people who are fully vaccinated against

COVID-19: **2,870,702**

 $\mbox{\bf Click}$ below to filter data by the county of vaccine administration.

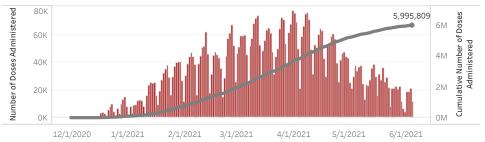
*Filtering will show all people with at least one dose in the selected county or State POD.



Click to filter on State PODs

 $*54,698\,$ doses with missing county. Doses with missing county are included in the statewide counts.

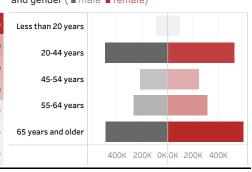
The number of doses administered by administration date (■ cumulative sum ■ doses by day)



People who have received at least one dose by race/ethnicity

White, non-Hispanic	1,597,081 (47.3%)
Other Race	564,005 (16.7%)
Hispanic or Latino	482,522 (14.3%)
Unknown	437,550 (13.0%)
Asian or Pacific Islander, non-Hispanic	128,582 (3.8%)
American Indian or Alaska Native, non-Hispanic	85,235 (2.5%)
Black or African American, non-Hispanic	82,427 (2.4%)

People who have received at least one dose by age and gender (male female)



Date updated: **6/5/2021**