

Doses in Arizona People in Arizona

Total number of COVID-19 vaccine doses administered: 6,201,598

Total number of COVID-19 vaccine doses ordered: 5,186,580

Percent of COVID-19 vaccine doses utilized: 119.6%

Total number of **people** who have received at least 3,461,366

one dose of COVID-19 vaccine:

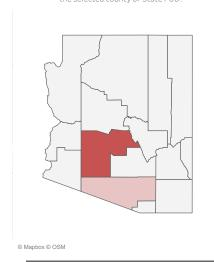
Percent of people vaccinated: 48.1%

Number of people who are fully vaccinated against

3,006,771 COVID-19:

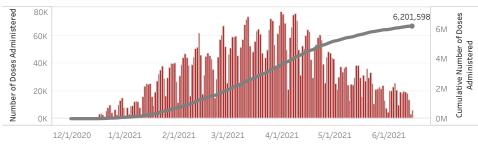
 $\operatorname{{\bf Click}}$ below to filter data by the county of vaccine administration

*Filtering will show all people with at least one dose in the selected county or State POD.



*60,319 doses with missing county. Doses with missing county are included in the statewide counts.

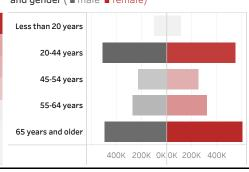
The number of doses administered by administration date (■ cumulative sum ■ doses by day)



People who have received at least one dose by race/ethnicity

White, non-Hispanic	1,657,729 (47.9%)
Other Race	608,482 (17.6%)
Hispanic or Latino	508,323 (14.7%)
Unknown	372,315 (10.8%)
Asian or Pacific Islander, non-Hispanic	134,963 (3.9%)
American Indian or Alaska Native, non-Hispanic	91,372 (2.6%)
Black or African American, non-Hispanic	88,182 (2.5%)

People who have received at least one dose by age and gender (■ male ■ female)



Date updated: 6/15/2021