

Doses in Arizona

Total number of COVID-19 vaccine doses administered: 6,238,630

Total number of COVID-19 vaccine doses ordered: 5,186,580

Percent of COVID-19 vaccine doses utilized: 120.3%

People in Arizona

Total number of **people** who have received at least 3,475,825

one dose of COVID-19 vaccine:

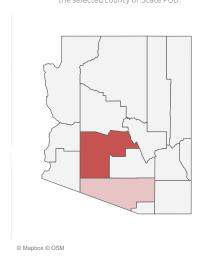
Percent of people vaccinated: 48.3%

Number of people who are fully vaccinated against

3,029,930 COVID-19:

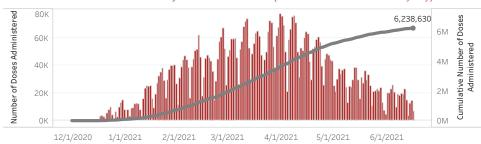
 $\operatorname{{\bf Click}}$  below to filter data by the county of vaccine administration

\*Filtering will show all people with at least one dose in the selected county or State POD.



\*61,556 doses with missing county. Doses with missing county are included in the statewide counts.

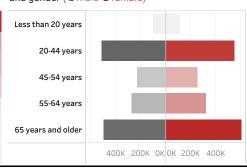
The number of doses administered by administration date ( ■ cumulative sum ■ doses by day)



## People who have received at least one dose by race/ethnicity

White, non-Hispanic	<b>1,662,737</b> (47.8%)
Other Race	<b>610,160</b> (17.6%)
Hispanic or Latino	<b>513,073</b> (14.8%)
Unknown	<b>373,678</b> (10.8%)
Asian or Pacific Islander, non-Hispanic	<b>135,543</b> (3.9%)
American Indian or Alaska Native, non-Hispanic	91,828 (2.6%)
Black or African American, non-Hispanic	88,806 (2.6%)

People who have received at least one dose by age and gender ( ■ male ■ female)



Date updated: 6/17/2021