

Doses in Arizona

Total number of COVID-19 vaccine doses administered: 6,330,250

Total number of COVID-19 vaccine doses ordered: 5,197,470

Percent of COVID-19 vaccine doses utilized: 121.8%

Total number of **people** who have received at least 3,518,504

one dose of COVID-19 vaccine:

People in Arizona

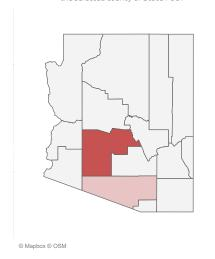
Percent of people vaccinated: 48.9%

Number of people who are fully vaccinated against

3,084,014 COVID-19:

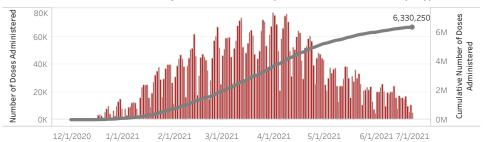
 ${\bf Click}$ below to filter data by the county of vaccine administration

*Filtering will show all people with at least one dose in the selected county or State POD.



*56,250 doses with missing county. Doses with missing county are included in the statewide counts.

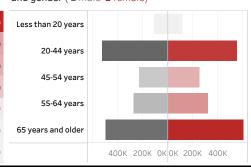
The number of doses administered by administration date (■ cumulative sum ■ doses by day)



People who have received at least one dose by race/ethnicity

White, non-Hispanic	1,678,344 (47.7%)
Other Race	616,014 (17.5%)
Hispanic or Latino	526,827 (15.0%)
Unknown	376,085 (10.7%)
Asian or Pacific Islander, non-Hispanic	137,240 (3.9%)
American Indian or Alaska Native, non-Hispanic	93,354 (2.7%)
Black or African American, non-Hispanic	90,640 (2.6%)

People who have received at least one dose by age and gender (■ male ■ female)



Date updated: 6/23/2021