

Doses in Arizona

Total number of COVID-19 vaccine doses administered: 6,705,176

Total number of COVID-19 vaccine doses ordered: 5,222,530

Percent of COVID-19 vaccine doses utilized: 128.4%

Total number of **people** who have received at least 3,676,299

one dose of COVID-19 vaccine:

Percent of people vaccinated: 51.1%

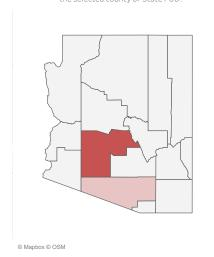
People in Arizona

Number of people who are fully vaccinated against

3,298,260 COVID-19:

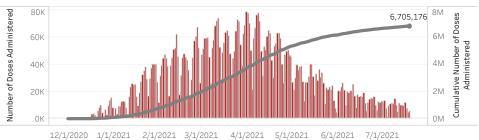
 ${\bf Click}$ below to filter data by the county of vaccine administration

*Filtering will show all people with at least one dose in the selected county or State POD.



*94,476 doses with missing county. Doses with missing county are included in the statewide counts.

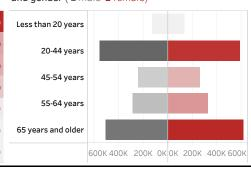
The number of doses administered by administration date (■ cumulative sum ■ doses by day)



People who have received at least one dose by race/ethnicity

White, non-Hispanic	1,727,969 (47.0%)
Other Race	633,366 (17.2%)
Hispanic or Latino	578,096 (15.7%)
Unknown	399,005 (10.9%)
Asian or Pacific Islander, non-Hispanic	142,351 (3.9%)
American Indian or Alaska Native, non-Hispanic	98,729 (2.7%)
Black or African American, non-Hispanic	96,783 (2.6%)

People who have received at least one dose by age and gender (■ male ■ female)



Date updated: 7/20/2021