

Doses in Arizona

Total number of COVID-19 vaccine doses administered: 6,717,012

Total number of COVID-19 vaccine doses ordered: 5,222,530

Percent of COVID-19 vaccine doses utilized: 128.6%

People in Arizona

Total number of people who have received at least 3,682,497

one dose of COVID-19 vaccine:

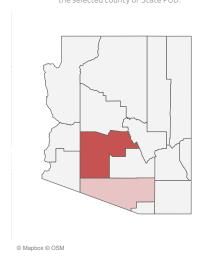
Percent of people vaccinated: 51.2%

Number of people who are fully vaccinated against

COVID-19: **3,303,351**

 $\begin{tabular}{ll} \textbf{Click} below to filter data by the county of vaccine \\ administration. \end{tabular}$

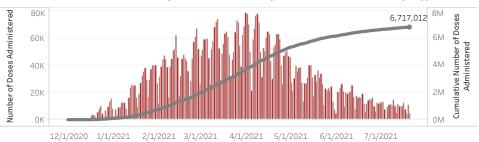
*Filtering will show all people with at least one dose in the selected county or State POD.



Click to filter on State PODs

 ${}^*95,\!463\,$ doses with missing county. Doses with missing county are included in the statewide counts.

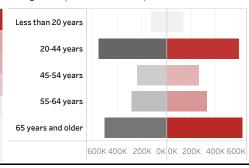
The number of doses administered by administration date (■ cumulative sum ■ doses by day)



People who have received at least one dose by race/ethnicity

White, non-Hispanic	1,730,200 (47.0%)
Other Race	633,962 (17.2%)
Hispanic or Latino	579,938 (15.7%)
Unknown	399,652 (10.9%)
Asian or Pacific Islander, non-Hispanic	142,556 (3.9%)
American Indian or Alaska Native, non-Hispanic	99,161 (2.7%)
Black or African American, non-Hispanic	97,028 (2.6%)

People who have received at least one dose by age and gender (male female)



Date updated: **7/21/2021**