

Doses in Arizona People in Arizona

Total number of COVID-19 vaccine doses administered: 7,500,825

Total number of COVID-19 vaccine doses ordered: 5,348,107

Percent of COVID-19 vaccine doses utilized: 140.3%

Total number of **people** who have received at least 4,091,474

one dose of COVID-19 vaccine:

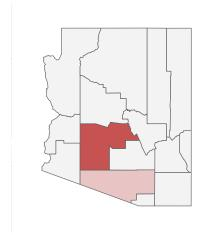
Percent of people vaccinated: 56.9%

Number of people who are fully vaccinated against

3,612,590 COVID-19:

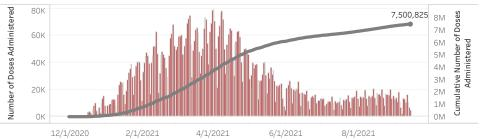
 ${\bf Click}$ below to filter data by the county of vaccine administration

*Filtering will show all people with at least one dose in the selected county or State POD.



*181,073 doses with missing county. Doses with missing county are included in the statewide counts.

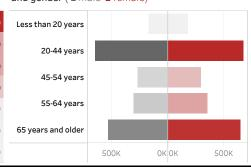
The number of doses administered by administration date (■ cumulative sum ■ doses by day)



People who have received at least one dose by race/ethnicity

White, non-Hispanic	1,876,084 (45.9%)
Hispanic or Latino	702,163 (17.2%)
Other Race	687,127 (16.8%)
Unknown	438,829 (10.7%)
Asian or Pacific Islander, non-Hispanic	152,259 (3.7%)
American Indian or Alaska Native, non-Hispanic	121,854 (3.0%)
Black or African American, non-Hispanic	113,158 (2.8%)

People who have received at least one dose by age and gender (■ male ■ female)



Date updated: 9/14/2021