

Doses in Arizona People in Arizona

Total number of COVID-19 vaccine doses administered: 7,561,381

Total number of COVID-19 vaccine doses ordered: 5,348,107

Percent of COVID-19 vaccine doses utilized: 141.4%

Total number of **people** who have received at least 4,119,160

one dose of COVID-19 vaccine:

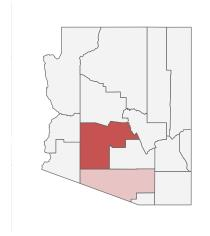
Percent of people vaccinated: 57.3%

Number of people who are fully vaccinated against

3,643,867 COVID-19:

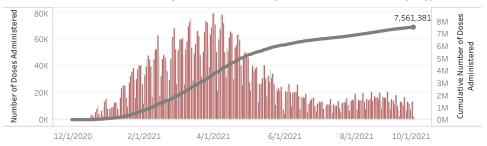
 ${\bf Click}$ below to filter data by the county of vaccine administration

*Filtering will show all people with at least one dose in the selected county or State POD.



*182,885 doses with missing county. Doses with missing county are included in the statewide counts.

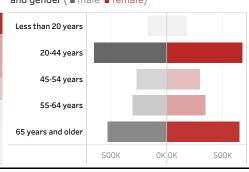
The number of doses administered by administration date (■ cumulative sum ■ doses by day)



People who have received at least one dose by race/ethnicity

White, non-Hispanic	1,886,866 (45.8%
Hispanic or Latino	709,471 (17.2%
Other Race	690,066 (16.8%
Unknown	441,984 (10.7%
Asian or Pacific Islander, non-Hispanic	152,924 (3.7%
American Indian or Alaska Native, non-Hispanic	123,470 (3.0%
Black or African American, non-Hispanic	114,379 (2.8%

People who have received at least one dose by age and gender (■ male ■ female)



Date updated: 9/19/2021