

Doses in Arizona People in Arizona

Total number of COVID-19 vaccine doses administered: 7,666,489

Total number of COVID-19 vaccine doses ordered: 5,410,140

Percent of COVID-19 vaccine doses utilized: 141.7%

Total number of **people** who have received at least 4,167,694

one dose of COVID-19 vaccine:

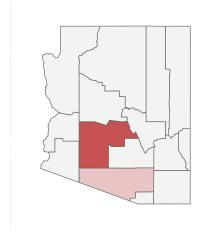
Percent of people vaccinated: 58.0%

Number of people who are fully vaccinated against

3,688,077 COVID-19:

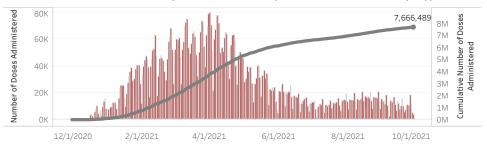
 $\operatorname{{\bf Click}}$ below to filter data by the county of vaccine administration

*Filtering will show all people with at least one dose in the selected county or State POD.



*193,387 doses with missing county. Doses with missing county are included in the statewide counts.

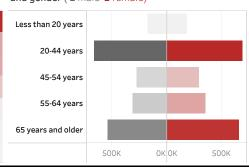
The number of doses administered by administration date (■ cumulative sum ■ doses by day)



People who have received at least one dose by race/ethnicity

White, non-Hispanic	1,908,465 (45.8%
Hispanic or Latino	720,891 (17.3%
Other Race	695,999 (16.7%
Unknown	446,353 (10.7%
Asian or Pacific Islander, non-Hispanic	154,102 (3.7%
American Indian or Alaska Native, non-Hispanic	125,495 (3.0%
Black or African American, non-Hispanic	116,389 (2.8%

People who have received at least one dose by age and gender (■ male ■ female)



Date updated: 9/28/2021