

COVID-19 Case Count\* Total Today Past 7 days COVID-19 Cases 2,488 45 252 Confirmed cases 2,486 43 250 Probable cases 2 2 2

\*https://wwwn.cdc.gov/nndss/conditions/coronavirus-disease-2019-covid-19/case-definition/2020/08/05/-CSTE/CDC COVID-19 case definition (August 5, 2020)

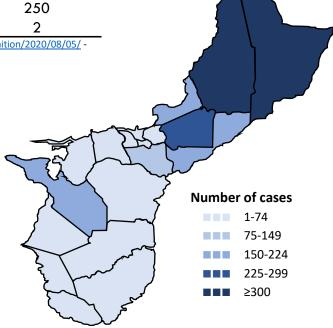
#### Summary

As of September 30, 2020, there have been 2,488 cases of COVID-19 reported on Guam. Forty-five (45) new cases of COVID-19 were reported to DPHSS on September 29: 43 confirmed cases and 2 probable cases. Two COVID-19 cases were reported deceased on September 30.

New confirmed cases reported today: On September 29, 24 cases tested positive at GPHL, 6 tested positive at DLS, 6 tested positive at AMC, 2 tested positive at DoD, 1 tested positive at GMHA, 1 tested positive at GRMC, 1 tested positive at Guam Medical Care and 1 tested positive at One Love Pediatrics. One additional confirmed case from DoD was reported today.

New probable cases reported today: On September 29, 2 cases tested positive by antigen testing at IHP.

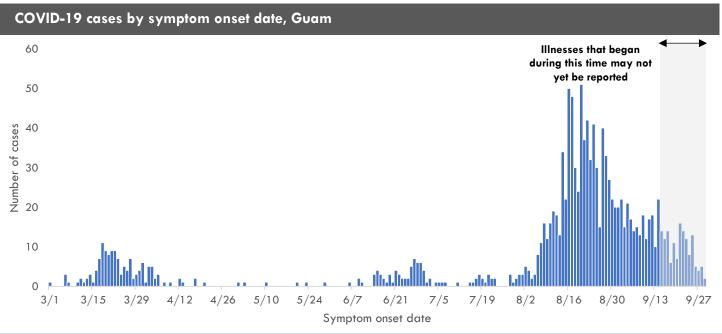
Twenty-four (24) cases were identified through contact tracing. Eleven (11) cases were reported released from isolation.



COVID-19 Cases
Primary Reported Residence

COVID-19 Testing on Guam**	Total	New tests reported today	Percent positive
COVID-19 Tests	50,292	387	4.9%
Molecular Tests	50,110	385	5.0%
Serology Tests	180	0	1.7%
Antigen Tests	2	2	100.0%

<sup>\*\*</sup>See COVID-19 Testing Breakdown for all testing definitions. New tests reported reflects the number of tests reported to DPHSS since the previous report and does not necessarily indicate the number of samples run in the same time frame. Complete test reporting is pending for antigen tests conducted on 9/29.

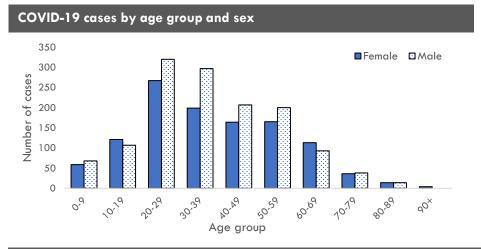


Source: Epidemiology and Laboratory Capacity Program and Office of Epidemiology and Research, Guam Department of Public Health and Social Services Compiled by Stephanie Kern-Allely, CSTE AEF, and Pilar Shimizu, Program Coordinator I - For more information: <a href="Stephanie.KernAllely@dphss.quam.gov">Stephanie.KernAllely@dphss.quam.gov</a>



Case Breakdown					
Status	Sex			Current isolation location	
COVID-19 deaths	49	Female	1,142	Hospital	25
Cases in active isolation†	617	Male	1,346	Home	522
Cases not in isolation§	1,822	Age Group		Isolation facility	52
Civilian	2,215	0-9	127	Military	18
Military service member	273	10-19	228	Epi-Link to COVID-19 case**	
Travel History <sup>11</sup>	145	20-29	587	Household contact	697
US	121	30-39	496	Healthcare contact	54
Dubai	2	40-49	371	Community contact	632
Japan	1	50-59	365	Workplace contact	181
Mexico	1	60-69	206	Residence	
Philippines	22	70-79	74	North	1,322
Singapore	1	80-89	28	Central	688
ldentified in quarantine	118	90+	6	South	354
Note: Data for recent cases are preliminary and are updated based on findings from case				Homeless	4

Note: Data for recent cases are preliminary and are updated based on findings from case investigations. Residence under investigation for 52 cases.



† Cases that test positive for COVID-19 through follow-up molecular testing return to active isolation.

68

Non-resident

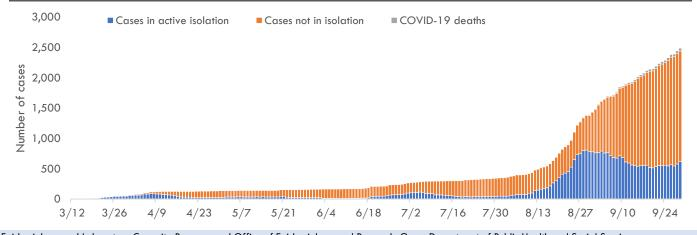
§ Cases not in isolation indicates the number of COVID-19 cases that are no longer in active isolation based on criteria outlined on page 4. Generally, the criteria assess time since COVID-19 symptom resolution and the date of their most recent positive diagnostic test to qualify for release from isolation.

¶ In the 14 days before symptom onset. Some cases traveled to more than one country.

\*\* Some cases have more than one link to other

COVID-19 cases.

#### Number of cases in active isolation, cases not in isolation, and COVID-19 deaths, Guam



Source: Epidemiology and Laboratory Capacity Program and Office of Epidemiology and Research, Guam Department of Public Health and Social Services Compiled by Stephanie Kern-Allely, CSTE AEF, and Pilar Shimizu, Program Coordinator I - For more information: <a href="mailto:Stephanie.KernAllely@dphss.guam.gov">Stephanie.KernAllely@dphss.guam.gov</a>

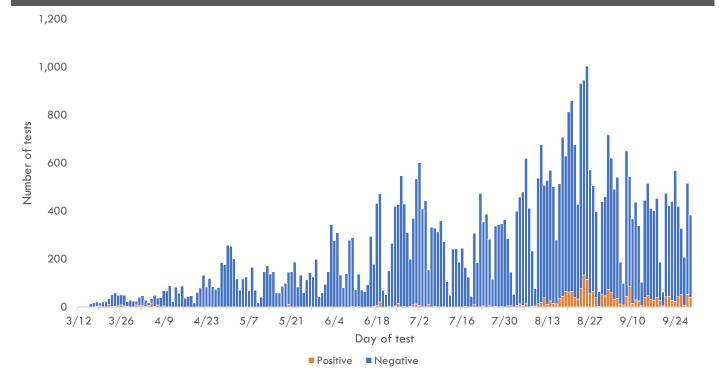


#### **COVID-19 TESTING BREAKDOWN**

MOLECULAR TESTS	TOTAL	TOTAL POSITIVES*	NEW TESTS	NEW POSITIVES
Guam Public Health Laboratory	26,412	1,186	156	24
Department of Defense	7,298	466	72	3
Diagnostic Laboratory Services	7,233	408	38	6
Guam Memorial Hospital Authority	5,075	199	25	1
Guam Regional Medical City	2,861	124	56	1
Private Clinics**	1,214	101	38	8
Guam National Guard Laboratory	1 <i>7</i>	0	0	0
SEROLOGY TESTS	TOTAL	TOTAL POSITIVES	<b>NEW TESTS</b>	NEW POSITIVES
Diagnostic Laboratory Services	178	3	0	0
Department of Defense	2	0	0	0
ANTIGEN TESTS	TOTAL	TOTAL POSITIVES	NEW TESTS	<b>NEW POSITIVES</b>
IHP Medical Group	2	2	2	2

Total tests is defined as the number of tests with conclusive results not including follow-up testing for known COVID-19 cases. New tests reported today is defined as the total tests reported to DPHSS since the last Situation Report. Percent positive is defined as number of people with a positive test result, out of all people with COVID-19 testing. Total positives is defined as the number of people with a positive test result.

### COVID-19 testing by day of test, Guam



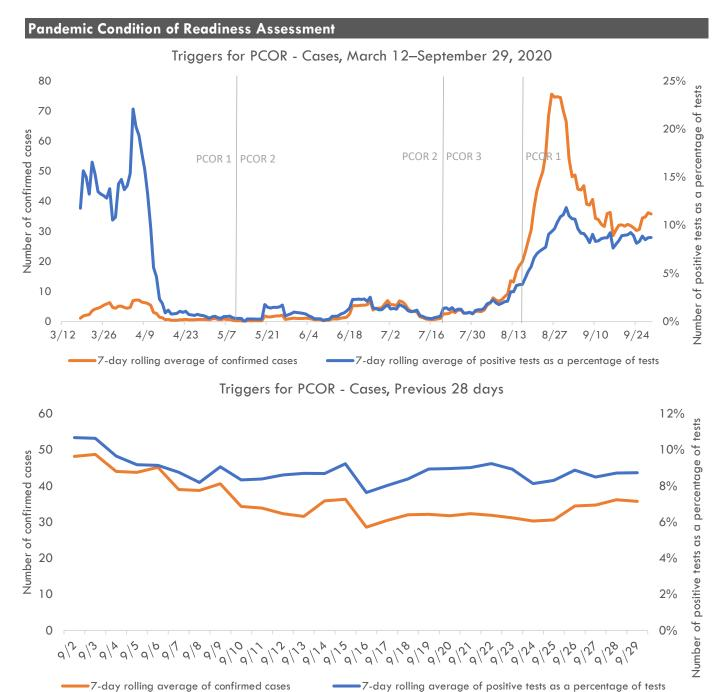
CONTACT INVESTIGATIONS	TOTAL	9/29/20
Contacts identified by DPHSS	8,448	27
Contacts tested by DPHSS	3,056	18
Cases identified through contact tracing	913	24

Note: Data for recent cases are preliminary and are updated based on findings from case investigations.

<sup>\*</sup>Two additional confirmed cases tested positive through molecular testing at an out-of-state laboratory.

<sup>\*\*</sup>Clinics included: American Medical Center, Guam Medical Care, Guam Radiology Consultants, and One Love Pediatrics.





#### † Criteria for release from isolation

For persons with mild to moderate illness who are not severely immunocompromised:

For persons having symptoms: At least 3 days have passed since recovery defined as resolution of fever without the use of fever-reducing medications and improvement in respiratory symptoms (e.g., cough, shortness of breath) and any other symptoms attributed to COVID-19 AND at least 10 days have passed since symptoms first appeared—or since recurrent symptoms appeared—AND at least 10 days have passed since the date of their first (or most recent) positive COVID-19 diagnostic test.

For persons without symptoms: At least 10 days have passed since the date of their first (or most recent) positive COVID-19 diagnostic test assuming they have not subsequently developed symptoms since their positive test.

For persons with severe to critical illness or who are severely immunocompromised:

For persons having symptoms: At least 10 days have passed since symptoms first appeared, up to 20 days.

For persons without symptoms: At least 10 days have passed since the date of their first positive COVID-19 diagnostic test, up to 20 days.

Source: Epidemiology and Laboratory Capacity Program and Office of Epidemiology and Research, Guam Department of Public Health and Social Services Compiled by Stephanie Kern-Allely, CSTE AEF, and Pilar Shimizu, Program Coordinator I - For more information: <a href="mailto:Stephanie.KernAllely@dphss.guam.gov">Stephanie.KernAllely@dphss.guam.gov</a>