

## Guam COVID-19 Situation Report - 186 March 12–November 12, 2020

| COVID-19 Case Count* | Total | Today | Past 7 days |
|----------------------|-------|-------|-------------|
| COVID-19 Cases       | 5,850 | 196   | 845         |
| Confirmed cases      | 5,740 | 188   | 808         |
| Probable cases       | 110   | 8     | 37          |

\*<u>https://wwwn.cdc.gov/nndss/conditions/coronavirus-disease-2019-covid-19/case-definition/2020/08/05/</u> CSTE/CDC COVID-19 case definition (August 5, 2020)

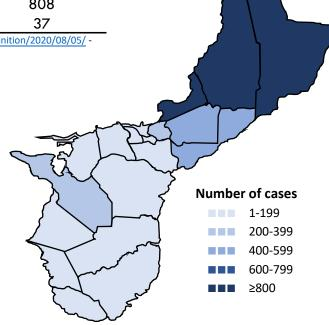
### Summary

As of November 12, 2020, there have been 5,850 cases of COVID-19 reported on Guam. One hundred and ninety-six (196) new cases of COVID-19 were reported to DPHSS from November 10-11: 188 confirmed cases and 8 probable cases. One hundred and forty (140) cases were reported on November 10 and 56 cases were reported on November 11.

New confirmed cases reported today: 134 cases tested positive at GPHL, 13 tested positive at DLS, nine tested positive at AMC, eight tested positive at Guam Medical Care, seven tested positive at GRMC, six tested positive at DoD, six tested positive at Guam Radiology Consultants, and five tested positive at GMHA.

New probable cases reported today: eight cases tested positive by antigen testing: six at IHP and two at ExpressCare.

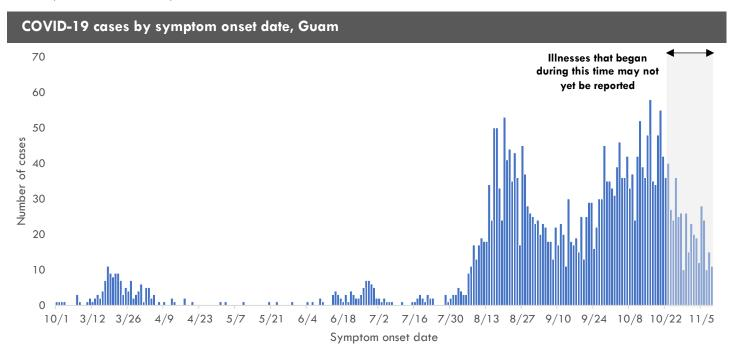
Fifty-eight (58) cases were identified through contact tracing. Five cases reported recent travel from the US and were identified in quarantine. One hundred and ninety-eight (198) cases were reported released from isolation.



COVID-19 Cases Primary Reported Residence

| COVID-19 Testing on Guam** | Total  | New tests reported today | Percent positive |
|----------------------------|--------|--------------------------|------------------|
| COVID-19 Tests             | 75,659 | 1,592                    | 7.7%             |
| Molecular Tests            | 74,583 | 1,544                    | 7.7%             |
| Antigen Tests              | 864    | 46                       | 12.4%            |
| Serology Tests             | 212    | 2                        | 3.8%             |

\*\*See COVID-19 Testing Breakdown for all testing definitions. New tests reported reflects the number of tests reported to DPHSS since the previous report and does not necessarily indicate the number of samples run in the same time frame.



Source: Epidemiology and Laboratory Capacity Program and Office of Epidemiology and Research, Guam Department of Public Health and Social Services Compiled by the Guam DPHSS COVID-19 Response Surveillance Team

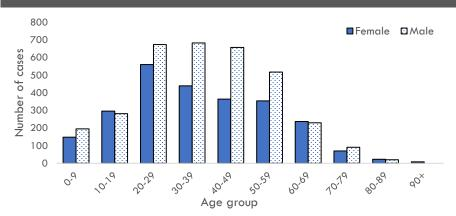


# Guam COVID-19 Situation Report - 186 March 12-November 12, 2020

| Case Breakdown               |       |           |       |                        |      |
|------------------------------|-------|-----------|-------|------------------------|------|
| Status                       |       | Sex       |       | Current isolation loca | tion |
| COVID-19 deaths              | 91    | Female    | 2,500 | Hospital               | 8    |
| Cases in active isolation†   | 1,894 | Male      | 3,350 | Home                   | 1,5  |
| Cases not in isolation§      | 3,865 | Age Group |       | Isolation facility     | 17   |
| Civilian                     | 5,538 | 0-9       | 343   | Military               | 3    |
| Military service member      | 312   | 10-19     | 577   | Epi-Link to COVID-19   | case |
| Travel History <sup>11</sup> | 229   | 20-29     | 1,234 | Household contact      | 1,4  |
| US                           | 197   | 30-39     | 1,121 | Community contact      | 83   |
| Dubai                        | 2     | 40-49     | 1,022 | Workplace contact      | 79   |
| Japan                        | 1     | 50-59     | 872   | Healthcare contact     | 6    |
| Mexico                       | 1     | 60-69     | 467   | Residence              |      |
| Philippines                  | 30    | 70-79     | 161   | North                  | 3,3  |
| Singapore                    | 1     | 80-89     | 43    | Central                | 1,5  |
| Identified in quarantine     | 200   | 90+       | 10    | South                  | 67   |
|                              |       |           |       |                        |      |

Note: Data for recent cases are preliminary and are updated based on findings from case investigations. Residence under investigation for 252 cases.

### COVID-19 cases by age group and sex



### 1,599 179 33 case\*\* 1,488 834 790 68 3,315 1,502 676 Homeless 4 Non-resident 101

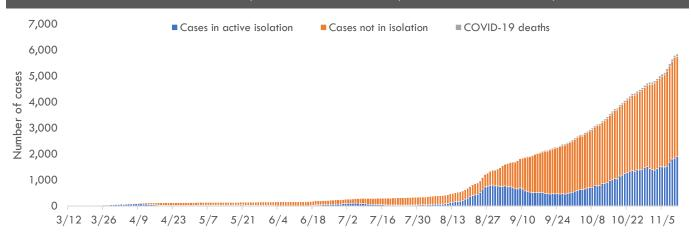
83

† Cases that test positive for COVID-19 through follow-up molecular testing return to active isolation.

§ Cases not in isolation indicates the number of COVID-19 cases that are no longer in active isolation based on criteria outlined on page 4. Generally, the criteria assess time since COVID-19 symptom resolution and the date of their most recent positive diagnostic test to qualify for release from isolation.

¶ In the 14 days before symptom onset. Some cases traveled to more than one country. \*\* Some cases have more than one link to other COVID-19 cases.

#### Number of cases in active isolation, cases not in isolation, and COVID-19 deaths, Guam





# Guam COVID-19 Situation Report - 186 March 12–November 12, 2020

| COVID-19 TESTING BREAKDOWN       |        |                  |           |               |
|----------------------------------|--------|------------------|-----------|---------------|
| MOLECULAR TESTS                  | TOTAL  | TOTAL POSITIVES* | NEW TESTS | NEW POSITIVES |
| Guam Public Health Laboratory    | 39,701 | 3,204            | 1,006     | 134           |
| Diagnostic Laboratory Services   | 10,399 | 890              | 127       | 13            |
| Department of Defense            | 9,226  | 577              | 135       | 6             |
| Guam Memorial Hospital Authority | 6,495  | 364              | 46        | 5             |
| Guam Regional Medical City       | 4,906  | 281              | 105       | 7             |
| Private Clinics**                | 3,839  | 422              | 125       | 23            |
| Guam National Guard Laboratory   | 17     | 0                | 0         | 0             |
| ANTIGEN TESTS                    | TOTAL  | TOTAL POSITIVES  | NEW TESTS | NEW POSITIVES |
| Private Clinics***               | 864    | 110              | 46        | 8             |
| SEROLOGY TESTS                   | TOTAL  | TOTAL POSITIVES  | NEW TESTS | NEW POSITIVES |
| Diagnostic Laboratory Services   | 204    | 8                | 2         | 1             |
| Department of Defense            | 8      | 0                | 0         | 0             |

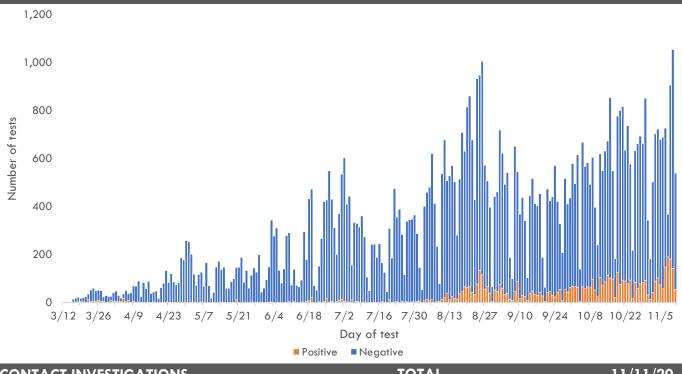
Total tests is defined as the number of tests with conclusive results not including follow-up testing for known COVID-19 cases. New tests reported today is defined as the total tests reported to DPHSS since the last Situation Report. Percent positive is defined as number of people with a positive test result, out of all people with COVID-19 testing. Total positives is defined as the number of people with a positive test result.

\*Two additional confirmed cases tested positive through molecular testing at an out-of-state laboratory.

\*\*Clinics included: American Medical Center, Guam Medical Care, Guam Radiology Consultants, and One Love Pediatrics.

\*\*\*Clinics included: Central Medical Clinic, ExpressCare, IHP Medical Group and Guam Medical Care.

### COVID-19 testing by day of test, Guam



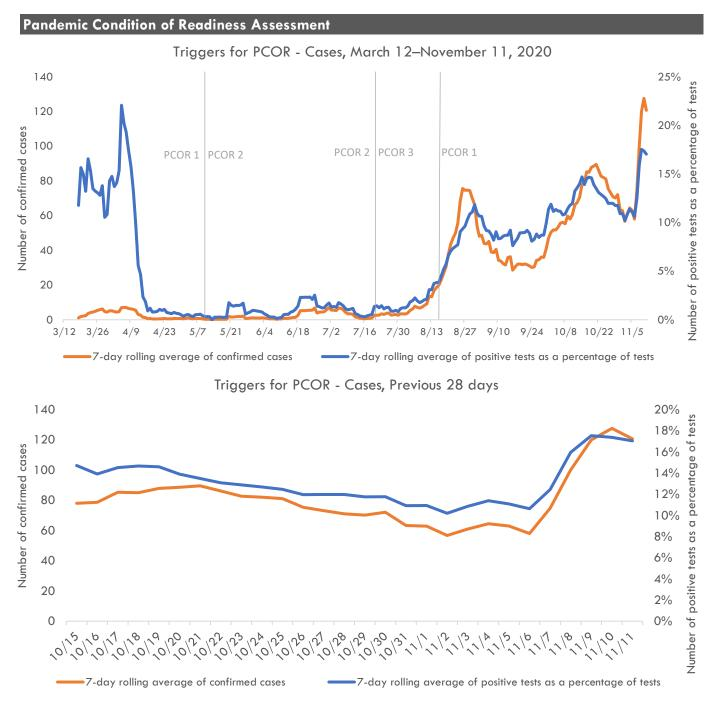
| CONTACT INVESTIGATIONS                   | TOTAL  | 11/11/20 |
|--|--------|----------|
| Contacts identified by DPHSS             | 11,124 | 130      |
| Contacts notified by DPHSS               | 5,239  | 0        |
| Contacts tested by DPHSS                 | 3,876  | 0        |
| Cases identified through contact tracing | 1,915  | 58       |

Note: Data for recent cases are preliminary and are updated based on findings from case investigations.

Source: Epidemiology and Laboratory Capacity Program and Office of Epidemiology and Research, Guam Department of Public Health and Social Services Compiled by the Guam DPHSS COVID-19 Response Surveillance Team



## Guam COVID-19 Situation Report - 186 March 12–November 12, 2020



#### **†** Criteria for release from isolation

For persons with mild to moderate illness who are not severely immunocompromised:

For persons having symptoms: At least 3 days have passed since recovery defined as resolution of fever without the use of fever-reducing medications and improvement in respiratory symptoms (e.g., cough, shortness of breath) and any other symptoms attributed to COVID-19 AND at least 10 days have passed since symptoms first appeared—or since recurrent symptoms appeared—AND at least 10 days have passed since the date of their first (or most recent) positive COVID-19 diagnostic test.

For persons without symptoms: At least 10 days have passed since the date of their first (or most recent) positive COVID-19 diagnostic test assuming they have not subsequently developed symptoms since their positive test.

For persons with severe to critical illness or who are severely immunocompromised:

For persons having symptoms: At least 10 days have passed since symptoms first appeared, up to 20 days.

For persons without symptoms: At least 10 days have passed since the date of their first positive COVID-19 diagnostic test, up to 20 days.

Source: Epidemiology and Laboratory Capacity Program and Office of Epidemiology and Research, Guam Department of Public Health and Social Services Compiled by the Guam DPHSS COVID-19 Response Surveillance Team