

Guam COVID-19 Situation Report - 194 March 12-January 8, 2021

COVID-19 Case Count*	Total	Past 8 days	% Increase
COVID-19 Cases	7,399	82	1.1%
Confirmed cases	<i>7</i> ,213	73	1.0%
Probable cases	186	9	5.1%
*https://wwwn.cdc.gov/nndss/conditions/coronavirus-disease-2019-covid-19/case-definition/2020/08/05/			

COVID-19 Cases
Primary Reported Residence

*https://wwwn.cdc.gov/nndss/conditions/coronavirus-disease-2019-covid-19/case-definition/2020/08/05/-CSTE/CDC COVID-19 case definition (August 5, 2020)

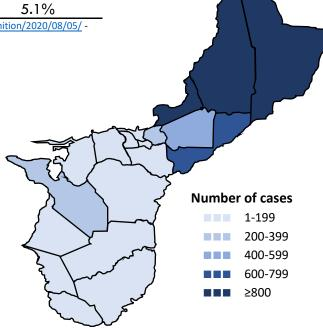
Summary

As of January 8, 2021, there have been 7,399 cases of COVID-19 reported on Guam. Eighty-two (82) new cases of COVID-19 were reported to DPHSS from December 31 – January 7: 73 confirmed cases and nine probable cases. One probable case received confirmatory testing. Two COVID-19 cases were reported deceased since the last situation report, 124 deaths total.

Confirmed cases - past 8 days: 73 cases tested positive by molecular testing - 46 at GPHL, 11 at GRMC, seven at DLS, three at DoD, three at Guam Radiology Consultants, two at American Medical Center, and one at GMHA.

Probable cases - past 8 days: nine cases tested positive by antigen testing - five at ExpressCare, three at GPHL, and one at Evergreen Health Center.

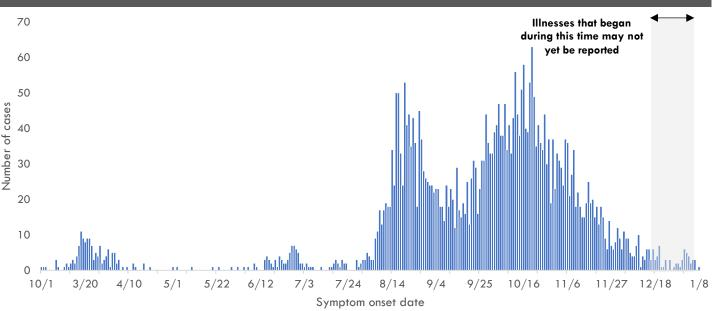
Thirty-two (32) cases were identified through contact tracing. 14 cases reported recent travel—13 from the US and one from the Philippines—and were identified in quarantine. Ninety-nine (99) cases were reported released from isolation.



COVID-19 Testing on Guam**	Total	Tests reported past 7 days	% pos. past 7 days***
COVID-19 Tests	104,800	2,500	2.8%
Molecular Tests	98,320	2,044	4.1%
Antigen Tests	6,149	450	1.8%
Serology Tests	331	6	66.7%

^{**}See COVID-19 Testing Breakdown for all testing definitions. New tests reported reflects the number of tests reported to DPHSS since the previous report and does not necessarily indicate the number of specimens run in the same time frame. ***7-day rolling average of positive tests as a percentage of tests



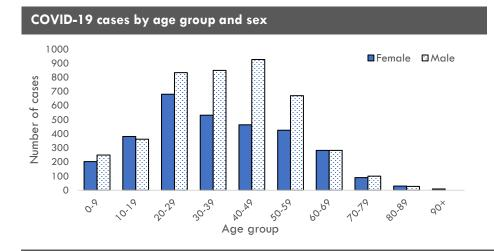




Guam COVID-19 Situation Report - 194 March 12-January 8, 2021

Case Breakdown					
Status		Sex		Current isolation loca	tion
COVID-19 deaths	124	Female	3,097	Hospital	10
Cases in active isolation†	129	Male	4,302	Home	101
Cases not in isolation§	7,146	Age Group		Isolation facility	14
Civilian	7,067	0-9	453	Military	4
Military service member	332	10-19	743	Epi-Link to COVID-19	case**
Travel History ¹¹	317	20-29	1,513	Household contact	1,909
US	275	30-39	1,381	Workplace contact	1,161
Dubai	2	40-49	1,390	Community contact	1,014
Japan	3	50-59	1,095	Healthcare contact	85
Mexico	1	60-69	566	Residence	
Philippines	35	70-79	190	North	4,214
Singapore	1	80-89	57	Central	1,949
Identified in quarantine	289	90+	11	South	836
Note: Data for recent cases are prelimina	ry and are updo	nted based on findings fi	rom case	Homeless	4

Note: Data for recent cases are preliminary and are updated based on findings from case investigations. Residence unknown for 273 cases.



† Cases that test positive for COVID-19 through follow-up molecular testing return to active isolation.

Non-resident

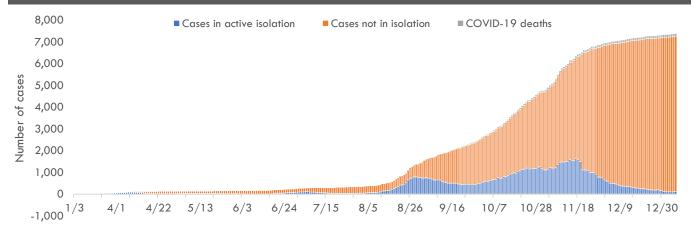
99

§ Cases not in isolation indicates the number of COVID-19 cases that are no longer in active isolation based on criteria outlined on page 4. Generally, the criteria assess time since COVID-19 symptom resolution and the date of their most recent positive diagnostic test to qualify for release from isolation.

¶ In the 14 days before symptom onset. Some cases traveled to more than one country.

** Some cases have more than one link to other COVID-19 cases.

Number of cases in active isolation, cases not in isolation, and COVID-19 deaths, Guam





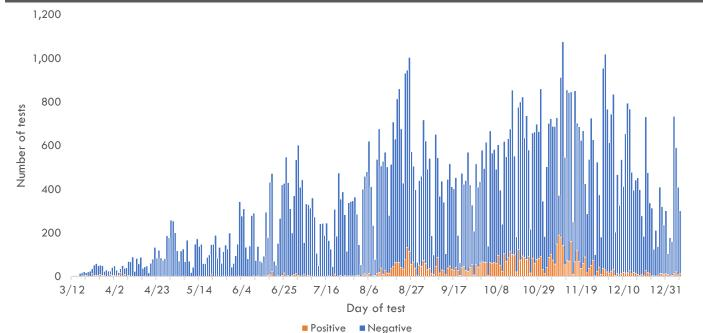
Guam COVID-19 Situation Report - 194 March 12-January 8, 2021

COVID-19 TESTING BREAKDOWN

MOLECULAR TESTS	TOTAL	TOTAL POSITIVES*	NEW TESTS	NEW POSITIVES
Guam Public Health Laboratory	51,062	4,128	<i>7</i> 78	46
Diagnostic Laboratory Services	12,807	993	129	7
Department of Defense	12,310	619	476	3
Guam Memorial Hospital Authority	8,556	448	250	1
Guam Regional Medical City	<i>7</i> ,181	371	252	11
Private Clinics**	6,387	581	159	5
Guam National Guard Laboratory	1 <i>7</i>	0	0	0
ANTIGEN TESTS	TOTAL	TOTAL POSITIVES	NEW TESTS	NEW POSITIVES
Private Clinics***	2,089	161	70	6
Guam Public Health Laboratory	4,060	92	380	3
SEROLOGY TESTS	TOTAL	TOTAL POSITIVES	NEW TESTS	NEW POSITIVES
Diagnostic Laboratory Services	308	17	4	1
Department of Defense	23	2	2	1

Total tests is defined as the number of specimens with conclusive results. New tests reported today is defined as the total tests reported to DPHSS since the last Situation Report. Percent positive is defined as number of positive specimens, out of all specimens tested. Total positives is defined as the number of positive specimens.

COVID-19 testing by day of test, Guam



CONTACT INVESTIGATIONS	TOTAL	PAST 7 DAYS
Contacts identified by DPHSS	12,400	94
Contacts notified by DPHSS	6,384	62
Contacts tested by DPHSS	4,282	53
Cases identified through contact tracing	2,846	32

Note: Data for recent cases are preliminary and are updated based on findings from case investigations.

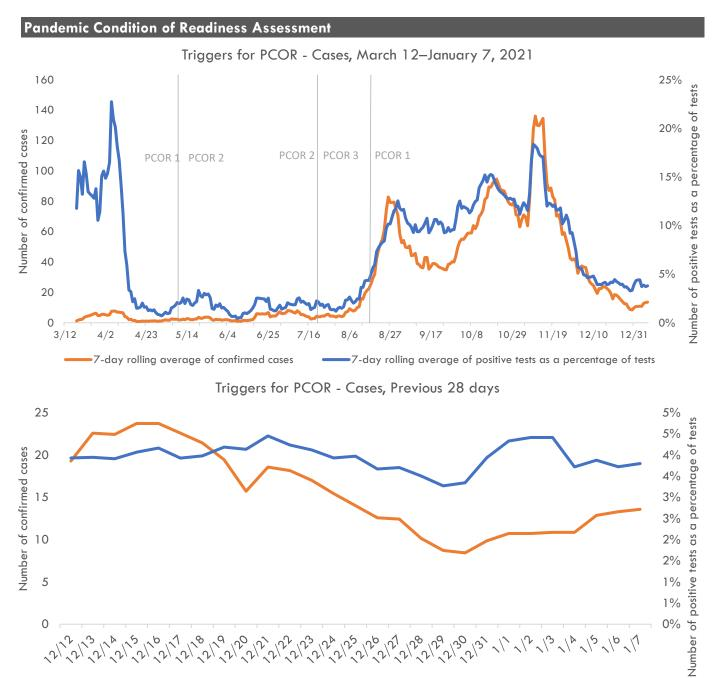
^{*}Five additional confirmed cases tested positive through molecular testing at an out-of-state laboratory.

^{**}Clinics included: American Medical Center, Guam Medical Care, Guam Radiology Consultants, Dr. Sheih's Clinic, and One Love Pediatrics.

^{***}Clinics included: American Medical Center, Central Medical Clinic, ExpressCare, IHP Medical Group, Evergreen Health Center, Cancer Center of Guam, and Guam Medical Care.



Guam COVID-19 Situation Report - 194 March 12—January 8, 2021



† Criteria for release from isolation

For persons with mild to moderate illness who are not severely immunocompromised:

7-day rolling average of confirmed cases

For persons having symptoms: At least 3 days have passed since recovery defined as resolution of fever without the use of fever-reducing medications and improvement in respiratory symptoms (e.g., cough, shortness of breath) and any other symptoms attributed to COVID-19 AND at least 10 days have passed since symptoms first appeared—or since recurrent symptoms appeared—AND at least 10 days have passed since the date of their first (or most recent) positive COVID-19 diagnostic test.

7-day rolling average of positive tests as a percentage of tests

For persons without symptoms: At least 10 days have passed since the date of their first (or most recent) positive COVID-19 diagnostic test assuming they have not subsequently developed symptoms since their positive test.

For persons with severe to critical illness or who are severely immunocompromised:

For persons having symptoms: At least 10 days have passed since symptoms first appeared, up to 20 days.

For persons without symptoms: At least 10 days have passed since the date of their first positive COVID-19 diagnostic test, up to 20 days.