

# **Guam COVID-19 Situation Report - 196** March 12, 2020 - January 22, 2021

| COVID-19 Case Count*   | Total         | Past 7 days | % Increase |
|--|---------------|-------------|------------|
| COVID-19 Cases   | 7,547         | 73          | 1.0%       |
| Confirmed cases  | <i>7,</i> 340 | 64          | 0.9%       |
| Probable cases   | 207           | 9           | 4.5%       |
| *https://wwwn.cdc.gov/nndss/conditions/coronavirus-disease-2019-covid-19/case-definition/2020/08/05/ |               |             |            |

-CSTE/CDC COVID-19 case definition (August 5, 2020)

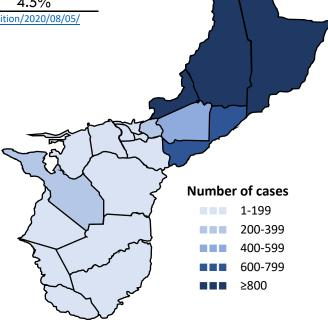
#### Summary

As of January 22, 2021, there have been 7,547 cases of COVID-19 reported on Guam. Seventy-three (73) new cases of COVID-19 were reported to DPHSS from January 15 - January 21: 64 confirmed cases and nine probable cases. Three COVID-19 cases were reported deceased since the last situation report, 128 deaths total.

Confirmed cases - past 7 days: 63 cases tested positive by molecular testing -25 at GPHL, 23 at DoD, four at DLS, four at GMHA, three at American Medical Center, three at GRMC, and two at US Marshals Service.

Probable cases - past 7 days: 9 cases tested positive by antigen testing six at ExpressCare, and three at GPHL.

Twenty-five (25) cases were identified through contact tracing. 30 cases reported recent travel—28 from the US and two from the Philippines—and were identified in quarantine. Seventy-three (73) cases were reported released from isolation.

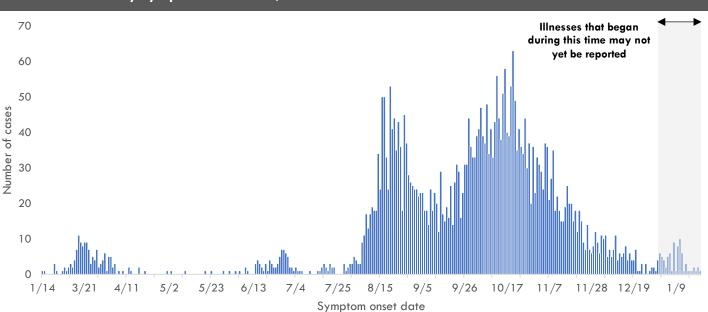


**COVID-19 Cases Primary Reported Residence** 

| COVID-19 Testing on Guam** | Total   | Tests reported past 7 days | % pos. past 7 days*** |
|----------------------------|---------|----------------------------|-----------------------|
| COVID-19 Tests             | 111,416 | 3,525                      | 1.9%                  |
| Molecular Tests            | 103,067 | 2,798                      | 2.2%                  |
| Antigen Tests              | 8,012   | 727                        | 0.6%                  |
| Serology Tests             | 337     | 0                          | 0.0%                  |

<sup>\*\*</sup>See COVID-19 Testing Breakdown for all testing definitions. New tests reported reflects the number of tests reported to DPHSS since the previous report and does not necessarily indicate the number of specimens run in the same time frame. \*\*\*7-day rolling average of positive tests as a percentage of tests

### COVID-19 cases by symptom onset date, Guam

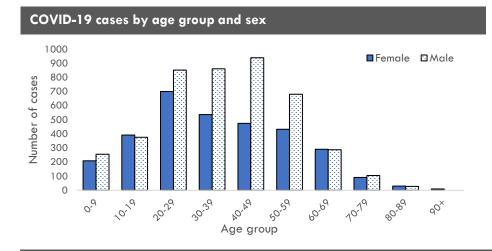




### Guam COVID-19 Situation Report - 196 March 12, 2020 – January 15, 2021

| Case Breakdown  |               |           |                            |                             |        |
|---|---------------|-----------|----------------------------|-----------------------------|--------|
| Status  | Sex           |           | Current isolation location |                             |        |
| COVID-19 deaths   | 128           | Female    | 3,163                      | Hospital                    | 10     |
| Cases in active isolation†  | 126           | Male      | 4,384                      | Home                        | 60     |
| Cases not in isolation§   | 7,293         | Age Group |                            | Isolation facility          | 26     |
| Civilian  | <i>7</i> ,195 | 0-9       | 464                        | Military                    | 30     |
| Military service member   | 352           | 10-19     | 767                        | <b>Epi-Link to COVID-19</b> | case** |
| Travel History <sup>11</sup>  | 367           | 20-29     | 1,552                      | Household contact           | 1,961  |
| US  | 322           | 30-39     | 1,398                      | Workplace contact           | 1,204  |
| Dubai   | 2             | 40-49     | 1,413                      | Community contact           | 1,033  |
| Japan   | 3             | 50-59     | 1,113                      | Healthcare contact          | 86     |
| Mexico  | 1             | 60-69     | 577                        | Residence                   |        |
| Philippines   | 38            | 70-79     | 195                        | North                       | 4,257  |
| Singapore   | 1             | 80-89     | 57                         | Central                     | 2,004  |
| Identified in quarantine  | 339           | 90+       | 11                         | South                       | 877    |
| Note: Data for recent cases are preliminary and are updated based on findings from case |               |           | Homeless                   | 4                           |        |

Note: Data for recent cases are preliminary and are updated based on findings from case investigations. Residence unknown for 273 cases.



† Cases that test positive for COVID-19 through follow-up molecular testing return to active isolation.

100

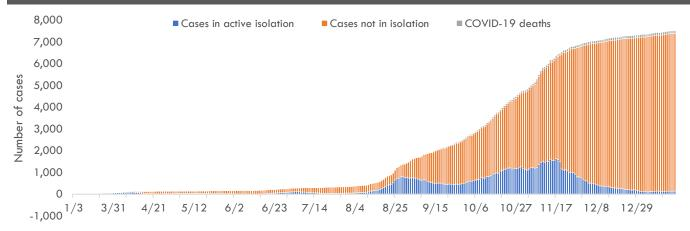
Non-resident

§ Cases not in isolation indicates the number of COVID-19 cases that are no longer in active isolation based on criteria outlined on page 4. Generally, the criteria assess time since COVID-19 symptom resolution and the date of their most recent positive diagnostic test to qualify for release from isolation.

¶ In the 14 days before symptom onset. Some cases traveled to more than one country.

\*\* Some cases have more than one link to other COVID-19 cases.

### Number of cases in active isolation, cases not in isolation, and COVID-19 deaths, Guam





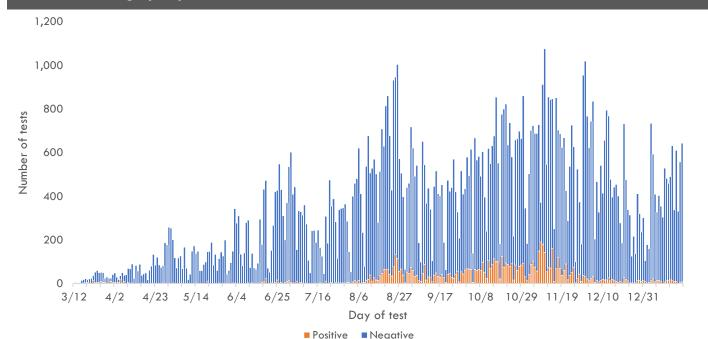
# Guam COVID-19 Situation Report - 196 March 12, 2020 – January 22, 2021

#### **COVID-19 TESTING BREAKDOWN**

| MOLECULAR TESTS                  | TOTAL          | TOTAL POSITIVES* | NEW TESTS        | NEW POSITIVES |
|----------------------------------|----------------|------------------|------------------|---------------|
| Guam Public Health Laboratory    | 52,319         | 4,183            | <i>7</i> 31      | 25            |
| Diagnostic Laboratory Services   | 13,296         | 1,011            | 265              | 4             |
| Department of Defense            | 13,644         | 647              | 927              | 23            |
| Guam Memorial Hospital Authority | 9,123          | 455              | 269              | 4             |
| Guam Regional Medical City       | 7,697          | 375              | 295              | 3             |
| Private Clinics**                | 6 <b>,</b> 971 | 589              | 311              | 5             |
| Guam National Guard Laboratory   | 1 <i>7</i>     | 0                | 0                | 0             |
| ANTIGEN TESTS                    | TOTAL          | TOTAL POSITIVES  | <b>NEW TESTS</b> | NEW POSITIVES |
| Private Clinics***               | 2,352          | 172              | 142              | 6             |
| Guam Public Health Laboratory    | 5,660          | 98               | 585              | 3             |
| SEROLOGY TESTS                   | TOTAL          | TOTAL POSITIVES  | <b>NEW TESTS</b> | NEW POSITIVES |
| Diagnostic Laboratory Services   | 314            | 20               | 0                | 0             |
| Department of Defense            | 23             | 2                | 0                | 0             |

Total tests is defined as the number of specimens with conclusive results. New tests reported today is defined as the total tests reported to DPHSS since the last Situation Report. Percent positive is defined as number of positive specimens, out of all specimens tested. Total positives is defined as the number of positive specimens.

#### COVID-19 testing by day of test, Guam



| CONTACT INVESTIGATIONS                   | TOTAL  | PAST 7 DAYS |  |  |
|--|--------|-------------|--|--|
| Contacts identified by DPHSS             | 12,698 | 190         |  |  |
| Contacts notified by DPHSS               | 6,559  | 132         |  |  |
| Contacts tested by DPHSS                 | 4,366  | 41          |  |  |
| Cases identified through contact tracing | 2,897  | 25          |  |  |

Note: Data for recent cases are preliminary and are updated based on findings from case investigations.

<sup>\*</sup>Five additional confirmed cases tested positive through molecular testing at an out-of-state laboratory.

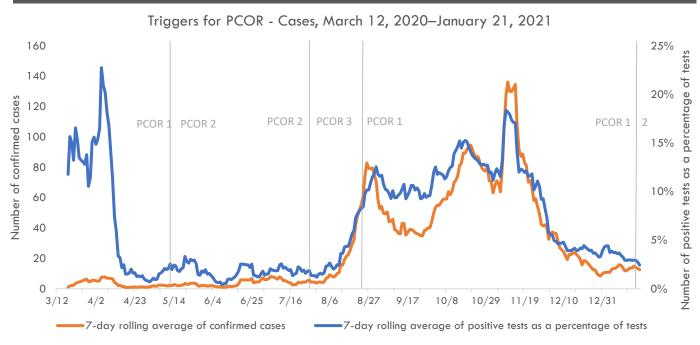
<sup>\*\*</sup>Clinics included: American Medical Center, Guam Medical Care, Guam Radiology Consultants, Dr. Sheih's Clinic, US Marshals Service, and One Love Pediatrics.

<sup>\*\*\*</sup>Clinics included: American Medical Center, Central Medical Clinic, ExpressCare, IHP Medical Group, Evergreen Health Center, Cancer Center of Guam, Department of Corrections, Tumon Medical Office, Health Services of the Pacific, and Guam Medical Care.

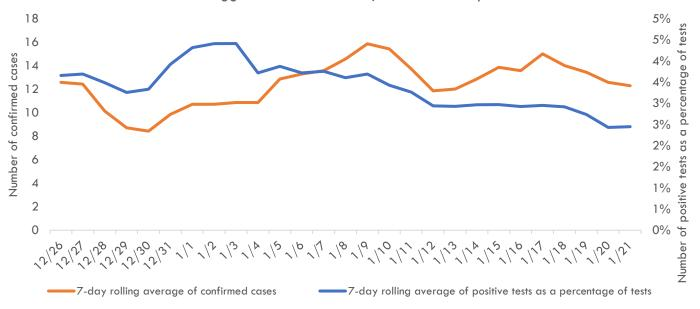


# Guam COVID-19 Situation Report - 196 March 12, 2020 – January 22, 2021





Triggers for PCOR - Cases, Previous 28 days



#### † Criteria for release from isolation

For persons with mild to moderate illness who are not severely immunocompromised:

For persons having symptoms: At least 3 days have passed since recovery defined as resolution of fever without the use of fever-reducing medications and improvement in respiratory symptoms (e.g., cough, shortness of breath) and any other symptoms attributed to COVID-19 AND at least 10 days have passed since symptoms first appeared—or since recurrent symptoms appeared—AND at least 10 days have passed since the date of their first (or most recent) positive COVID-19 diagnostic test.

For persons without symptoms: At least 10 days have passed since the date of their first (or most recent) positive COVID-19 diagnostic test assuming they have not subsequently developed symptoms since their positive test.

For persons with severe to critical illness or who are severely immunocompromised:

For persons having symptoms: At least 10 days have passed since symptoms first appeared, up to 20 days.

For persons without symptoms: At least 10 days have passed since the date of their first positive COVID-19 diagnostic test, up to 20 days.