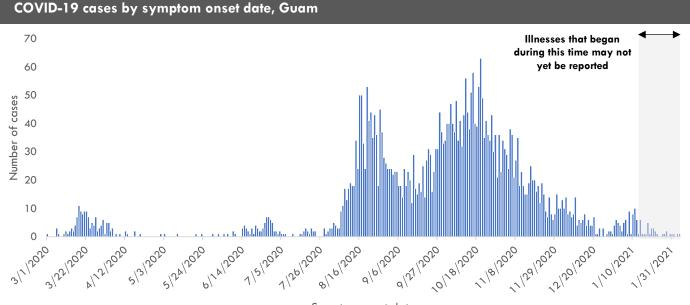


Guam COVID-19 Situation Report - 198 March 12, 2020 – February 5, 2021

COVID-19 Case Count*	Total	Past 7 days	% Increase	COVID-19 Cases
COVID-19 Cases	7,636	57	0.8%	Primary Reported Residence
Confirmed cases	7,429	57	0.8%	
Probable cases	207	0	0.0%	
https://wwwn.cdc.gov/nndss/conditions/cor STE/CDC COVID-19 case definition (August 5, Summary		<u>e-2019-covid-19/case-c</u>	<u>etinition/2020/08/05/</u> -	
As of February 5, 2021, there ha COVID-19 reported on Guam. Fifty-s COVID-19 were reported to DPHSS f all 57 confirmed cases. No COVID- leceased since the last situation repo Confirmed cases - past 7 days: 5 nolecular testing - 24 at GPHL, 15 at GRMC, three at Guam Radiology Con- merican Medical Center, and one at	even (57) ner rom January -19 case was rt, 129 death 7 cases tester DoD, six at nsultants, two an off-island	w cases of 29 – February reported hs total. d positive by GMHA, five at at DLS, one at d clinic. act tracing. 33	J.	Number of cases 1-199 200-399
Eleven (11) cases were identified cases reported recent travel—27 from and 1 from Japan —and were identi (61) cases were reported released fr	fied in quara		and the	400-599 600-799 ≥800
ases reported recent travel—27 from and 1 from Japan —and were identi 61) cases were reported released fr	fied in quara om isolation.		Tests reported po	600-799 ≥800
ases reported recent travel—27 from and 1 from Japan —and were identi 61) cases were reported released fr COVID-19 Testing on Guam**	fied in quara om isolation.	ntine. Sixty-one	Tests reported po 3,220	600-799 ≥800
ases reported recent travel—27 from and 1 from Japan —and were identi 61) cases were reported released fr COVID-19 Testing on Guam**	fied in quara om isolation. *	ntine. Sixty-one		ast 7 days % pos. past 7 days**
ases reported recent travel—27 from and 1 from Japan —and were identi 61) cases were reported released fr COVID-19 Testing on Guam**	fied in quara om isolation. * 11 11	ntine. Sixty-one Total 17,716	3,220	ast 7 days % pos. past 7 days*** 1.7%



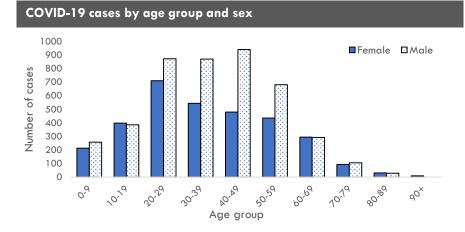
Symptom onset date



Guam COVID-19 Situation Report - 198 March 12, 2020 – February 5, 2021

Case Breakdown						
Status		Sex		Current isolation location		
COVID-19 deaths	129	Female	3,204	Hospital	6	
Cases in active isolation†	91	Male	4,432	Home	3	
Cases not in isolation§	7,416	Age Group		Isolation facility	2	
Civilian	7,259	0-9	470	Military	3	
Military service member	377	10-19	782	Epi-Link to COVID-19	case	
Travel History ¹¹	413	20-29	1,582	Household contact	2,0	
US	362	30-39	1,414	Workplace contact	1,2	
Dubai	2	40-49	1,419	Community contact	1,0	
Japan	4	50-59	1,116	Healthcare contact	8	
Mexico	1	60-69	586	Residence		
Philippines	43	70-79	198	North	4,2	
Singapore	1	80-89	58	Central	2,0	
Identified in quarantine	385	90+	11	South	9	

Note: Data for recent cases are preliminary and are updated based on findings from case investigations. Residence unknown for 273 cases.



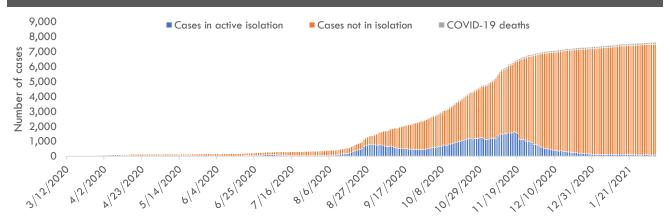
6 35 20 30 9 case** 2,003 1,240 1,046 86 4,283 2,024 915 Homeless 4 100 Non-resident

† Cases that test positive for COVID-19 through follow-up molecular testing return to active isolation.

§ Cases not in isolation indicates the number of COVID-19 cases that are no longer in active isolation based on criteria outlined on page 4. Generally, the criteria assess time since COVID-19 symptom resolution and the date of their most recent positive diagnostic test to qualify for release from isolation.

 \P In the 14 days before symptom onset. Some cases traveled to more than one country. ** Some cases have more than one link to other COVID-19 cases.

Number of cases in active isolation, cases not in isolation, and COVID-19 deaths, Guam





Guam COVID-19 Situation Report - 197 March 12, 2020 – February 5, 2021

$COVID_1$	9 TESTING	RDEAKDO	WAN
	7 I E3 I II VO	DREARDC	

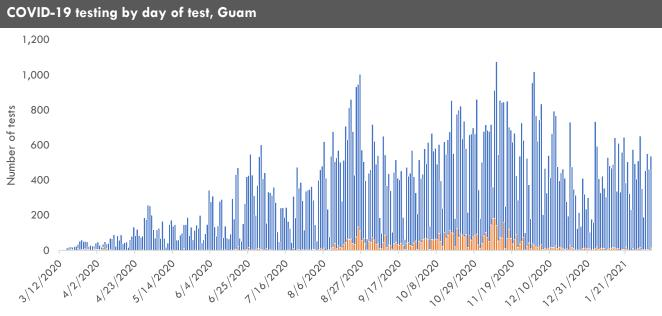
MOLECULAR TESTS	TOTAL	TOTAL POSITIVES*	NEW TESTS	NEW POSITIVES
Guam Public Health Laboratory	54,524	4,217	1,044	24
Department of Defense	15,446	675	950	15
Diagnostic Laboratory Services	13,685	1,013	191	2
Guam Memorial Hospital Authority	9,677	465	272	6
Guam Regional Medical City	8,142	383	200	5
Private Clinics**	7,490	599	272	5
Guam National Guard Laboratory	17	0	0	0
ANTIGEN TESTS	TOTAL	TOTAL POSITIVES	NEW TESTS	NEW POSITIVES
Guam Public Health Laboratory	5,928	98	266	0
Private Clinics***	2,464	148	23	0
SEROLOGY TESTS	TOTAL	TOTAL POSITIVES	NEW TESTS	NEW POSITIVES
Diagnostic Laboratory Services	320	21	2	1
Department of Defense	23	2	0	0

Total tests is defined as the number of specimens with conclusive results. New tests reported today is defined as the total tests reported to DPHSS since the last Situation Report. Percent positive is defined as number of positive specimens, out of all specimens tested. Total positives is defined as the number of positive specimens.

*Five additional confirmed cases tested positive through molecular testing at an out-of-state laboratory.

**Clinics included: American Medical Center, Guam Medical Care, Guam Radiology Consultants, Dr. Sheih's Clinic, US Marshalls Service, One Love Pediatrics, and Off-Island Clinics.

***Clinics included: American Medical Center, Central Medical Clinic, ExpressCare, IHP Medical Group, Evergreen Health Center, Cancer Center of Guam, Department of Corrections, Health Services of the Pacific, Tumon Medical Office, and Guam Medical Care.



Day of test

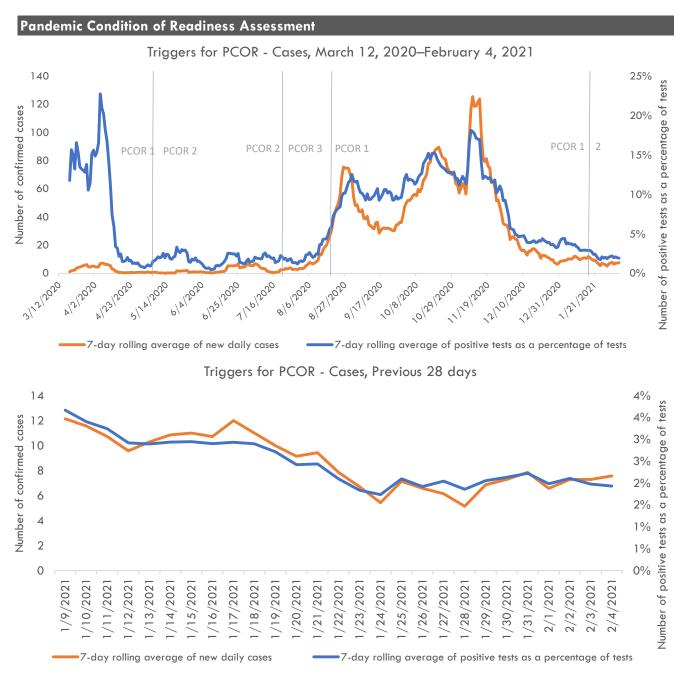
Positive Negative

CONTACT INVESTIGATIONS	TOTAL	PAST 7 DAYS
Contacts identified by DPHSS	12,766	46
Contacts notified by DPHSS	6,748	123
Contacts tested by DPHSS	4,490	71
Cases identified through contact tracing	2,917	11

Note: Data for recent cases are preliminary and are updated based on findings from case investigations.



Guam COVID-19 Situation Report - 198 March 12, 2020 – February 5, 2021



+ Criteria for release from isolation

For persons with mild to moderate illness who are not severely immunocompromised:

For persons having symptoms: At least 3 days have passed since recovery defined as resolution of fever without the use of fever-reducing medications and improvement in respiratory symptoms (e.g., cough, shortness of breath) and any other symptoms attributed to COVID-19 AND at least 10 days have passed since symptoms first appeared—or since recurrent symptoms appeared—AND at least 10 days have passed since the date of their first (or most recent) positive COVID-19 diagnostic test.

For persons without symptoms: At least 10 days have passed since the date of their first (or most recent) positive COVID-19 diagnostic test assuming they have not subsequently developed symptoms since their positive test.

For persons with severe to critical illness or who are severely immunocompromised:

For persons having symptoms: At least 10 days have passed since symptoms first appeared, up to 20 days.

For persons without symptoms: At least 10 days have passed since the date of their first positive COVID-19 diagnostic test, up to 20 days.