


# Guam COVID-19 Situation Report - 210 March 12, 2020 — April 30, 2021

COVID-19 Case Count*	Total	Past 7 days	% Increase
COVID-19 Cases	7,964	53	0.7%
Confirmed cases	7,746	53	0.7%
Probable cases	218	0	0.0%
*https://www.p.cdc.gov/ppdcs/conditions/	coronavirus diseas	o 2010 covid 10/caso o	Nofinition /2020/08/05/

COVID-19 Cases
Primary Reported Residence

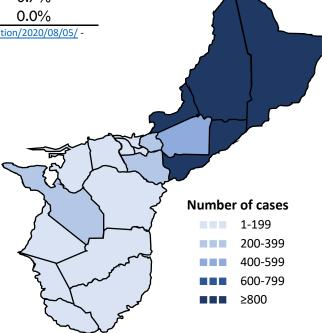


## Summary

As of April 30, 2021, there have been 7,964 cases of COVID-19 reported on Guam. Fifty-three (53) new cases of COVID-19 were reported to DPHSS from April 23 - April 29: 53 confirmed cases. No COVID-19 case was reported deceased since the last situation report, 136 deaths total.

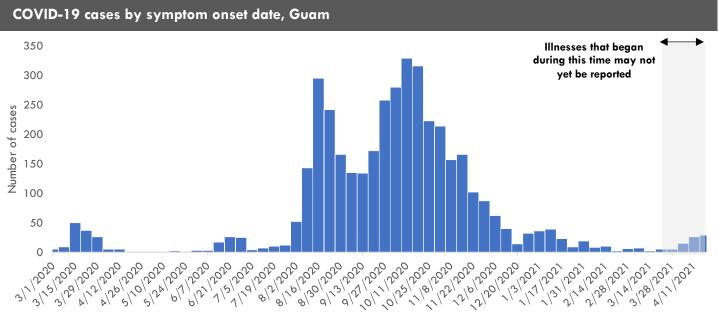
Confirmed cases - past 7 days: 53 cases tested positive by molecular testing - 23 at GPHL, 10 at GMHA, nine at DoD, six at DLS, three at GRMC, and two at AMC.

Nine (9) new cases were identified through contact tracing. Ten (10) cases reported recent travel— four from Philippines, three from US, two from India, and one from Jordan — and were identified in quarantine. 27 cases were reported released from isolation.



COVID-19 Testing on Guam**	Total	Tests reported past 7 days	% pos. past 7 days***
COVID-19 Tests	154,372	3,583	1.5%
Molecular Tests	143,191	3,531	1.5%
Antigen Tests	10,809	52	0.0%
Serology Tests	372	0	0.0%

<sup>\*\*</sup>See COVID-19 Testing Breakdown for all testing definitions. New tests reported reflects the number of tests reported to DPHSS since the previous report and does not necessarily indicate the number of specimens run in the same time frame. \*\*\*7-day rolling average of positive tests as a percentage of tests



Symptom onset date



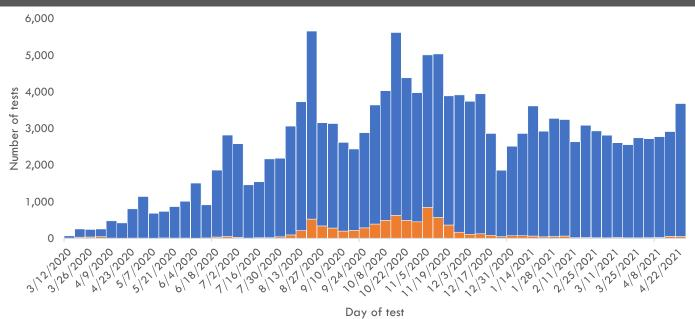
# **Guam COVID-19 Situation Report - 210** March 12, 2020 - April 30, 2021

### **COVID-19 TESTING BREAKDOWN**

MOLECULAR TESTS	TOTAL	TOTAL POSITIVES*	NEW TESTS	NEW POSITIVES
Guam Public Health Laboratory	69,756	4,369	1,951	23
Department of Defense	22,939	738	547	9
Diagnostic Laboratory Services	16 <b>,77</b> 1	1,046	253	6
Guam Memorial Hospital Authority	13,147	500	264	10
Guam Regional Medical City	11,166	407	310	3
Private Clinics**	9,395	609	206	2
Guam National Guard Laboratory	17	0	0	0
ANTIGEN TESTS	TOTAL	TOTAL POSITIVES	NEW TESTS	NEW POSITIVES
Guam Public Health Laboratory	7,144	105	0	0
Private Clinics***	3,665	1 <i>77</i>	52	0
SEROLOGY TESTS	TOTAL	TOTAL POSITIVES	<b>NEW TESTS</b>	NEW POSITIVES
Diagnostic Laboratory Services	346	28	0	0
Department of Defense	26	2	0	0

Total tests is defined as the number of specimens with conclusive results. New tests reported today is defined as the total tests reported to DPHSS since the last Situation Report. Percent positive is defined as number of positive specimens, out of all specimens tested. Total positives is defined as the number of positive specimens.

## COVID-19 testing by day of test, Guam



Day of test

■ Positive ■ Negative

CONTACT INVESTIGATIONS	TOTAL	PAST 7 DAYS
Contacts identified by DPHSS	13,388	104
Contacts notified by DPHSS	7,309	48
Contacts tested by DPHSS	4,665	20
Cases identified through contact tracing	2,983	9

Note: Data for recent cases are preliminary and are updated based on findings from case investigations.

<sup>\*</sup>Five additional confirmed cases tested positive through molecular testing at an out-of-state laboratory.

<sup>\*\*</sup>Clinics included: American Medical Center, Guam Medical Care, Guam Radiology Consultants, Dr. Sheih's Clinic, US Marshalls Service, One Love Pediatrics, and Off-Island Clinics.

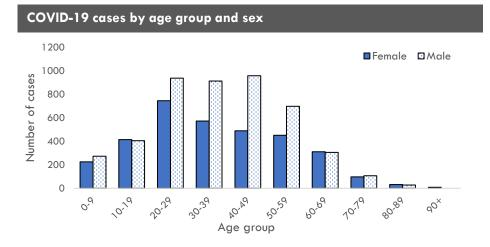
<sup>\*\*\*</sup>Clinics included: American Medical Center, Central Medical Clinic, ExpressCare, IHP Medical Group, Evergreen Health Center, Cancer Center of Guam, Department of Corrections, Health Services of the Pacific, Tumon Medical Office, and Guam Medical Care.



# **Guam COVID-19 Situation Report - 210** March 12, 2020 - April 30, 2021

Case Breakdown					
Status		Sex		Current isolation location	
COVID-19 deaths	136	Female	3,343	Hospital	5
Cases in active isolation†	89	Male	4,621	Home	41
Cases not in isolation§	7,739	Age Group		Isolation facility	28
Civilian	<i>7,</i> 531	0-9	497	Military	15
Military service member	433	10-19	819	Epi-Link to COVID-19 case**	
Travel History <sup>11</sup>	<i>517</i>	20-29	1,680	Household contact	2,122
US	439	30-39	1,484	Workplace contact	1,370
Dubai	2	40-49	1,445	Community contact	1 <b>,</b> 097
Japan	7	50-59	1,148	Healthcare contact	86
Mexico	3	60-69	615	Residence	
Philippines	58	70-79	204	North	4,449
Other	8	80-89	60	Central	2,090
ldentified in quarantine	474	90+	12	South	1,000
Note: Data for recent cases are preliminary and are updated based on findings from case			Homeless	4	

investigations. Residence unknown for 273 cases.



† Cases that test positive for COVID-19 through follow-up molecular testing return to active isolation.

Non-resident

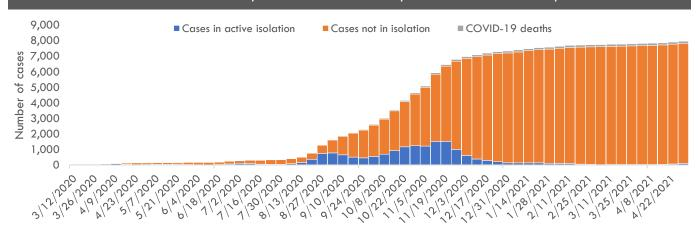
104

§ Cases not in isolation indicates the number of COVID-19 cases that are no longer in active isolation based on criteria outlined on page 4. Generally, the criteria assess time since COVID-19 symptom resolution and the date of their most recent positive diagnostic test to qualify for release from isolation.

 $\P$  In the 14 days before symptom onset. Some cases traveled to more than one country. \*\* Some cases have more than one link to other

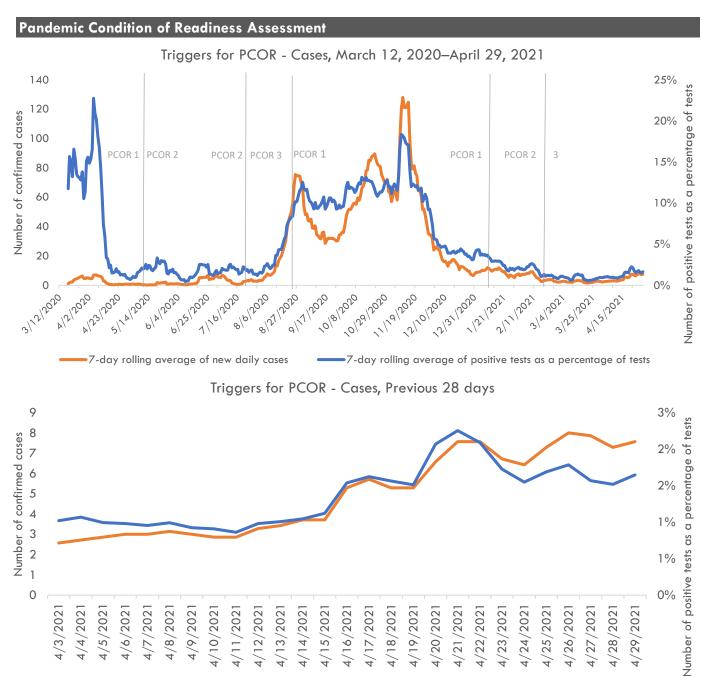
COVID-19 cases.

## Number of cases in active isolation, cases not in isolation, and COVID-19 deaths, Guam





# Guam COVID-19 Situation Report - 210 March 12, 2020 – April 30, 2021



#### † Criteria for release from isolation

For persons with mild to moderate illness who are not severely immunocompromised:

7-day rolling average of new daily cases

For persons having symptoms: At least 3 days have passed since recovery defined as resolution of fever without the use of fever-reducing medications and improvement in respiratory symptoms (e.g., cough, shortness of breath) and any other symptoms attributed to COVID-19 AND at least 10 days have passed since symptoms first appeared—or since recurrent symptoms appeared—AND at least 10 days have passed since the date of their first (or most recent) positive COVID-19 diagnostic test.

7-day rolling average of positive tests as a percentage of tests

For persons without symptoms: At least 10 days have passed since the date of their first (or most recent) positive COVID-19 diagnostic test assuming they have not subsequently developed symptoms since their positive test.

For persons with severe to critical illness or who are severely immunocompromised:

For persons having symptoms: At least 10 days have passed since symptoms first appeared, up to 20 days.

For persons without symptoms: At least 10 days have passed since the date of their first positive COVID-19 diagnostic test, up to 20 days.