

Guam COVID-19 Situation Report - 211 March 12, 2020 - May 7, 2021

COVID-19 Case Count*	Total	Past 7 days	% Increase
COVID-19 Cases	8,023	59	0.7%
Confirmed cases	7,802	56	0.7%
Probable cases	221	3	1.4%

*https://wwwn.cdc.gov/nndss/conditions/coronavirus-disease-2019-covid-19/case-definition/2020/08/05/

CSTE/CDC COVID-19 case definition (August 5, 2020)

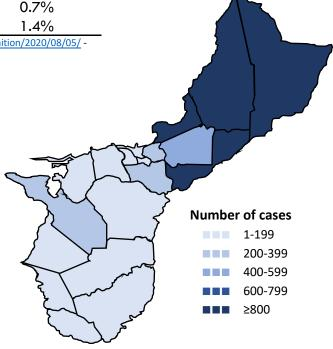
Summary

As of May 7, 2021, there have been 8,023 cases of COVID-19 reported on Guam. Fifty-nine (59) new cases of COVID-19 were reported to DPHSS from April 30 - May 6: 56 confirmed cases and three probable cases. Three COVID-19 cases were reported deceased since the last situation report, 139 deaths total.

Confirmed cases - past 7 days: 56 cases tested positive by molecular testing - 29 at GPHL, 11 at DoD, six at GRMC, four at DLS, three at GMHA, two at AMC, and one at GRC.

Probable cases - past 7 days: Three cases tested positive by antigen testing - one at GPHL, one at ECC, and one at GPD.

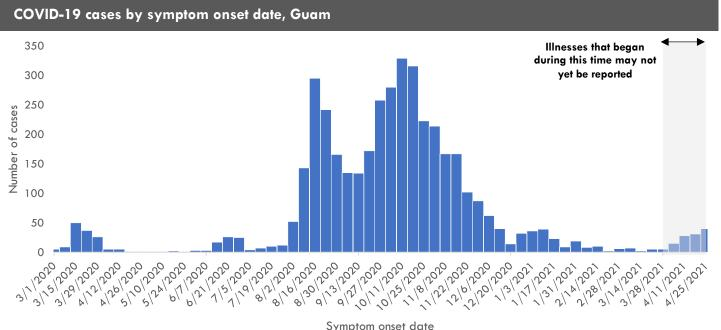
Nine (9) new cases were identified through contact tracing. Seven (7) cases reported recent travel— all from the U.S. where six were identified in quarantine. 50 cases were reported released from isolation.



COVID-19 Cases **Primary Reported Residence**

COVID-19 Testing on Guam**	Total	Tests reported past 7 days	% pos. past 7 days***
COVID-19 Tests	1 <i>57</i> ,130	2,679	2.2%
Molecular Tests	145,827	2,582	2.9%
Antigen Tests	10,930	96	3.1%
Serology Tests	373	1	0.0%

^{**}See COVID-19 Testing Breakdown for all testing definitions. New tests reported reflects the number of tests reported to DPHSS since the previous report and does not necessarily indicate the number of specimens run in the same time frame. ***7-day rolling average of positive tests as a percentage of tests



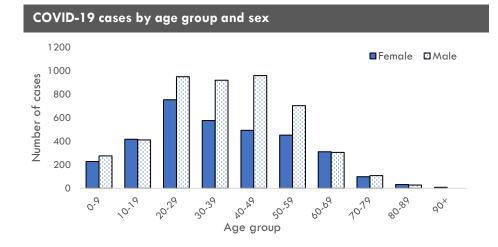
Symptom onset date



Guam COVID-19 Situation Report - 211 March 12, 2020 – May 7, 2021

Case Breakdown					
Status	Sex		Current isolation location		
COVID-19 deaths	139	Female	3,366	Hospital	4
Cases in active isolation†	95	Male	4,657	Home	54
Cases not in isolation§	7,789	Age Group		Isolation facility	21
Civilian	<i>7,</i> 581	0-9	502	Military	16
Military service member	442	10-19	828	Epi-Link to COVID-19 case**	
Travel History ¹¹	524	20-29	1,700	Household contact	2,140
US	446	30-39	1,495	Workplace contact	1,397
Dubai	2	40-49	1,451	Community contact	1,110
Japan	7	50-59	1,154	Healthcare contact	86
Mexico	3	60-69	615	Residence	
Philippines	58	70-79	206	North	4,493
Other	8	80-89	60	Central	2,101
Identified in quarantine	480	90+	12	South	1,004
Note: Data for recent cases are preliminary and are updated based on findings from case			Homeless	4	

Note: Data for recent cases are preliminary and are updated based on findings from case investigations. Residence unknown for 273 cases.



† Cases that test positive for COVID-19 through follow-up molecular testing return to active isolation.

Non-resident

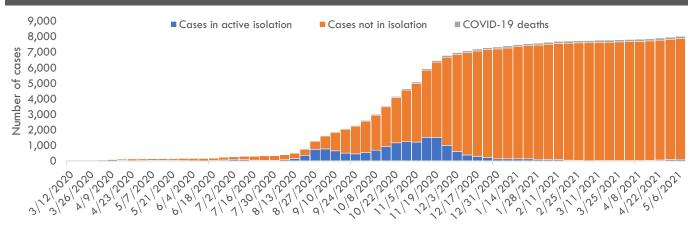
104

§ Cases not in isolation indicates the number of COVID-19 cases that are no longer in active isolation based on criteria outlined on page 4. Generally, the criteria assess time since COVID-19 symptom resolution and the date of their most recent positive diagnostic test to qualify for release from isolation.

¶ In the 14 days before symptom onset. Some cases traveled to more than one country.

** Some cases have more than one link to other COVID-19 cases.

Number of cases in active isolation, cases not in isolation, and COVID-19 deaths, Guam





Guam COVID-19 Situation Report - 211 March 12, 2020 - May 7, 2021

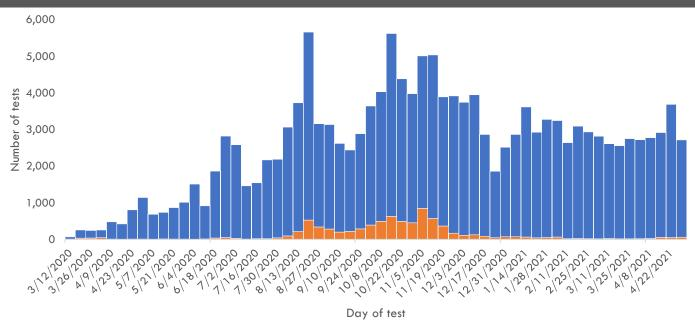
COVID-19 TESTING BREAKDOWN

MOLECULAR TESTS	TOTAL	TOTAL POSITIVES*	NEW TESTS	NEW POSITIVES
Guam Public Health Laboratory	70,949	4,398	1,193	29
Department of Defense	23,342	749	403	11
Diagnostic Laboratory Services	1 <i>7,</i> 024	1,050	253	4
Guam Memorial Hospital Authority	13,451	503	262	3
Guam Regional Medical City	11,453	413	287	6
Private Clinics**	9,591	612	184	3
Guam National Guard Laboratory	17	0	0	0
ANTIGEN TESTS	TOTAL	TOTAL POSITIVES	NEW TESTS	NEW POSITIVES
Guam Public Health Laboratory	<i>7,</i> 210	106	66	1
Private Clinics***	3,720	1 <i>7</i> 9	30	2
SEROLOGY TESTS	TOTAL	TOTAL POSITIVES	NEW TESTS	NEW POSITIVES
Diagnostic Laboratory Services	347	28	1	0
Department of Defense	26	2	0	0

Total tests is defined as the number of specimens with conclusive results. New tests reported today is defined as the total tests reported to DPHSS since the last Situation Report. Percent positive is defined as number of positive specimens, out of all specimens tested. Total positives is defined as the number of positive specimens.

^{***}Clinics included: American Medical Center, Central Medical Clinic, ExpressCare, IHP Medical Group, Evergreen Health Center, Cancer Center of Guam, Department of Corrections, Health Services of the Pacific, Tumon Medical Office, and Guam Medical Care.





Day of test

Positive Negative

CONTACT INVESTIGATIONS	TOTAL	PAST 7 DAYS
Contacts identified by DPHSS	13,434	46
Contacts notified by DPHSS	7,334	25
Contacts tested by DPHSS	4,685	20
Cases identified through contact tracing	3,003	9

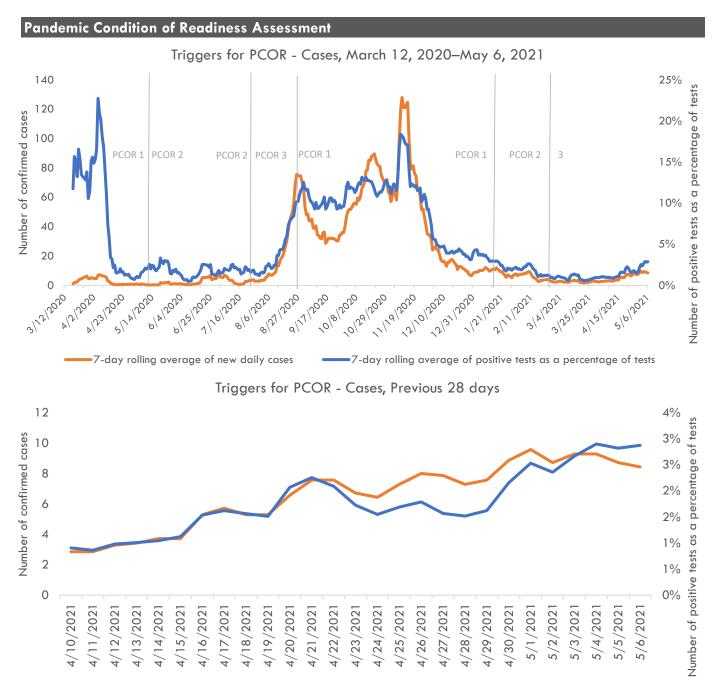
Note: Data for recent cases are preliminary and are updated based on findings from case investigations.

^{*}Five additional confirmed cases tested positive through molecular testing at an out-of-state laboratory.

^{**}Clinics included: American Medical Center, Guam Medical Care, Guam Radiology Consultants, Dr. Sheih's Clinic, US Marshalls Service, One Love Pediatrics, and Off-Island Clinics.



Guam COVID-19 Situation Report - 211 March 12, 2020 – May 7, 2021



† Criteria for release from isolation

For persons with mild to moderate illness who are not severely immunocompromised:

7-day rolling average of new daily cases

For persons having symptoms: At least 3 days have passed since recovery defined as resolution of fever without the use of fever-reducing medications and improvement in respiratory symptoms (e.g., cough, shortness of breath) and any other symptoms attributed to COVID-19 AND at least 10 days have passed since symptoms first appeared—or since recurrent symptoms appeared—AND at least 10 days have passed since the date of their first (or most recent) positive COVID-19 diagnostic test.

7-day rolling average of positive tests as a percentage of tests

For persons without symptoms: At least 10 days have passed since the date of their first (or most recent) positive COVID-19 diagnostic test assuming they have not subsequently developed symptoms since their positive test.

For persons with severe to critical illness or who are severely immunocompromised:

For persons having symptoms: At least 10 days have passed since symptoms first appeared, up to 20 days.

For persons without symptoms: At least 10 days have passed since the date of their first positive COVID-19 diagnostic test, up to 20 days.