

Guam COVID-19 Situation Report - 223 March 12, 2020 - July 30, 2021

COVID-19 Case Count*	Total	Past 7 days	% Increase
COVID-19 Cases	8,541	40	0.5%
Confirmed cases	8,271	39	0.5%
Probable cases	270	1	0.4%
*https://wwwn.cdc.gov/nndss/conditions/coronavirus-disease-2019-covid-19/case-definition/2020/08/05/			

COVID-19 Cases **Primary Reported Residence**



Summary

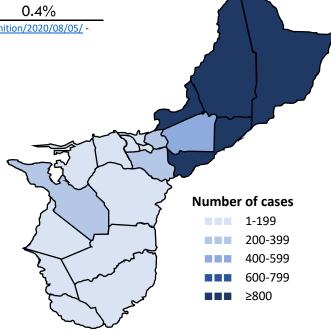
As of July 30, 2021, there have been 8541 cases of COVID-19 reported on Guam. Forty (40) new cases of COVID-19 were reported to DPHSS from July 23 - July 29: 39 confirmed cases and one probable case. No COVID-19 case was reported deceased since the last situation report; total 143 deaths.

CSTE/CDC COVID-19 case definition (August 5, 2020)

Confirmed cases - past 7 days: 39 cases tested positive by molecular testing - 22 at DoD, nine at GPHL, four at AMC, two at GRMC, one at DLS, and one at GMHA.

Probable cases - past 7 days: One case tested positive by antigen testing - the one at GPHL.

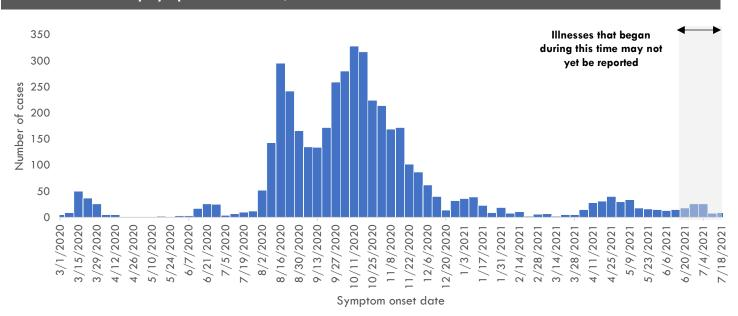
11 new cases were identified through contact tracing. Nine cases reported recent travel— five from the US and four from the Philippines— where one was identified in quarantine. 27 cases were reported released from isolation.



COVID-19 Testing on Guam**	Total	Tests reported past 7 days	% pos. past 7 days***
COVID-19 Tests	189,621	2,188	2.1%
Molecular Tests	1 <i>75</i> ,392	2,048	2.2%
Antigen Tests	13,836	140	0.7%
Serology Tests	393	0	0.0%

^{**}See COVID-19 Testing Breakdown for all testing definitions. New tests reported reflects the number of tests reported to DPHSS since the previous report and does not necessarily indicate the number of specimens run in the same time frame. ***7-day rolling average of positive tests as a percentage of tests

COVID-19 cases by symptom onset date, Guam

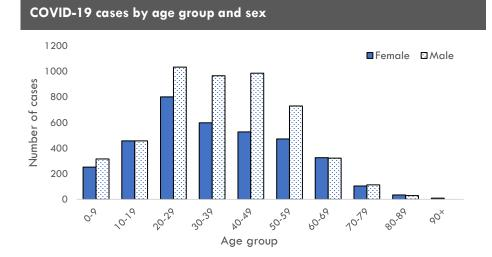




Guam COVID-19 Situation Report - 223 March 12, 2020 - July 30, 2021

Case Breakdown					
Status		Sex		Current isolation loca	tion
COVID-19 deaths	143	Female	3,583	Hospital	2
Cases in active isolation†	60	Male	4,958	Home	19
Cases not in isolation§	8,338	Age Group		Isolation facility	6
Civilian	8,043	0-9	568	Military	33
Military service member	498	10-19	916	Epi-Link to COVID-19 case**	
Travel History ¹¹	592	20-29	1,835	Household contact	2,299
US	497	30-39	1,565	Workplace contact	1,561
Dubai	2	40-49	1 , 514	Community contact	1,189
Japan	8	50-59	1,202	Healthcare contact	87
Mexico	3	60-69	648	Residence	
Philippines	70	70-79	218	North	4,766
Other	12	80-89	63	Central	2,237
Identified in quarantine	521	90+	12	South	1,108
Note: Data for recent cases are prelimina	ary and are updo	ated based on findings fro	m case	Homeless	4
	•				

investigations. Residence unknown for 273 cases.



† Cases that test positive for COVID-19 through follow-up molecular testing return to active

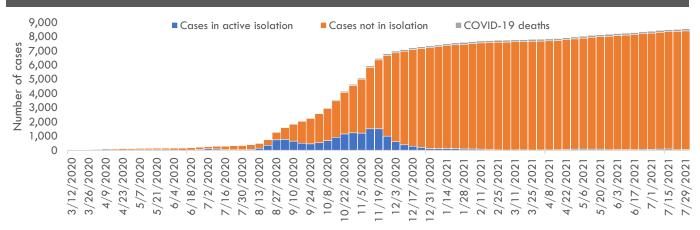
Non-resident

106

§ Cases not in isolation indicates the number of COVID-19 cases that are no longer in active isolation based on criteria outlined on page 4. Generally, the criteria assess time since COVID-19 symptom resolution and the date of their most recent positive diagnostic test to qualify for release from isolation.

¶ In the 14 days before symptom onset. Some cases traveled to more than one country. ** Some cases have more than one link to other COVID-19 cases.

Number of cases in active isolation, cases not in isolation, and COVID-19 deaths, Guam





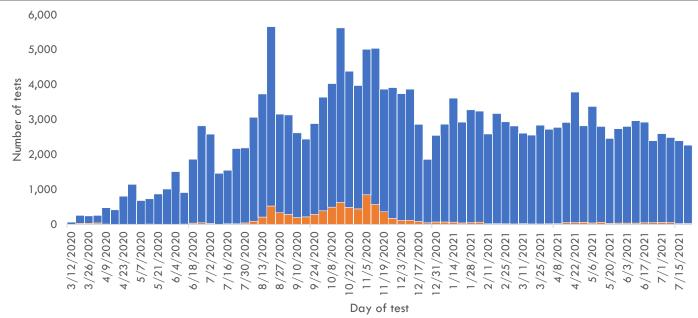
Guam COVID-19 Situation Report - 223 March 12, 2020 – July 30, 2021

COVID-19 TESTING BREAKDOWN

MOLECULAR TESTS	TOTAL	TOTAL POSITIVES*	NEW TESTS	NEW POSITIVES
Guam Public Health Laboratory	83,720	4,672	810	9
Department of Defense	29,363	822	605	22
Diagnostic Laboratory Services	21,081	1 , 087	207	1
Guam Memorial Hospital Authority	15,922	534	116	1
Guam Regional Medical City	14,249	444	192	2
Private Clinics**	11,040	642	118	4
Guam National Guard Laboratory	1 <i>7</i>	0	0	0
ANTIGEN TESTS	TOTAL	TOTAL POSITIVES	NEW TESTS	NEW POSITIVES
Guam Public Health Laboratory	9,279	139	128	1
Private Clinics***	4,557	1 <i>7</i> 8	12	0
SEROLOGY TESTS	TOTAL	TOTAL POSITIVES	NEW TESTS	NEW POSITIVES
Diagnostic Laboratory Services	367	32	0	0
Department of Defense	26	2	0	0

Total tests is defined as the number of specimens with conclusive results. New tests reported today is defined as the total tests reported to DPHSS since the last Situation Report. Percent positive is defined as number of positive specimens, out of all specimens tested. Total positives is defined as the number of positive specimens.

COVID-19 testing by day of test, Guam



■ Positive ■ Negative

CONTACT INVESTIGATIONS	TOTAL	PAST 7 DAYS
Contacts identified by DPHSS	15,232	73
Contacts notified by DPHSS	8,106	29
Contacts tested by DPHSS	5,093	12
Cases identified through contact tracing	3,217	11

Note: Data for recent cases are preliminary and are updated based on findings from case investigations.

^{*}Six additional confirmed cases tested positive through molecular testing at an out-of-state laboratory.

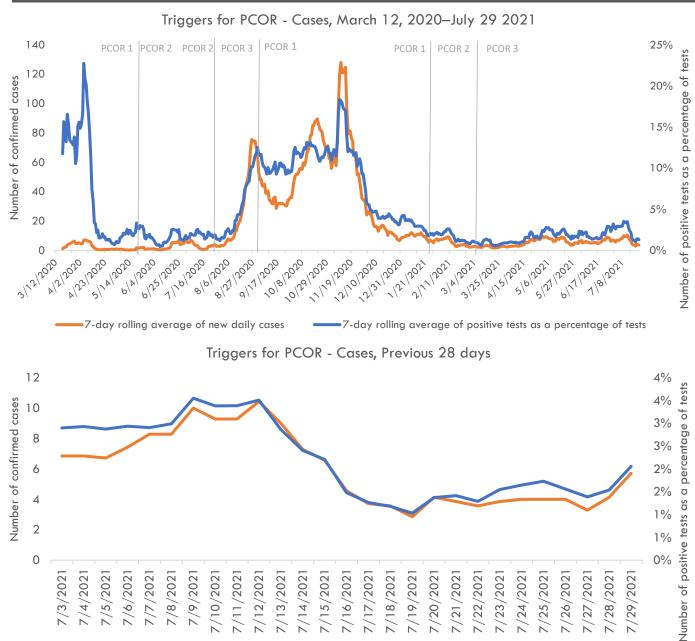
^{**}Clinics included: American Medical Center, Guam Medical Care, Guam Radiology Consultants, Dr. Sheih's Clinic, US Marshalls Service, One Love Pediatrics, and Off-Island Clinics.

^{***}Clinics included: American Medical Center, Central Medical Clinic, ExpressCare, IHP Medical Group, Evergreen Health Center, Cancer Center of Guam, Department of Corrections, Health Services of the Pacific, Tumon Medical Office, and Guam Medical Care.



Guam COVID-19 Situation Report - 223 March 12, 2020 - July 30, 2021





† Criteria for release from isolation

For persons with mild to moderate illness who are not severely immunocompromised:

7-day rolling average of new daily cases

7/9/2021 /10/202

For persons having symptoms: At least 3 days have passed since recovery defined as resolution of fever without the use of fever-reducing medications and improvement in respiratory symptoms (e.g., cough, shortness of breath) and any other symptoms attributed to COVID-19 AND at least 10 days have passed since symptoms first appeared—or since recurrent symptoms appeared—AND at least 10 days have passed since the date of their first (or most recent) positive COVID-19 diagnostic test.

/16/2021

/17/202 7/18/202 7/21/202

7-day rolling average of positive tests as a percentage of tests

79/202

For persons without symptoms: At least 10 days have passed since the date of their first (or most recent) positive COVID-19 diagnostic test assuming they have not subsequently developed symptoms since their positive test.

For persons with severe to critical illness or who are severely immunocompromised:

For persons having symptoms: At least 10 days have passed since symptoms first appeared, up to 20 days.

/12/2021 /13/2021 /14/202 /15/202

For persons without symptoms: At least 10 days have passed since the date of their first positive COVID-19 diagnostic test, up to 20 days.