

Updated 12/16/2020

- There were 194,569 cases from 105 counties with 2,253 deaths reported as of 9 a.m.
- There have been 6,050 of 92,038 cases that have been hospitalized.
- There have been 723,696 negative diagnostic tests conducted at KDHE and private labs.
- Age range is 0 years to 108 years (median 39 years)
- There have been 33,298 positive tests at KHEL and 128,849 at private labs.
- 100,254 cases are female and 91,669 are male and 2,646 unknown.

| Country | Total Casas |
|-------------------|-------------|
| County | Total Cases |
| Allen County | 513 |
| Anderson County | 458 |
| Atchison County | 1,099 |
| Barber County | 249 |
| Barton County | 1,965 |
| Bourbon County | 762 |
| Brown County | 929 |
| Butler County | 4,480 |
| Chase County | 188 |
| Chautauqua County | 121 |
| Cherokee County | 1,441 |
| Cheyenne County | 243 |
| Clark County | 176 |
| Clay County | 507 |
| Cloud County | 777 |
| Coffey County | 415 |
| Comanche County | 121 |
| Cowley County | 2,129 |
| Crawford County | 2,941 |
| Decatur County | 223 |
| Dickinson County | 988 |
| Doniphan County | 604 |
| Douglas County | 5,483 |
| Edwards County | 199 |
| Elk County | 84 |
| Ellis County | 2,934 |
| Ellsworth County | 954 |
| Finney County | 4,607 |
| Ford County | 4,948 |
| Franklin County | 1,453 |



| Geary County | 1,477 |
|--------------------------------|--------|
| Gove County | 316 |
| Graham County | 190 |
| Grant County | 834 |
| Gray County | 452 |
| Greeley County | 89 |
| Greenwood County | 331 |
| Hamilton County | 175 |
| Harper County | 371 |
| Harvey County | 2,226 |
| Haskell County | 333 |
| Hodgeman County | 155 |
| | 916 |
| Jackson County | 962 |
| Jefferson County Jewell County | 122 |
| | |
| Johnson County | 33,964 |
| Kearny County | 458 |
| Kingman County | 491 |
| Kiowa County | 131 |
| Labette County | 1,407 |
| Lane County | 98 |
| Leavenworth County | 4,553 |
| Lincoln County | 153 |
| Linn County | 421 |
| Logan County | 263 |
| Lyon County | 3,080 |
| Marion County | 556 |
| Marshall County | 568 |
| McPherson County | 1,966 |
| Meade County | 361 |
| Miami County | 1,456 |
| Mitchell County | 313 |
| Montgomery County | 1,671 |
| Morris County | 295 |
| Morton County | 175 |
| Nemaha County | 1,261 |
| Neosho County | 956 |
| Ness County | 300 |
| Norton County | 1,116 |
| Osage County | 680 |
| Osborne County | 130 |



| Ottawa County | 351 |
|---------------------|---------|
| Pawnee County | 872 |
| Phillips County | 536 |
| Pottawatomie County | 866 |
| Pratt County | 621 |
| Rawlins County | 237 |
| Reno County | 6,377 |
| Republic County | 458 |
| Rice County | 649 |
| Riley County | 3,282 |
| Rooks County | 420 |
| Rush County | 317 |
| Russell County | 655 |
| Saline County | 3,520 |
| Scott County | 468 |
| Sedgwick County | 34,248 |
| Seward County | 3,173 |
| Shawnee County | 10,126 |
| Sheridan County | 352 |
| Sherman County | 520 |
| Smith County | 187 |
| Stafford County | 248 |
| Stanton County | 155 |
| Stevens County | 441 |
| Sumner County | 1,143 |
| Thomas County | 810 |
| Trego County | 272 |
| Wabaunsee County | 356 |
| Wallace County | 153 |
| Washington County | 375 |
| Wichita County | 176 |
| Wilson County | 514 |
| Woodson County | 94 |
| Wyandotte County | 13,834 |
| Total | 194,569 |



Updated 12/14/2020

- There were 190,018 cases from 105 counties with 2,109 deaths reported as of 9 a.m.
- There have been 5,895 of 89,518 cases that have been hospitalized.
- There have been 713,714 negative diagnostic tests conducted at KDHE and private labs.
- Age range is 0 years to 108 years (median 39 years)
- There have been 33,298 positive tests at KHEL and 128,849 at private labs.
- 97,821 cases are female and 89,556 are male and 2,641 unknown.

| Country | Total Casas |
|-------------------|-------------|
| County | Total Cases |
| Allen County | 483 |
| Anderson County | 450 |
| Atchison County | 1,063 |
| Barber County | 240 |
| Barton County | 1,935 |
| Bourbon County | 730 |
| Brown County | 914 |
| Butler County | 4,360 |
| Chase County | 186 |
| Chautauqua County | 117 |
| Cherokee County | 1,399 |
| Cheyenne County | 235 |
| Clark County | 171 |
| Clay County | 491 |
| Cloud County | 762 |
| Coffey County | 401 |
| Comanche County | 117 |
| Cowley County | 2,080 |
| Crawford County | 2,862 |
| Decatur County | 220 |
| Dickinson County | 937 |
| Doniphan County | 589 |
| Douglas County | 5,362 |
| Edwards County | 198 |
| Elk County | 77 |
| Ellis County | 2,885 |
| Ellsworth County | 917 |
| Finney County | 4,559 |
| Ford County | 4,914 |
| Franklin County | 1,412 |



| 0 0 1 | 1 4400 |
|--------------------|--------|
| Geary County | 1,438 |
| Gove County | 315 |
| Graham County | 190 |
| Grant County | 826 |
| Gray County | 443 |
| Greeley County | 89 |
| Greenwood County | 316 |
| Hamilton County | 173 |
| Harper County | 363 |
| Harvey County | 2,186 |
| Haskell County | 323 |
| Hodgeman County | 152 |
| Jackson County | 888 |
| Jefferson County | 925 |
| Jewell County | 114 |
| Johnson County | 33,144 |
| Kearny County | 446 |
| Kingman County | 484 |
| Kiowa County | 126 |
| Labette County | 1,328 |
| Lane County | 97 |
| Leavenworth County | 4,435 |
| Lincoln County | 148 |
| Linn County | 407 |
| Logan County | 261 |
| Lyon County | 3,045 |
| Marion County | 531 |
| Marshall County | 553 |
| McPherson County | 1,894 |
| Meade County | 352 |
| Miami County | 1,404 |
| Mitchell County | 302 |
| Montgomery County | 1,526 |
| Morris County | 272 |
| Morton County | 175 |
| Nemaha County | 1,237 |
| Neosho County | 914 |
| Ness County | 300 |
| Norton County | 1,106 |
| Osage County | 670 |
| Osborne County | 125 |



| Ottawa County | 342 |
|---------------------|---------|
| Pawnee County | 852 |
| Phillips County | 529 |
| Pottawatomie County | 834 |
| Pratt County | 608 |
| Rawlins County | 223 |
| Reno County | 6,293 |
| Republic County | 448 |
| Rice County | 631 |
| Riley County | 3,227 |
| Rooks County | 417 |
| Rush County | 308 |
| Russell County | 645 |
| Saline County | 3,379 |
| Scott County | 448 |
| Sedgwick County | 33,554 |
| Seward County | 3,131 |
| Shawnee County | 9,829 |
| Sheridan County | 349 |
| Sherman County | 521 |
| Smith County | 184 |
| Stafford County | 245 |
| Stanton County | 154 |
| Stevens County | 441 |
| Sumner County | 1,098 |
| Thomas County | 797 |
| Trego County | 267 |
| Wabaunsee County | 352 |
| Wallace County | 150 |
| Washington County | 366 |
| Wichita County | 171 |
| Wilson County | 478 |
| Woodson County | 90 |
| Wyandotte County | 13,568 |
| Total | 190,018 |



Updated 12/11/2020

- There were 185,294 cases from 105 counties with 2,072 deaths reported as of 9 a.m.
- There have been 5,800 of 87,569 cases that have been hospitalized.
- There have been 705,423 negative diagnostic tests conducted at KDHE and private labs.
- Age range is 0 years to 107 years (median 39 years)
- There have been 32,881 positive tests at KHEL and 125,205 at private labs.
- 95,299 cases are female and 87,371 are male and 2,624 unknown.

| C 1 | To tol Conso |
|-------------------|--------------|
| County | Total Cases |
| Allen County | 478 |
| Anderson County | 443 |
| Atchison County | 1,040 |
| Barber County | 233 |
| Barton County | 1,900 |
| Bourbon County | 722 |
| Brown County | 901 |
| Butler County | 4,213 |
| Chase County | 181 |
| Chautauqua County | 112 |
| Cherokee County | 1,377 |
| Cheyenne County | 231 |
| Clark County | 167 |
| Clay County | 483 |
| Cloud County | 738 |
| Coffey County | 383 |
| Comanche County | 115 |
| Cowley County | 2,009 |
| Crawford County | 2,815 |
| Decatur County | 219 |
| Dickinson County | 914 |
| Doniphan County | 578 |
| Douglas County | 5,279 |
| Edwards County | 194 |
| Elk County | 71 |
| Ellis County | 2,845 |
| Ellsworth County | 894 |
| Finney County | 4,516 |
| Ford County | 4,894 |
| Franklin County | 1,363 |



Updated 12/11/2020

| Gove County Graham County Grant County Grant County Greeley County Greeley County Hamilton County Harper County Harvey County Hodgeman County Johnson County Johnson County Kingman County Haskell County Johnson County | Coary County | 1,365 |
|--|--------------------|--------|
| Graham County Grant County B15 Gray County Greeley County B9 Greenwood County Hamilton County Harper County Harvey County Hodgeman County Johnson County Johnson County Kingman County Lane County Lane County Lane County Lane County Lane County Lane County Logan County Logan County Logan County Logan County Marshall County Marshall County Marshall County Meade County Meade County Midmi County Midmi County Midmi County Morris County Neosho County Neosho County Neosho County Neosho County Norton County No | Geary County | |
| Grant County Greeley County Greeley County Greenwood County Hamilton County Harper County Harvey County Haskell County Hodgeman County Johnson County Johnson County Kiowa County Lane County Lane County Lane County Lane County Lane County Logan County Logan County Logan County Logan County Marion County Marion County Marion County Meade County Meade County Midmi County Midmi County Midmi County Morris County Morris County Morris County Ness County Ness County 1,100 Osage County 1,100 Osage County 1,297 Norton County 1,100 Osage County 1,100 | | |
| Gray County Greeley County Greenwood County Hamilton County Harper County Harvey County Haskell County Hodgeman County Johnson County Johnson County Labette County Labette County Lavenworth County Logan County Logan County Logan County Logan County Logan County Marion County Marion County Marion County Meade County Morris County Morris County Morris County Morron County Neosho County Neosho County Neosho County Nery Nery Norton County Norton Coun | - | |
| Greeley County Greenwood County Hamilton County Harper County Harvey County Haskell County Hodgeman County Jewell County Johnson County Johnson County Labette County Labette County Lane County Lane County Lane County Logan County Logan County Logan County Marion County Marion County Marion County Meade County Meade County Morris County Morris County Morron County Neosho County Neosho County Ness County Norton County No | | |
| Greenwood County Hamilton County Harper County Harper County Harvey County Haskell County Hodgeman County Jackson County Jewell County Johnson County Johnso | | |
| Hamilton County Harper County Harvey County Haskell County Hodgeman County Jackson County Jewell County Johnson County Johnson County Kingman County Labette County Labette County Lane County Logan County Logan County Logan County Logan County Marion County Marshall County Marshall County Meade County Meade County Miami County Miami County Mortin County Mortin County Mortin County Miami County Miami County Miami County Mortin County Ness County Ness County Ness County Ness County Norton C | | |
| Harper County Harvey County Paskell County Haskell County Hodgeman County Jackson County Jewell County Johnson County Johnson County Kearny County Kiowa County Labette County Lane County Leavenworth County Linn County Logan County Marion County Marshall County Meade County Meade County Miami County Mortis County Mortis County Morton County Ness County Ness County Norton County | | |
| Harvey County Haskell County 151 Hodgeman County 151 Jackson County Jefferson County Jewell County Johnson County Kingman County Labette County Lane County Lane County Lincoln County Logan County Logan County Marshall County Marshall County Meade County Miami County Miami County Mortin County Mortin County Mortin County Mortin County Mortin County Miami County Mortin County Nemaha County Nemaha County Ness County Ness County Ness County Ness County Norton Coun | | |
| Haskell County Hodgeman County Jackson County Jewell County Johnson County Johnson County Kingman County Labette County Labette County Lane County Linn County Logan County Logan County Marion County Marshall County Marshall County Meade County Miami County Miami County Morris County Morris County Morton County Ness County Ness County Norton County No | | |
| Hodgeman County151Jackson County853Jefferson County906Jewell County109Johnson County32,163Kearny County444Kingman County473Kiowa County1,246Lane County96Leavenworth County142Linn County391Logan County258Lyon County3,012Marion County512Marshall County521McPherson County1,814Meade County349Miami County297Montgomery County1,480Morris County264Morton County173Nemaha County1,219Neosho County877Ness County297Norton County1,100Osage County657 | | |
| Jackson County Jefferson County Jewell County Johnson County Johnson County Kearny County Kingman County Labette County Labette County Lane County Lincoln County Logan County Logan County Marion County Marshall County Meade County Meade County Miami County Miami County Mortis County Mortis County Morton County Nemaha County Ness County Ness County Norton County No | | |
| Jefferson County 109 Johnson County 32,163 Kearny County 444 Kingman County 473 Kiowa County 1,246 Labette County 96 Leavenworth County 14,2 Linn County 391 Logan County 258 Lyon County 3,012 Marion County 512 Marshall County 521 McPherson County 1,814 Meade County 1,339 Mitchell County 1,339 Mitchell County 2,480 Morris County 1,480 Morris County 1,219 Neosho County 1,219 Neosho County 1,297 Norton County 1,100 Osage County 1,100 | | |
| Jewell County109Johnson County32,163Kearny County444Kingman County123Labette County1,246Lane County96Leavenworth County142Lincoln County391Logan County258Lyon County3,012Marion County512Marshall County521McPherson County1,814Meade County349Miami County297Montgomery County1,480Morris County264Morton County173Nemaha County1,219Neosho County877Ness County297Norton County1,100Osage County657 | | 853 |
| Johnson County Kearny County Kingman County Kiowa County Labette County Labette County Lane County Leavenworth County Lincoln County Logan County Logan County Marion County Marshall County Meade County Miami County Miami County Morton County Morton County Morton County Morton County Morton County Morton County Neosho County Ness County Norton County | Jefferson County | 906 |
| Kearny County444Kingman County473Kiowa County123Labette County1,246Lane County96Leavenworth County142Lincoln County142Linn County258Lyon County3,012Marion County512Marshall County521McPherson County1,814Meade County349Miami County1,339Mitchell County297Montgomery County1,480Morris County264Morton County173Nemaha County1,219Neosho County877Ness County297Norton County1,100Osage County657 | Jewell County | 109 |
| Kingman County Kiowa County 123 Labette County 1,246 Lane County 96 Leavenworth County 142 Lincoln County 142 Linn County 258 Lyon County 3,012 Marion County 512 Marshall County 521 McPherson County 1,814 Meade County 349 Miami County 1,339 Mitchell County 297 Montgomery County 1,480 Morris County Nerson County 1,219 Neosho County 1,219 Neosho County 1,200 Osage County 1,100 Osage County 1,236 | Johnson County | 32,163 |
| Kiowa County 1,246 Labette County 9,6 Leavenworth County 4,347 Lincoln County 142 Linn County 391 Logan County 3,012 Marion County 512 Marshall County 521 McPherson County 1,814 Meade County 349 Miami County 1,339 Mitchell County 297 Montgomery County 1,480 Morris County 1,219 Neosho County 877 Ness County 297 Norton County 1,100 Osage County 1,100 | Kearny County | 444 |
| Labette County 96 Leavenworth County 4,347 Lincoln County 142 Linn County 258 Lyon County 3,012 Marion County 512 Marshall County 521 McPherson County 1,814 Meade County 349 Miami County 1,339 Mitchell County 297 Montgomery County 1,480 Morris County 173 Nemaha County 1,219 Neosho County 377 Ness County 297 Norton County 377 Nosage County 1,100 Osage County 1,100 | Kingman County | 473 |
| Lane County Leavenworth County Lincoln County Linn County Logan County Logan County Marion County Marion County McPherson County Meade County Miami County Mitchell County Morris County Morton County Nemaha County Ness County Ness County Nosage County 1,347 4,347 | Kiowa County | 123 |
| Leavenworth County4,347Lincoln County142Linn County391Logan County258Lyon County3,012Marion County512Marshall County521McPherson County1,814Meade County349Miami County1,339Mitchell County297Montgomery County1,480Morris County264Morton County173Nemaha County1,219Neosho County877Ness County297Norton County1,100Osage County657 | Labette County | 1,246 |
| Lincoln County 391 Logan County 258 Lyon County 3,012 Marion County 512 Marshall County 521 McPherson County 1,814 Meade County 349 Miami County 1,339 Mitchell County 297 Montgomery County 1,480 Morris County 173 Nemaha County 1,219 Neosho County 877 Ness County 297 Norton County 1,100 Osage County 1,100 | Lane County | 96 |
| Linn County 391 Logan County 258 Lyon County 3,012 Marion County 512 Marshall County 521 McPherson County 1,814 Meade County 349 Miami County 1,339 Mitchell County 297 Montgomery County 1,480 Morris County 264 Morton County 173 Nemaha County 1,219 Neosho County 877 Ness County 297 Norton County 1,100 Osage County 1,100 | Leavenworth County | 4,347 |
| Logan County 258 Lyon County 3,012 Marion County 512 Marshall County 521 McPherson County 1,814 Meade County 349 Miami County 297 Montgomery County 1,480 Morris County 264 Morton County 173 Nemaha County 1,219 Neosho County 877 Ness County 297 Norton County 1,100 Osage County 657 | Lincoln County | 142 |
| Lyon County 3,012 Marion County 512 Marshall County 521 McPherson County 1,814 Meade County 349 Miami County 1,339 Mitchell County 297 Montgomery County 1,480 Morris County 264 Morton County 173 Nemaha County 1,219 Neosho County 877 Ness County 297 Norton County 1,100 Osage County 657 | Linn County | 391 |
| Marion County512Marshall County521McPherson County1,814Meade County349Miami County1,339Mitchell County297Montgomery County1,480Morris County264Morton County173Nemaha County1,219Neosho County877Ness County297Norton County1,100Osage County657 | Logan County | 258 |
| Marshall County521McPherson County1,814Meade County349Miami County1,339Mitchell County297Montgomery County1,480Morris County264Morton County173Nemaha County1,219Neosho County877Ness County297Norton County1,100Osage County657 | Lyon County | 3,012 |
| McPherson County1,814Meade County349Miami County1,339Mitchell County297Montgomery County1,480Morris County264Morton County173Nemaha County1,219Neosho County877Ness County297Norton County1,100Osage County657 | Marion County | 512 |
| Meade County349Miami County1,339Mitchell County297Montgomery County1,480Morris County264Morton County173Nemaha County1,219Neosho County877Ness County297Norton County1,100Osage County657 | Marshall County | 521 |
| Meade County349Miami County1,339Mitchell County297Montgomery County1,480Morris County264Morton County173Nemaha County1,219Neosho County877Ness County297Norton County1,100Osage County657 | McPherson County | 1,814 |
| Miami County1,339Mitchell County297Montgomery County1,480Morris County264Morton County173Nemaha County1,219Neosho County877Ness County297Norton County1,100Osage County657 | Meade County | |
| Mitchell County297Montgomery County1,480Morris County264Morton County173Nemaha County1,219Neosho County877Ness County297Norton County1,100Osage County657 | | 1,339 |
| Montgomery County1,480Morris County264Morton County173Nemaha County1,219Neosho County877Ness County297Norton County1,100Osage County657 | | |
| Morris County264Morton County173Nemaha County1,219Neosho County877Ness County297Norton County1,100Osage County657 | | |
| Morton County173Nemaha County1,219Neosho County877Ness County297Norton County1,100Osage County657 | | · |
| Nemaha County1,219Neosho County877Ness County297Norton County1,100Osage County657 | | |
| Neosho County877Ness County297Norton County1,100Osage County657 | | |
| Ness County297Norton County1,100Osage County657 | | |
| Norton County 1,100 Osage County 657 | | |
| Osage County 657 | | |
| | | |
| | Osborne County | 121 |



Updated 12/11/2020

| | 222 |
|---------------------|---------|
| Ottawa County | 329 |
| Pawnee County | 847 |
| Phillips County | 519 |
| Pottawatomie County | 799 |
| Pratt County | 600 |
| Rawlins County | 220 |
| Reno County | 6,138 |
| Republic County | 436 |
| Rice County | 608 |
| Riley County | 3,133 |
| Rooks County | 410 |
| Rush County | 301 |
| Russell County | 634 |
| Saline County | 3,218 |
| Scott County | 441 |
| Sedgwick County | 32,709 |
| Seward County | 3,069 |
| Shawnee County | 9,623 |
| Sheridan County | 349 |
| Sherman County | 503 |
| Smith County | 178 |
| Stafford County | 242 |
| Stanton County | 154 |
| Stevens County | 437 |
| Sumner County | 1,060 |
| Thomas County | 787 |
| Trego County | 260 |
| Wabaunsee County | 348 |
| Wallace County | 147 |
| Washington County | 359 |
| Wichita County | 171 |
| Wilson County | 454 |
| Woodson County | 87 |
| Wyandotte County | 13,156 |
| Total | 185,294 |
| 1000 | 100,271 |



Updated 12/9/2020

- There were 179,803 cases from 105 counties with 1,941 deaths reported as of 9 a.m.
- There have been 5,654 of 85,005 cases that have been hospitalized.
- There have been 696,249 negative diagnostic tests conducted at KDHE and private labs.
- Age range is 0 years to 107 years (median 39 years)
- There have been 32,372 positive tests at KHEL and 121,187 at private labs.
- 92,466 cases are female and 84,793 are male and 2,544 unknown.

| Committee | Takal Casas |
|-------------------|-------------|
| County | Total Cases |
| Allen County | 466 |
| Anderson County | 437 |
| Atchison County | 1,012 |
| Barber County | 227 |
| Barton County | 1,859 |
| Bourbon County | 695 |
| Brown County | 882 |
| Butler County | 4,033 |
| Chase County | 179 |
| Chautauqua County | 108 |
| Cherokee County | 1,338 |
| Cheyenne County | 229 |
| Clark County | 164 |
| Clay County | 465 |
| Cloud County | 716 |
| Coffey County | 369 |
| Comanche County | 105 |
| Cowley County | 1,927 |
| Crawford County | 2,756 |
| Decatur County | 216 |
| Dickinson County | 863 |
| Doniphan County | 571 |
| Douglas County | 5,168 |
| Edwards County | 187 |
| Elk County | 66 |
| Ellis County | 2,778 |
| Ellsworth County | 860 |
| Finney County | 4,459 |
| Ford County | 4,864 |
| Franklin County | 1,310 |



1,301 **Geary County Gove County** 313 **Graham County** 184 **Grant County** 800 **Gray County** 432 **Greeley County** 89 270 **Greenwood County Hamilton County** 168 Harper County 356 2,095 **Harvey County Haskell County** 309 **Hodgeman County** 151 **Jackson County** 824 Jefferson County 871 Jewell County 103 31,155 **Johnson County Kearny County** 437 **Kingman County** 457 **Kiowa County** 122 **Labette County** 1,154 **Lane County** 95 Leavenworth County 4,269 **Lincoln County** 129 Linn County 371 Logan County 254 Lyon County 2,967 **Marion County** 489 Marshall County 507 McPherson County 1,726 Meade County 341 Miami County 1,296 Mitchell County 281 **Montgomery County** 1,402 **Morris County** 257 **Morton County** 164 Nemaha County 1,196

Neosho County
Ness County

Norton County

Osage County

Osborne County

834

296

638

114

1,093



Updated 12/9/2020

| Ottawa County | 304 |
|------------------------------|----------------|
| Pawnee County | 834 |
| Phillips County | 507 |
| Pottawatomie County | 776 |
| Pratt County | 578 |
| Rawlins County | 217 |
| Reno County | 5,931 |
| Republic County | 418 |
| Rice County | 573 |
| Riley County | 3,061 |
| Rooks County | 402 |
| Rush County | 298 |
| Russell County | 623 |
| | 3,082 |
| Saline County Scott County | 420 |
| | 31,748 |
| Sedgwick County | |
| Seward County Shawnee County | 2,966 9,281 |
| • | |
| Sheridan County | 337 |
| Sherman County | 499 |
| Smith County | 173 231 |
| Stafford County | |
| Stanton County | 154 |
| Stevens County | 434 |
| Sumner County | 1,019 765 |
| Thomas County | |
| Trego County | 255 |
| Wallage County | 343 |
| Wallace County | 146 |
| Washington County | 352 |
| Wichita County | 169 |
| Wilson County | 424 |
| Woodson County | 86 |
| Wyandotte County | 12,778 |
| Total | 179,803 |



Updated 12/7/2020

- There were 174,025 cases from 105 counties with 1,856 deaths reported as of 9 a.m.
- There have been 5,509 of 82,349 cases that have been hospitalized.
- There have been 687,299 negative diagnostic tests conducted at KDHE and private labs.
- Age range is 0 years to 107 years (median 39 years)
- There have been 31,746 positive tests at KHEL and 117,336 at private labs.
- 89,427 cases are female and 82,141 are male and 2,457 unknown.

| | T |
|-------------------|-------------|
| County | Total Cases |
| Allen County | 448 |
| Anderson County | 426 |
| Atchison County | 969 |
| Barber County | 211 |
| Barton County | 1,818 |
| Bourbon County | 663 |
| Brown County | 848 |
| Butler County | 3,884 |
| Chase County | 174 |
| Chautauqua County | 104 |
| Cherokee County | 1,250 |
| Cheyenne County | 226 |
| Clark County | 154 |
| Clay County | 445 |
| Cloud County | 686 |
| Coffey County | 350 |
| Comanche County | 94 |
| Cowley County | 1,832 |
| Crawford County | 2,665 |
| Decatur County | 207 |
| Dickinson County | 833 |
| Doniphan County | 556 |
| Douglas County | 5,045 |
| Edwards County | 181 |
| Elk County | 63 |
| Ellis County | 2,707 |
| Ellsworth County | 804 |
| Finney County | 4,360 |
| Ford County | 4,807 |
| Franklin County | 1,270 |



1,211 **Geary County Gove County** 312 **Graham County** 181 **Grant County** 774 **Gray County** 425 **Greeley County** 88 **Greenwood County** 251 **Hamilton County** 167 353 **Harper County Harvey County** 2,047 **Haskell County** 300 **Hodgeman County** 148 **Jackson County** 784 **Jefferson County** 841 Jewell County 90 **Johnson County** 30,199 **Kearny County** 427 **Kingman County** 438 Kiowa County 119 **Labette County** 1,046 Lane County 90 4,138 Leavenworth County **Lincoln County** 114 Linn County 353 **Logan County** 248 Lyon County 2,895 **Marion County** 465 **Marshall County** 494 McPherson County 1,665 **Meade County** 333 Miami County 1,229 Mitchell County 265 **Montgomery County** 1,316 **Morris County** 244 **Morton County** 144 Nemaha County 1,174 **Neosho County** 789 **Ness County** 295 **Norton County** 1,090 Osage County 614 Osborne County 111



Updated 12/7/2020

| Ottawa County | 293 |
|---------------------|--------|
| Pawnee County | 804 |
| Phillips County | 493 |
| Pottawatomie County | 754 |
| Pratt County | 560 |
| Rawlins County | 204 |
| Reno County | 5,740 |
| Republic County | 391 |
| Rice County | 553 |
| Riley County | 3,010 |
| Rooks County | 394 |
| Rush County | 286 |
| Russell County | 607 |
| Saline County | 2,905 |
| Scott County | 403 |
| Sedgwick County | 30,881 |
| Seward County | 2,854 |
| Shawnee County | 8,927 |
| Sheridan County | 333 |
| Sherman County | 488 |
| Smith County | 172 |
| Stafford County | 227 |
| Stanton County | 153 |
| Stevens County | 430 |
| Sumner County | 973 |
| Thomas County | 741 |
| Trego County | 245 |
| Wabaunsee County | 338 |
| Wallace County | 144 |
| Washington County | 344 |
| Wichita County | 166 |
| Wilson County | 377 |
| Woodson County | 81 |
| Wyandotte County | 12,407 |
| | 12,107 |



Updated 12/4/2020

- There were 168,295 cases from 105 counties with 1,786 deaths reported as of 9 a.m.
- There have been 5,417 of 80,471 cases that have been hospitalized.
- There have been 676,891 negative diagnostic tests conducted at KDHE and private labs.
- Age range is 0 years to 107 years (median 39 years)
- There have been 31,377 positive tests at KHEL and 112,908 at private labs.
- 86,438 cases are female and 79,434 are male and 2,423 unknown.

| Commerc | Total Casas |
|-------------------|-------------|
| County | Total Cases |
| Allen County | 433 |
| Anderson County | 417 |
| Atchison County | 933 |
| Barber County | 206 |
| Barton County | 1,782 |
| Bourbon County | 641 |
| Brown County | 822 |
| Butler County | 3,732 |
| Chase County | 166 |
| Chautauqua County | 102 |
| Cherokee County | 1,208 |
| Cheyenne County | 223 |
| Clark County | 148 |
| Clay County | 434 |
| Cloud County | 680 |
| Coffey County | 329 |
| Comanche County | 88 |
| Cowley County | 1,783 |
| Crawford County | 2,601 |
| Decatur County | 204 |
| Dickinson County | 802 |
| Doniphan County | 547 |
| Douglas County | 4,882 |
| Edwards County | 175 |
| Elk County | 63 |
| Ellis County | 2,630 |
| Ellsworth County | 780 |
| Finney County | 4,267 |
| Ford County | 4,747 |
| Franklin County | 1,178 |
| Geary County | 1,134 |



Updated 12/4/2020

| Graham County Grant County Gray County Greeley County Greeley County Greenwood County Hamilton County Harper County Harvey County Hodgeman County Jewell County Jewell County Kingman County Labette County Labette County Labette County Lane County Logan County Marshall County Marshall County Meade County Miami County Miami County Miami County Miami County Morris County Morris County Morris County Morris County Logan County Morris County Morris County Morris County Morris County Logan | Gove County | 309 |
|--|-------------------|-------|
| Grant County 416 Gray County 416 Greeley County 87 Greenwood County 165 Hamilton County 1,975 Harper County 1,975 Haskell County 145 Jackson County 762 Jefferson County 800 Jewell County 29,272 Kearny County 415 Kingman County 415 Kingman County 418 Kiowa County 418 Kiowa County 999 Lane County 85 Leavenworth County 4,001 Lincoln County 337 Logan County 247 Lyon County 449 Marshall County 486 McPherson County 486 McPherson County 1,580 Meade County 256 Montgomery County 1,269 Morris County 1,269 Morris County 1,269 Morris County 1,39 | | |
| Gray County Greeley County Greenwood County Hamilton County Harper County Harvey County Haskell County Hodgeman County Jackson County Jewell County Kingman County Labette County Labette County Lane County Lane County Lincoln County Lincoln County Logan County Logan County And County An | | |
| Greeley County Greenwood County Hamilton County Harper County Harvey County Haskell County Hodgeman County Jewell County Jewell County Kingman County Labette County Labette County Labette County Lane County Logan County Linc County Logan County Logan County Marshall County Marshall County Meade County Meade County Miami County Miami County Morris County Morris County Morris County Morton County Massall Massall Massall Morris County Morris County Morris County Massall Massall Massall Morris County Morris County Morris County Massall Massall Massall Morris County Morris County Morris County Morris County Massall Massall Massall Massall Morris County Morris County Morris County Morris County Morris County Massall Massall Massall Massall Massall Massall Massall Morris County Massall Massal | • | |
| Greenwood County Hamilton County Harper County Harvey County Haskell County Hodgeman County Jefferson County Jewell County Kingman County Labette County Lane County Lane County Lane County Linc County Linc County Lyon County Lyon County Marshall County Marshall County Meade County Meade County Midmi County Mitchell County Morris County Morris County Morris County Marshall County Morris County Morris County Morris County Morris County Marshall County Morris County Morris County Morris County Morris County Marshall County Morris County Morris County Morris County Morris County Morris County Masshall County Morris County Morris County Morris County Morris County Morris County Masshall County Marshall County Morris County Morris County Morris County Morris County Morris County Masshall County Marshall County Morris County Morris County Morris County Morris County Morris County Masshall County Marshall County Marshall County Morris County Morris County Morris County Marshall County Marshall County Marshall County Morris County Morris County Marshall County Mars | | |
| Hamilton County Harper County Harvey County Haskell County Hodgeman County Jefferson County Jefferson County Johnson County Kearny County Habette County Labette County Labette County Lane County Lincoln County Logan County Lyon County Marshall County Marshall County Meade County Miami County Michell County Morris County Morris County Morris County Marshall County Morris County Morris County Morris County Morris County Massall County Morris County Morris County Morris County Morris County Massall County Morris County Morris County Morris County Morris County Morris County Morris County Massall County Morris County Massall County Massall County Morris County Morris County Morris County Morris County Morris County Massall County Massall County Massall County Morris County Morris County Morris County Morris County Massall County | | |
| Harper County Harvey County Haskell County Hodgeman County Jefferson County Jefferson County Jewell County Kearny County Kingman County Labette County Lane County Lincoln County Lincoln County Logan County Logan County Marshall County Marshall County Meade County Mitchell County Morton County Massel Marshall County Morton | | |
| Harvey County Haskell County 293 Hodgeman County Jackson County Jefferson County Jewell County Jewell County Johnson County Kearny County Kingman County Labette County Labette County Lincoln County Lincoln County Lincoln County Logan County Ly Marion County Marshall County Meade County Miami County Miami County Miami County Mortin County Morris County Morton County More Morris County Massell County Massell County Morris County Morris County Morris County Massell County Massell County Massell County Morris County Morris County Morris County Morris County Massell County Massell County Morris County Morris County Morris County Morris County Massell County Massell County Massell County Morris County Morris County Morris County Morris County Morris County Morris County Massell Cou | - | |
| Haskell County Hodgeman County Jackson County Jefferson County Jewell County Jewell County Searny County Kearny County Kingman County Labette County Lane County Lane County Lincoln County Lincoln County Lincoln County Lyon County Marshall County Marshall County Meade County Mitchell County Morton County Morton County Morton County Masson Meade County Morton County Masson More More More More More More More More | | |
| Hodgeman County145Jackson County762Jefferson County800Jewell County88Johnson County29,272Kearny County415Kingman County418Kiowa County114Labette County999Lane County4,001Lincoln County107Linn County337Logan County247Lyon County2,812Marion County449Marshall County486McPherson County1,580Meade County324Miami County1,143Mitchell County256Montgomery County1,269Morris County220Morton County139 | | |
| Jackson County 762 Jefferson County 800 Jewell County 29,272 Kearny County 415 Kingman County 418 Kiowa County 114 Labette County 999 Lane County 4,001 Lincoln County 107 Linn County 107 Linn County 247 Lyon County 247 Lyon County 449 Marshall County 486 McPherson County 1,580 Meade County 324 Miami County 1,143 Mitchell County 256 Montgomery County 120 Morton County 1,269 Morton County 120 | · | |
| Jefferson County800Jewell County88Johnson County29,272Kearny County415Kingman County418Kiowa County114Labette County999Lane County4,001Lincoln County107Linn County337Logan County247Lyon County2,812Marion County449Marshall County486McPherson County1,580Meade County324Miami County1,143Mitchell County256Montgomery County1,269Morris County220Morton County139 | | |
| Jewell County88Johnson County29,272Kearny County415Kingman County418Kiowa County114Labette County999Lane County4,001Lincoln County107Linn County247Lyon County247Lyon County449Marion County486McPherson County1,580Meade County324Miami County1,143Mitchell County256Montgomery County1,269Morris County220Morton County139 | | |
| Johnson County Kearny County Kingman County A18 Kiowa County Labette County Lane County Lincoln County Lincoln County Linn County Logan County Lyon County Marshall County Marshall County Marede County Miami County Miami County Mitchell County Morton County Morton County Masshall County Morton County Morton County Morton County Masshall County Massh | | |
| Kearny County415Kingman County418Kiowa County114Labette County999Lane County85Leavenworth County107Lincoln County107Linn County247Lyon County247Marion County449Marshall County486McPherson County1,580Meade County324Miami County1,143Mitchell County256Montgomery County1,269Morris County220Morton County139 | • | |
| Kingman County Kiowa County 114 Labette County 1299 Lane County Leavenworth County 107 Lincoln County 107 Linn County 247 Lyon County Marshall County 449 Marshall County 486 McPherson County 1,580 Meade County 324 Miami County 324 Mitchell County 326 Montgomery County 1,269 Morris County 139 | · · | |
| Kiowa County Labette County 999 Lane County 85 Leavenworth County 107 Lincoln County 247 Lyon County Marion County 449 Marshall County 486 McPherson County Meade County Miami County 1,143 Mitchell County Morton County 1,269 Morton County 139 | • | |
| Labette County 85 Leavenworth County 4,001 Lincoln County 107 Linn County 247 Logan County 247 Lyon County 449 Marshall County 486 McPherson County 1,580 Meade County 324 Miami County 1,143 Mitchell County 256 Montgomery County 1,269 Morris County 220 Morton County 139 | | |
| Lane County 85 Leavenworth County 4,001 Lincoln County 107 Linn County 337 Logan County 2,812 Marion County 449 Marshall County 486 McPherson County 1,580 Meade County 324 Miami County 1,143 Mitchell County 256 Montgomery County 1,269 Morris County 220 Morton County 139 | | |
| Leavenworth County4,001Lincoln County107Linn County337Logan County247Lyon County2,812Marion County449Marshall County486McPherson County1,580Meade County324Miami County1,143Mitchell County256Montgomery County1,269Morris County220Morton County139 | • | |
| Lincoln County107Linn County337Logan County247Lyon County2,812Marion County449Marshall County486McPherson County1,580Meade County324Miami County1,143Mitchell County256Montgomery County1,269Morris County220Morton County139 | | |
| Linn County337Logan County247Lyon County2,812Marion County449Marshall County486McPherson County1,580Meade County324Miami County1,143Mitchell County256Montgomery County1,269Morris County220Morton County139 | | |
| Logan County 247 Lyon County 2,812 Marion County 449 Marshall County 486 McPherson County 1,580 Meade County 324 Miami County 1,143 Mitchell County 256 Montgomery County 1,269 Morris County 220 Morton County 139 | Lincoln County | |
| Lyon County 2,812 Marion County 449 Marshall County 486 McPherson County 1,580 Meade County 324 Miami County 1,143 Mitchell County 256 Montgomery County 1,269 Morris County 220 Morton County 139 | Linn County | |
| Marion County449Marshall County486McPherson County1,580Meade County324Miami County1,143Mitchell County256Montgomery County1,269Morris County220Morton County139 | Logan County | |
| Marshall County486McPherson County1,580Meade County324Miami County1,143Mitchell County256Montgomery County1,269Morris County220Morton County139 | Lyon County | 2,812 |
| McPherson County1,580Meade County324Miami County1,143Mitchell County256Montgomery County1,269Morris County220Morton County139 | Marion County | 449 |
| Meade County324Miami County1,143Mitchell County256Montgomery County1,269Morris County220Morton County139 | Marshall County | 486 |
| Miami County1,143Mitchell County256Montgomery County1,269Morris County220Morton County139 | McPherson County | 1,580 |
| Mitchell County256Montgomery County1,269Morris County220Morton County139 | Meade County | 324 |
| Montgomery County1,269Morris County220Morton County139 | Miami County | 1,143 |
| Morris County220Morton County139 | Mitchell County | 256 |
| Morris County220Morton County139 | Montgomery County | 1,269 |
| Morton County 139 | | |
| | Morton County | |
| Nemaha County 1,154 | Nemaha County | 1,154 |
| Neosho County 762 | | |
| Ness County 290 | | |
| Norton County 1,089 | | |
| Osage County 579 | | · |
| Osborne County 104 | | |
| Ottawa County 279 | - | |



Updated 12/4/2020

| Pawnee County | 742 |
|---------------------|---------|
| Phillips County | 484 |
| Pottawatomie County | 725 |
| Pratt County | 538 |
| Rawlins County | 193 |
| Reno County | 5,541 |
| Republic County | 383 |
| Rice County | 531 |
| Riley County | 2,858 |
| Rooks County | 383 |
| Rush County | 284 |
| Russell County | 596 |
| Saline County | 2,770 |
| Scott County | 391 |
| Sedgwick County | 29,764 |
| Seward County | 2,789 |
| Shawnee County | 8,568 |
| Sheridan County | 330 |
| Sherman County | 480 |
| Smith County | 161 |
| Stafford County | 225 |
| Stanton County | 152 |
| Stevens County | 421 |
| Sumner County | 914 |
| Thomas County | 720 |
| Trego County | 238 |
| Wabaunsee County | 330 |
| Wallace County | 139 |
| Washington County | 338 |
| Wichita County | 162 |
| Wilson County | 358 |
| Woodson County | 78 |
| Wyandotte County | 12,096 |
| Total | 168,295 |



Updated 12/2/2020

- There were 162,446 cases from 105 counties with 1,679 deaths reported as of 9 a.m.
- There have been 5,290 of 77,659 cases that have been hospitalized.
- There have been 669,121 negative diagnostic tests conducted at KDHE and private labs.
- Age range is 0 years to 107 years (median 39 years)
- There have been 30,690 positive tests at KHEL and 108,778 at private labs.
- 83,093 cases are female and 76,606 are male and 2,362 unknown.

| County | Total Cases |
|-------------------|-------------|
| Allen County | 402 |
| Anderson County | 402 |
| Atchison County | 908 |
| Barber County | 201 |
| Barton County | 1,742 |
| Bourbon County | 609 |
| Brown County | 795 |
| Butler County | 3,559 |
| Chase County | 163 |
| Chautauqua County | 94 |
| Cherokee County | 1,176 |
| Cheyenne County | 218 |
| Clark County | 145 |
| Clay County | 423 |
| Cloud County | 641 |
| Coffey County | 323 |
| Comanche County | 85 |
| Cowley County | 1,684 |
| Crawford County | 2,507 |
| Decatur County | 201 |
| Dickinson County | 771 |
| Doniphan County | 534 |
| Douglas County | 4,737 |
| Edwards County | 165 |
| Elk County | 62 |
| Ellis County | 2,484 |
| Ellsworth County | 728 |
| Finney County | 4,191 |
| Ford County | 4,693 |
| Franklin County | 1,142 |
| Geary County | 1,044 |



Updated 12/2/2020

| Gove County | 308 |
|------------------------------|--------|
| Graham County | 163 |
| Grant County | 729 |
| Gray County | 409 |
| Greeley County | 86 |
| Greenwood County | 201 |
| Hamilton County | 161 |
| Harper County | 324 |
| Harvey County | 1,911 |
| Haskell County | 284 |
| Hodgeman County | 143 |
| Jackson County | 735 |
| Jefferson County | 758 |
| Jewell County | 84 |
| • | 28,078 |
| Johnson County Kearny County | 400 |
| | 400 |
| Kingman County | 111 |
| Kiowa County | |
| Labette County | 948 |
| Lane County | 83 |
| Leavenworth County | 3,895 |
| Lincoln County | 94 |
| Linn County | 324 |
| Logan County | 241 |
| Lyon County | 2,725 |
| Marion County | 435 |
| Marshall County | 469 |
| McPherson County | 1,495 |
| Meade County | 320 |
| Miami County | 1,091 |
| Mitchell County | 229 |
| Montgomery County | 1,225 |
| Morris County | 191 |
| Morton County | 138 |
| Nemaha County | 1,107 |
| Neosho County | 730 |
| Ness County | 281 |
| Norton County | 1,066 |
| Osage County | 553 |
| Osborne County | 98 |
| Ottawa County | 264 |



Updated 12/2/2020

| Pawnee County | 717 |
|---------------------|---------|
| Phillips County | 467 |
| Pottawatomie County | 703 |
| Pratt County | 513 |
| Rawlins County | 190 |
| Reno County | 5,316 |
| Republic County | 367 |
| Rice County | 493 |
| Riley County | 2,807 |
| Rooks County | 368 |
| Rush County | 272 |
| Russell County | 573 |
| Saline County | 2,611 |
| Scott County | 374 |
| Sedgwick County | 28,617 |
| Seward County | 2,736 |
| Shawnee County | 8,179 |
| Sheridan County | 325 |
| Sherman County | 463 |
| Smith County | 157 |
| Stafford County | 219 |
| Stanton County | 150 |
| Stevens County | 412 |
| Sumner County | 858 |
| Thomas County | 703 |
| Trego County | 232 |
| Wabaunsee County | 315 |
| Wallace County | 137 |
| Washington County | 327 |
| Wichita County | 156 |
| Wilson County | 335 |
| Woodson County | 70 |
| Wyandotte County | 11,781 |
| Total | 162,061 |



Updated 11/30/2020

- There were 157,446 cases from 105 counties with 1,560 deaths reported as of 9 a.m.
- There have been 5,105 of 74,874 cases that have been hospitalized.
- There have been 665,438 negative diagnostic tests conducted at KDHE and private labs.
- Age range is 0 years to 107 years (median 39 years)
- There have been 30,268 positive tests at KHEL and 106,168 at private labs.
- 80,610 cases are female and 74,514 are male and 2,322 unknown.

| Committee | Tatal Casas |
|-------------------|-------------|
| County | Total Cases |
| Allen County | 374 |
| Anderson County | 385 |
| Atchison County | 873 |
| Barber County | 197 |
| Barton County | 1,706 |
| Bourbon County | 564 |
| Brown County | 760 |
| Butler County | 3,468 |
| Chase County | 163 |
| Chautauqua County | 81 |
| Cherokee County | 1,130 |
| Cheyenne County | 208 |
| Clark County | 140 |
| Clay County | 418 |
| Cloud County | 613 |
| Coffey County | 309 |
| Comanche County | 76 |
| Cowley County | 1,631 |
| Crawford County | 2,427 |
| Decatur County | 201 |
| Dickinson County | 731 |
| Doniphan County | 516 |
| Douglas County | 4,653 |
| Edwards County | 158 |
| Elk County | 58 |
| Ellis County | 2,404 |
| Ellsworth County | 711 |
| Finney County | 4,111 |
| Ford County | 4,650 |
| Franklin County | 1,113 |
| Geary County | 992 |



Updated 11/30/2020

| Gove County | 301 |
|--------------------|--------|
| Graham County | 163 |
| Grant County | 695 |
| Gray County | 401 |
| Greeley County | 88 |
| Greenwood County | 182 |
| Hamilton County | 159 |
| Harper County | 320 |
| Harvey County | 1,842 |
| Haskell County | 264 |
| Hodgeman County | 140 |
| Jackson County | 697 |
| Jefferson County | 729 |
| | |
| Jewell County | 74 |
| Johnson County | 27,420 |
| Kearny County | 369 |
| Kingman County | 388 |
| Kiowa County | 108 |
| Labette County | 875 |
| Lane County | 77 |
| Leavenworth County | 3,817 |
| Lincoln County | 90 |
| Linn County | 308 |
| Logan County | 226 |
| Lyon County | 2,657 |
| Marion County | 430 |
| Marshall County | 455 |
| McPherson County | 1,447 |
| Meade County | 308 |
| Miami County | 1,073 |
| Mitchell County | 213 |
| Montgomery County | 1,158 |
| Morris County | 173 |
| Morton County | 123 |
| Nemaha County | 1,046 |
| Neosho County | 690 |
| Ness County | 271 |
| Norton County | 1,058 |
| Osage County | 535 |
| Osborne County | 91 |
| Ottawa County | 250 |



Updated 11/30/2020

| Pawnee County | 675 |
|---------------------|---------|
| Phillips County | 435 |
| Pottawatomie County | 691 |
| Pratt County | 500 |
| | |
| Rawlins County | 180 |
| Reno County | 5,137 |
| Republic County | 335 |
| Rice County | 468 |
| Riley County | 2,791 |
| Rooks County | 364 |
| Rush County | 264 |
| Russell County | 537 |
| Saline County | 2,503 |
| Scott County | 352 |
| Sedgwick County | 27,966 |
| Seward County | 2,682 |
| Shawnee County | 7,855 |
| Sheridan County | 320 |
| Sherman County | 451 |
| Smith County | 144 |
| Stafford County | 209 |
| Stanton County | 148 |
| Stevens County | 408 |
| Sumner County | 824 |
| Thomas County | 655 |
| Trego County | 212 |
| Wabaunsee County | 308 |
| Wallace County | 137 |
| Washington County | 322 |
| Wichita County | 146 |
| Wilson County | 298 |
| Woodson County | 69 |
| Wyandotte County | 11,528 |
| Total | 157,446 |
| 1 otal | 137,770 |



Updated 11/27/2020

- There were 153,021 cases from 105 counties with 1,529 deaths reported as of 9 a.m.
- There have been 5,018 of 73,251 cases that have been hospitalized.
- There have been 659,403 negative diagnostic tests conducted at KDHE and private labs.
- Age range is 0 years to 107 years (median 39 years)
- There have been 30,003 positive tests at KHEL and 102,782 at private labs.
- 78,198 cases are female and 72,532 are male and 2,291 unknown.

| | m . 10 |
|-------------------|-------------|
| County | Total Cases |
| Allen County | 348 |
| Anderson County | 375 |
| Atchison County | 850 |
| Barber County | 192 |
| Barton County | 1,652 |
| Bourbon County | 543 |
| Brown County | 725 |
| Butler County | 3,354 |
| Chase County | 160 |
| Chautauqua County | 81 |
| Cherokee County | 1,114 |
| Cheyenne County | 207 |
| Clark County | 130 |
| Clay County | 413 |
| Cloud County | 591 |
| Coffey County | 301 |
| Comanche County | 71 |
| Cowley County | 1,579 |
| Crawford County | 2,350 |
| Decatur County | 198 |
| Dickinson County | 719 |
| Doniphan County | 503 |
| Douglas County | 4,542 |
| Edwards County | 155 |
| Elk County | 54 |
| Ellis County | 2,347 |
| Ellsworth County | 697 |
| Finney County | 4,036 |
| Ford County | 4,598 |



Updated 11/27/2020

| Franklin County | 1,091 |
|--------------------|--------|
| Geary County | 962 |
| Gove County | 297 |
| Graham County | 155 |
| Grant County | 676 |
| Gray County | 398 |
| Greeley County | 85 |
| Greenwood County | 168 |
| Hamilton County | 148 |
| Harper County | 313 |
| Harvey County | 1,796 |
| Haskell County | 262 |
| Hodgeman County | 135 |
| Jackson County | 682 |
| Jefferson County | 703 |
| Jewell County | 67 |
| Johnson County | 26,731 |
| Kearny County | 363 |
| Kingman County | 368 |
| Kiowa County | 106 |
| Labette County | 847 |
| Lane County | 76 |
| Leavenworth County | 3,729 |
| Lincoln County | 78 |
| Linn County | 295 |
| Logan County | 227 |
| Lyon County | 2,598 |
| Marion County | 419 |
| Marshall County | 449 |
| McPherson County | 1,380 |
| Meade County | 303 |
| Miami County | 1,013 |
| Mitchell County | 195 |
| Montgomery County | 1,128 |
| Morris County | 166 |
| Morton County | 115 |
| Nemaha County | 1,012 |
| Neosho County | 667 |
| Ness County | 269 |
| Norton County | 1,048 |
| Osage County | 514 |



Updated 11/27/2020

| Osborne County | 84 |
|---------------------|---------|
| Ottawa County | 242 |
| Pawnee County | 660 |
| Phillips County | 425 |
| Pottawatomie County | 676 |
| Pratt County | 484 |
| Rawlins County | 177 |
| Reno County | 4,872 |
| Republic County | 318 |
| Rice County | 447 |
| Riley County | 2,747 |
| Rooks County | 347 |
| Rush County | 251 |
| Russell County | 529 |
| Saline County | 2,360 |
| Scott County | 346 |
| Sedgwick County | 27,049 |
| Seward County | 2,611 |
| Shawnee County | 7,546 |
| Sheridan County | 314 |
| Sherman County | 443 |
| Smith County | 139 |
| Stafford County | 205 |
| Stanton County | 145 |
| Stevens County | 401 |
| Sumner County | 774 |
| Thomas County | 641 |
| Trego County | 208 |
| Wabaunsee County | 299 |
| Wallace County | 136 |
| Washington County | 318 |
| Wichita County | 144 |
| Wilson County | 287 |
| Woodson County | 65 |
| Wyandotte County | 11,412 |
| Total | 153,021 |



Updated 11/25/2020

- There were 147,797 cases from 105 counties with 1,503 deaths reported as of 9 a.m.
- There have been 4,921 of 71,946 cases that have been hospitalized.
- There have been 651,388 negative diagnostic tests conducted at KDHE and private labs.
- Age range is 0 years to 107 years (median 38 years)
- There have been 28,910 positive tests at KHEL and 99,239 at private labs.
- 75,413 cases are female and 70,160 are male and 2,224 unknown.

| | m . 10 |
|-------------------|-------------|
| County | Total Cases |
| Allen County | 332 |
| Anderson County | 370 |
| Atchison County | 831 |
| Barber County | 188 |
| Barton County | 1,600 |
| Bourbon County | 520 |
| Brown County | 697 |
| Butler County | 3,169 |
| Chase County | 154 |
| Chautauqua County | 79 |
| Cherokee County | 1,093 |
| Cheyenne County | 206 |
| Clark County | 123 |
| Clay County | 388 |
| Cloud County | 562 |
| Coffey County | 294 |
| Comanche County | 62 |
| Cowley County | 1,492 |
| Crawford County | 2,290 |
| Decatur County | 196 |
| Dickinson County | 698 |
| Doniphan County | 455 |
| Douglas County | 4,410 |
| Edwards County | 149 |
| Elk County | 51 |
| Ellis County | 2,294 |
| Ellsworth County | 626 |
| Finney County | 3,935 |
| Ford County | 4,552 |



Updated 11/25/2020

| Franklin County | 1,043 |
|--------------------|--------|
| Geary County | 880 |
| Gove County | 294 |
| Graham County | 142 |
| Grant County | 655 |
| Gray County | 387 |
| Greeley County | 85 |
| Greenwood County | 165 |
| Hamilton County | 145 |
| Harper County | 297 |
| Harvey County | 1,730 |
| Haskell County | 254 |
| Hodgeman County | 135 |
| Jackson County | 653 |
| Jefferson County | 680 |
| Jewell County | 59 |
| Johnson County | 25,931 |
| Kearny County | 348 |
| Kingman County | 350 |
| Kiowa County | 106 |
| Labette County | 818 |
| Lane County | 72 |
| Leavenworth County | 3,612 |
| Lincoln County | 67 |
| Linn County | 273 |
| Logan County | 222 |
| Lyon County | 2,514 |
| Marion County | 403 |
| Marshall County | 431 |
| McPherson County | 1,321 |
| Meade County | 298 |
| Miami County | 970 |
| Mitchell County | 187 |
| Montgomery County | 1,092 |
| Morris County | 158 |
| Morton County | 114 |
| Nemaha County | 976 |
| Neosho County | 643 |
| Ness County | 264 |
| Norton County | 1,030 |
| Osage County | 485 |



Updated 11/25/2020

| Osborne County | 78 |
|---------------------|---------|
| Ottawa County | 225 |
| Pawnee County | 621 |
| Phillips County | 410 |
| Pottawatomie County | 665 |
| Pratt County | 473 |
| Rawlins County | 174 |
| Reno County | 4,677 |
| Republic County | 289 |
| Rice County | 413 |
| Riley County | 2,695 |
| Rooks County | 319 |
| Rush County | 230 |
| Russell County | 502 |
| Saline County | 2,221 |
| Scott County | 336 |
| Sedgwick County | 26,095 |
| Seward County | 2,553 |
| Shawnee County | 7,150 |
| Sheridan County | 311 |
| Sherman County | 426 |
| Smith County | 132 |
| Stafford County | 201 |
| Stanton County | 145 |
| Stevens County | 396 |
| Sumner County | 740 |
| Thomas County | 626 |
| Trego County | 205 |
| Wabaunsee County | 295 |
| Wallace County | 137 |
| Washington County | 303 |
| Wichita County | 137 |
| Wilson County | 272 |
| Woodson County | 63 |
| Wyandotte County | 11,177 |
| Total | 147,797 |



Updated 11/23/2020

- There were 142,059 cases from 105 counties with 1,456 deaths reported as of 9 a.m.
- There have been 4,777 of 69,116 cases that have been hospitalized.
- There have been 642,229 negative diagnostic tests conducted at KDHE and private labs.
- Age range is 0 years to 107 years (median 38 years)
- There have been 28,297 positive tests at KHEL and 95,522 at private labs.
- 72,399 cases are female and 67,529 are male and 2,131 unknown.

| Commter | Total Casas |
|-------------------|-------------|
| County | Total Cases |
| Allen County | 313 |
| Anderson County | 360 |
| Atchison County | 799 |
| Barber County | 182 |
| Barton County | 1,530 |
| Bourbon County | 495 |
| Brown County | 660 |
| Butler County | 3,011 |
| Chase County | 151 |
| Chautauqua County | 71 |
| Cherokee County | 1,056 |
| Cheyenne County | 202 |
| Clark County | 109 |
| Clay County | 370 |
| Cloud County | 556 |
| Coffey County | 284 |
| Comanche County | 47 |
| Cowley County | 1,384 |
| Crawford County | 2,175 |
| Decatur County | 194 |
| Dickinson County | 661 |
| Doniphan County | 434 |
| Douglas County | 4,223 |
| Edwards County | 141 |
| Elk County | 47 |
| Ellis County | 2,212 |
| Ellsworth County | 607 |
| Finney County | 3,837 |
| Ford County | 4,496 |
| Franklin County | 1,013 |
| Geary County | 838 |



Updated 11/23/2020

| Gove County | 278 |
|--------------------|--------|
| Graham County | 136 |
| Grant County | 627 |
| Gray County | 374 |
| Greeley County | 83 |
| Greenwood County | 152 |
| Hamilton County | 141 |
| Harper County | 292 |
| Harvey County | 1,643 |
| Haskell County | 243 |
| Hodgeman County | 130 |
| Jackson County | 629 |
| Jefferson County | 647 |
| Jewell County | 57 |
| Johnson County | 25,025 |
| Kearny County | 327 |
| Kingman County | 324 |
| Kiowa County | 103 |
| Labette County | 785 |
| Lane County | 71 |
| Leavenworth County | 3,503 |
| Lincoln County | 63 |
| Linn County | 258 |
| Logan County | 214 |
| Lyon County | 2,407 |
| Marion County | 388 |
| Marshall County | 381 |
| McPherson County | 1,249 |
| Meade County | 285 |
| Miami County | 923 |
| Mitchell County | 173 |
| Montgomery County | 1,029 |
| Morris County | 151 |
| Morton County | 96 |
| Nemaha County | 926 |
| Neosho County | 612 |
| Ness County | 248 |
| Norton County | 1,025 |
| Osage County | 470 |
| Osborne County | 71 |
| Ottawa County | 211 |



Updated 11/23/2020

| Pawnee County | 610 |
|---------------------|---------|
| Phillips County | 373 |
| Pottawatomie County | 649 |
| Pratt County | 454 |
| Rawlins County | 170 |
| Reno County | 4,356 |
| Republic County | 268 |
| Rice County | 376 |
| Riley County | 2,618 |
| Rooks County | 311 |
| Rush County | 203 |
| Russell County | 467 |
| Saline County | 2,079 |
| Scott County | 315 |
| Sedgwick County | 25,157 |
| Seward County | 2,486 |
| Shawnee County | 6,862 |
| Sheridan County | 298 |
| Sherman County | 407 |
| Smith County | 122 |
| Stafford County | 184 |
| Stanton County | 132 |
| Stevens County | 388 |
| Sumner County | 695 |
| Thomas County | 611 |
| Trego County | 193 |
| Wabaunsee County | 293 |
| Wallace County | 135 |
| Washington County | 286 |
| Wichita County | 125 |
| Wilson County | 247 |
| Woodson County | 57 |
| Wyandotte County | 10,924 |
| Total | 142,059 |



Updated 11/20/2020

- There were 134,533 cases from 105 counties with 1,410 deaths reported as of 9 a.m.
- There have been 4,682 of 67,024 cases that have been hospitalized.
- There have been 629,360 negative diagnostic tests conducted at KDHE and private labs.
- Age range is 0 years to 107 years (median 38 years)
- There have been 26,899 positive tests at KHEL and 90,347 at private labs.
- 68,368 cases are female and 64,114 are male and 2,051 unknown.

| Commter | Total Casas |
|-------------------|-------------|
| County | Total Cases |
| Allen County | 298 |
| Anderson County | 343 |
| Atchison County | 775 |
| Barber County | 171 |
| Barton County | 1,455 |
| Bourbon County | 463 |
| Brown County | 606 |
| Butler County | 2,790 |
| Chase County | 145 |
| Chautauqua County | 63 |
| Cherokee County | 1,023 |
| Cheyenne County | 199 |
| Clark County | 100 |
| Clay County | 362 |
| Cloud County | 498 |
| Coffey County | 273 |
| Comanche County | 41 |
| Cowley County | 1,267 |
| Crawford County | 2,103 |
| Decatur County | 189 |
| Dickinson County | 645 |
| Doniphan County | 391 |
| Douglas County | 4,004 |
| Edwards County | 138 |
| Elk County | 40 |
| Ellis County | 2,129 |
| Ellsworth County | 539 |
| Finney County | 3,699 |
| Ford County | 4,421 |
| Franklin County | 942 |
| Geary County | 773 |



Updated 11/20/2020

| Gove County | 272 |
|--------------------|--------|
| Graham County | 125 |
| Grant County | 600 |
| Gray County | 353 |
| Greeley County | 83 |
| Greenwood County | 144 |
| Hamilton County | 128 |
| Harper County | 265 |
| Harvey County | 1,553 |
| Haskell County | 235 |
| Hodgeman County | 124 |
| Jackson County | 573 |
| Jefferson County | 601 |
| Jewell County | 51 |
| Johnson County | 23,891 |
| Kearny County | 304 |
| Kingman County | 302 |
| Kiowa County | 100 |
| Labette County | 734 |
| Lane County | 67 |
| Leavenworth County | 3,408 |
| Lincoln County | 52 |
| Linn County | 248 |
| Logan County | 207 |
| Lyon County | 2,230 |
| Marion County | 373 |
| Marshall County | 362 |
| McPherson County | 1,157 |
| Meade County | 280 |
| Miami County | 866 |
| Mitchell County | 154 |
| Montgomery County | 969 |
| Morris County | 145 |
| Morton County | 94 |
| Nemaha County | 873 |
| Neosho County | 592 |
| Ness County | 231 |
| Norton County | 1,009 |
| Osage County | 425 |
| Osborne County | 66 |
| Ottawa County | 192 |



Updated 11/20/2020

| Pawnee County | 591 |
|---------------------|---------|
| Phillips County | 356 |
| Pottawatomie County | 613 |
| | 437 |
| Pratt County | |
| Rawlins County | 160 |
| Reno County | 4,125 |
| Republic County | 244 |
| Rice County | 333 |
| Riley County | 2,446 |
| Rooks County | 279 |
| Rush County | 181 |
| Russell County | 433 |
| Saline County | 1,940 |
| Scott County | 302 |
| Sedgwick County | 23,476 |
| Seward County | 2,418 |
| Shawnee County | 6,381 |
| Sheridan County | 288 |
| Sherman County | 392 |
| Smith County | 108 |
| Stafford County | 177 |
| Stanton County | 132 |
| Stevens County | 364 |
| Sumner County | 658 |
| Thomas County | 577 |
| Trego County | 184 |
| Wabaunsee County | 278 |
| Wallace County | 133 |
| Washington County | 264 |
| Wichita County | 116 |
| Wilson County | 233 |
| Woodson County | 56 |
| Wyandotte County | 10,535 |
| Total | 134,533 |
| 1000 | IUT,UUU |



Updated 11/18/2020

- There were 128,594 cases from 105 counties with 1,326 deaths reported as of 9 a.m.
- There have been 4,561 of 64,692 cases that have been hospitalized.
- There have been 619,667 negative diagnostic tests conducted at KDHE and private labs.
- Age range is 0 years to 107 years (median 38 years)
- There have been 26,150 positive tests at KHEL and 86,311 at private labs.
- 65,096 cases are female and 61,500 are male and 1,998 unknown.

| County | Total Cases |
|-------------------|-------------|
| Allen County | 283 |
| Anderson County | 329 |
| Atchison County | 736 |
| Barber County | 164 |
| Barton County | 1,372 |
| Bourbon County | 438 |
| Brown County | 554 |
| Butler County | 2,654 |
| Chase County | 138 |
| Chautauqua County | 54 |
| Cherokee County | 986 |
| Cheyenne County | 189 |
| Clark County | 95 |
| Clay County | 339 |
| Cloud County | 469 |
| Coffey County | 258 |
| Comanche County | 35 |
| Cowley County | 1,198 |
| Crawford County | 2,026 |
| Decatur County | 189 |
| Dickinson County | 634 |
| Doniphan County | 363 |
| Douglas County | 3,860 |
| Edwards County | 129 |
| Elk County | 36 |
| Ellis County | 1,981 |
| Ellsworth County | 523 |
| Finney County | 3,599 |
| Ford County | 4,336 |
| Franklin County | 919 |
| Geary County | 748 |



Gove County 260 **Graham County** 117 **Grant County** 584 **Gray County** 340 **Greeley County** 79 **Greenwood County** 135 Hamilton County 115 259 **Harper County Harvey County** 1,482 Haskell County 229 **Hodgeman County** 118 **Jackson County** 539 Jefferson County 568 Jewell County 42 Johnson County 22,826 **Kearny County** 280 **Kingman County** 268 **Kiowa County** 92 **Labette County** 721 Lane County 55 Leavenworth County 3,297 **Lincoln County** 44 **Linn County** 237 Logan County 199 **Lyon County** 2,118 **Marion County** 357 Marshall County 321 McPherson County 1,063 **Meade County** 261 Miami County 823 Mitchell County 126 **Montgomery County** 940 Morris County 143 **Morton County** 93 Nemaha County 826 **Neosho County** 558 **Ness County** 217 **Norton County** 990 Osage County 390 Osborne County 56 **Ottawa County** 184



| Pawnee County | 549 |
|---------------------|---------|
| Phillips County | 338 |
| Pottawatomie County | 590 |
| Pratt County | 410 |
| Rawlins County | 159 |
| Reno County | 3,969 |
| Republic County | 207 |
| Rice County | 314 |
| Riley County | 2,356 |
| Rooks County | 212 |
| Rush County | 166 |
| Russell County | 391 |
| Saline County | 1,826 |
| Scott County | 285 |
| Sedgwick County | 22,390 |
| Seward County | 2,366 |
| Shawnee County | 6,097 |
| Sheridan County | 283 |
| Sherman County | 371 |
| Smith County | 95 |
| Stafford County | 168 |
| Stanton County | 125 |
| Stevens County | 350 |
| Sumner County | 627 |
| Thomas County | 545 |
| Trego County | 175 |
| Wabaunsee County | 266 |
| Wallace County | 128 |
| Washington County | 239 |
| Wichita County | 104 |
| Wilson County | 219 |
| Woodson County | 53 |
| Wyandotte County | 10,235 |
| Total | 128,594 |



Updated 11/16/2020

- There were 122,741 cases from 105 counties with 1,266 deaths reported as of 9 a.m.
- There have been 4,431 of 62,394 cases that have been hospitalized.
- There have been 611,015 negative diagnostic tests conducted at KDHE and private labs.
- Age range is 0 years to 107 years (median 38 years)
- There have been 25,420 positive tests at KHEL and 82,604 at private labs.
- 61,905 cases are female and 58,879 are male and 1,957 unknown.

| | m . 10 |
|-------------------|-------------|
| County | Total Cases |
| Allen County | 256 |
| Anderson County | 323 |
| Atchison County | 712 |
| Barber County | 158 |
| Barton County | 1,285 |
| Bourbon County | 395 |
| Brown County | 506 |
| Butler County | 2,535 |
| Chase County | 134 |
| Chautauqua County | 45 |
| Cherokee County | 931 |
| Cheyenne County | 183 |
| Clark County | 91 |
| Clay County | 298 |
| Cloud County | 439 |
| Coffey County | 251 |
| Comanche County | 31 |
| Cowley County | 1,104 |
| Crawford County | 1,944 |
| Decatur County | 188 |
| Dickinson County | 596 |
| Doniphan County | 344 |
| Douglas County | 3,712 |
| Edwards County | 123 |
| Elk County | 33 |
| Ellis County | 1,908 |
| Ellsworth County | 502 |
| Finney County | 3,498 |
| Ford County | 4,225 |



| Franklin County | 887 |
|--------------------|--------|
| Geary County | 726 |
| Gove County | 251 |
| Graham County | 113 |
| Grant County | 566 |
| Gray County | 313 |
| Greeley County | 69 |
| Greenwood County | 134 |
| Hamilton County | 101 |
| Harper County | 233 |
| Harvey County | 1,373 |
| Haskell County | 223 |
| Hodgeman County | 112 |
| Jackson County | 515 |
| Jefferson County | 525 |
| Jewell County | 39 |
| Johnson County | 21,981 |
| Kearny County | 244 |
| Kingman County | 254 |
| Kiowa County | 89 |
| Labette County | 672 |
| Lane County | 52 |
| Leavenworth County | 3,208 |
| Lincoln County | 39 |
| Linn County | 217 |
| Logan County | 193 |
| Lyon County | 1,977 |
| Marion County | 334 |
| Marshall County | 290 |
| McPherson County | 993 |
| Meade County | 229 |
| Miami County | 786 |
| Mitchell County | 108 |
| Montgomery County | 879 |
| Morris County | 136 |
| Morton County | 86 |
| Nemaha County | 767 |
| Neosho County | 521 |
| Ness County | 204 |
| Norton County | 977 |
| Osage County | 361 |



| Osborne County | 48 |
|---------------------|---------|
| Ottawa County | 169 |
| Pawnee County | 528 |
| Phillips County | 323 |
| Pottawatomie County | 574 |
| Pratt County | 379 |
| Rawlins County | 158 |
| Reno County | 3,682 |
| Republic County | 181 |
| Rice County | 284 |
| Riley County | 2,291 |
| Rooks County | 206 |
| Rush County | 156 |
| Russell County | 351 |
| Saline County | 1,697 |
| Scott County | 270 |
| Sedgwick County | 21,255 |
| Seward County | 2,335 |
| Shawnee County | 5,792 |
| Sheridan County | 274 |
| Sherman County | 356 |
| Smith County | 86 |
| Stafford County | 156 |
| Stanton County | 121 |
| Stevens County | 338 |
| Sumner County | 600 |
| Thomas County | 526 |
| Trego County | 164 |
| Wabaunsee County | 252 |
| Wallace County | 124 |
| Washington County | 217 |
| Wichita County | 96 |
| Wilson County | 213 |
| Woodson County | 48 |
| Wyandotte County | 9,964 |
| Total | 122,741 |



Updated 11/13/2020

- There were 115,507 cases from 105 counties with 1,256 deaths reported as of 9 a.m.
- There have been 4,327 of 60,385 cases that have been hospitalized.
- There have been 584,998 negative diagnostic tests conducted at KDHE and private labs.
- Age range is 0 years to 107 years (median 38 years)
- There have been 24,308 positive tests at KHEL and 77,606 at private labs.
- 58,087 cases are female and 55,571 are male and 1,849 unknown.

| Country | Total Casas |
|-------------------|-------------|
| County | Total Cases |
| Allen County | 240 |
| Anderson County | 308 |
| Atchison County | 686 |
| Barber County | 147 |
| Barton County | 1,169 |
| Bourbon County | 382 |
| Brown County | 450 |
| Butler County | 2,325 |
| Chase County | 123 |
| Chautauqua County | 40 |
| Cherokee County | 902 |
| Cheyenne County | 176 |
| Clark County | 88 |
| Clay County | 274 |
| Cloud County | 392 |
| Coffey County | 243 |
| Comanche County | 27 |
| Cowley County | 989 |
| Crawford County | 1,882 |
| Decatur County | 180 |
| Dickinson County | 570 |
| Doniphan County | 322 |
| Douglas County | 3,531 |
| Edwards County | 108 |
| Elk County | 29 |
| Ellis County | 1,820 |
| Ellsworth County | 478 |
| Finney County | 3,387 |
| Ford County | 4,128 |
| 1 of a County | 7,120 |



| Franklin County | 824 |
|--------------------|--------|
| Geary County | 703 |
| Gove County | 247 |
| Graham County | 99 |
| Grant County | 548 |
| Gray County | 297 |
| Greeley County | 66 |
| Greenwood County | 128 |
| Hamilton County | 85 |
| Harper County | 213 |
| Harvey County | 1,274 |
| Haskell County | 210 |
| Hodgeman County | 105 |
| Jackson County | 487 |
| Jefferson County | 476 |
| Jewell County | 37 |
| Johnson County | 20,946 |
| Kearny County | 220 |
| Kingman County | 230 |
| Kiowa County | 86 |
| Labette County | 615 |
| Lane County | 49 |
| Leavenworth County | 3,095 |
| Lincoln County | 31 |
| Linn County | 200 |
| Logan County | 181 |
| Lyon County | 1,823 |
| Marion County | 316 |
| Marshall County | 258 |
| McPherson County | 874 |
| Meade County | 223 |
| Miami County | 747 |
| Mitchell County | 91 |
| Montgomery County | 862 |
| Morris County | 110 |
| Morton County | 82 |
| Nemaha County | 704 |
| Neosho County | 484 |
| Ness County | 189 |
| Norton County | 944 |
| Osage County | 306 |



| Osborne County | 47 |
|---------------------|---------|
| Ottawa County | 158 |
| Pawnee County | 495 |
| Phillips County | 309 |
| Pottawatomie County | 534 |
| Pratt County | 356 |
| Rawlins County | 154 |
| Reno County | 3,410 |
| Republic County | 159 |
| Rice County | 246 |
| Riley County | 2,155 |
| Rooks County | 205 |
| Rush County | 140 |
| Russell County | 326 |
| Saline County | 1,582 |
| Scott County | 258 |
| Sedgwick County | 19,504 |
| Seward County | 2,285 |
| Shawnee County | 5,335 |
| Sheridan County | 268 |
| Sherman County | 345 |
| Smith County | 72 |
| Stafford County | 149 |
| Stanton County | 119 |
| Stevens County | 317 |
| Sumner County | 536 |
| Thomas County | 500 |
| Trego County | 147 |
| Wabaunsee County | 205 |
| Wallace County | 116 |
| Washington County | 194 |
| Wichita County | 90 |
| Wilson County | 193 |
| Woodson County | 47 |
| Wyandotte County | 9,690 |
| Totals | 115,507 |



Updated 11/11/2020

- There were 109,225 cases from 105 counties with 1,215 deaths reported as of 9 a.m.
- There have been 4,252 of 58,661 cases that have been hospitalized.
- There have been 594,422 negative diagnostic tests conducted at KDHE and private labs.
- Age range is 0 years to 107 years (median 38 years)
- There have been 23,386 positive tests at KHEL and 73,466 at private labs.
- 54,810 cases are female and 52,710 are male and 1,705 unknown.

| | m . 10 |
|-------------------|-------------|
| County | Total Cases |
| Allen County | 212 |
| Anderson County | 292 |
| Atchison County | 645 |
| Barber County | 138 |
| Barton County | 1,080 |
| Bourbon County | 365 |
| Brown County | 397 |
| Butler County | 2,138 |
| Chase County | 121 |
| Chautauqua County | 37 |
| Cherokee County | 859 |
| Cheyenne County | 164 |
| Clark County | 84 |
| Clay County | 229 |
| Cloud County | 351 |
| Coffey County | 233 |
| Comanche County | 23 |
| Cowley County | 861 |
| Crawford County | 1,810 |
| Decatur County | 177 |
| Dickinson County | 533 |
| Doniphan County | 287 |
| Douglas County | 3,320 |
| Edwards County | 101 |
| Elk County | 28 |
| Ellis County | 1,736 |
| Ellsworth County | 459 |
| Finney County | 3,246 |
| Ford County | 4,022 |



| Franklin County | 790 |
|--------------------|--------|
| Geary County | 677 |
| Gove County | 246 |
| Graham County | 84 |
| Grant County | 523 |
| Gray County | 281 |
| Greeley County | 62 |
| Greenwood County | 127 |
| Hamilton County | 80 |
| Harper County | 202 |
| Harvey County | 1,147 |
| Haskell County | 202 |
| Hodgeman County | 100 |
| Jackson County | 450 |
| Jefferson County | 429 |
| Jewell County | 34 |
| Johnson County | 19,808 |
| Kearny County | 198 |
| Kingman County | 212 |
| Kiowa County | 85 |
| Labette County | 544 |
| Lane County | 46 |
| Leavenworth County | 3,010 |
| Lincoln County | 28 |
| Linn County | 180 |
| Logan County | 175 |
| Lyon County | 1,713 |
| Marion County | 288 |
| Marshall County | 227 |
| McPherson County | 789 |
| Meade County | 217 |
| Miami County | 712 |
| Mitchell County | 84 |
| Montgomery County | 831 |
| Morris County | 101 |
| Morton County | 75 |
| Nemaha County | 622 |
| Neosho County | 455 |
| Ness County | 177 |
| Norton County | 928 |
| Osage County | 261 |



| Osborne County | 46 |
|---------------------|---------|
| Ottawa County | 152 |
| Pawnee County | 482 |
| Phillips County | 297 |
| Pottawatomie County | 506 |
| Pratt County | 335 |
| Rawlins County | 146 |
| Reno County | 3,192 |
| Republic County | 136 |
| Rice County | 222 |
| Riley County | 2,035 |
| Rooks County | 200 |
| Rush County | 132 |
| Russell County | 308 |
| Saline County | 1,493 |
| Scott County | 240 |
| Sedgwick County | 18,326 |
| Seward County | 2,250 |
| Shawnee County | 5,061 |
| Sheridan County | 252 |
| Sherman County | 322 |
| Smith County | 63 |
| Stafford County | 131 |
| Stanton County | 117 |
| Stevens County | 286 |
| Sumner County | 498 |
| Thomas County | 473 |
| Trego County | 138 |
| Wabaunsee County | 178 |
| Wallace County | 107 |
| Washington County | 147 |
| Wichita County | 83 |
| Wilson County | 181 |
| Woodson County | 44 |
| Wyandotte County | 9,498 |
| Total | 109,225 |



Updated 11/9/2020

- There were 103,553 cases from 105 counties with 1,181 deaths reported as of 9 a.m.
- There have been 4,138 of 56,660 cases that have been hospitalized.
- There have been 586,428 negative diagnostic tests conducted at KDHE and private labs.
- Age range is 0 years to 107 years (median 38 years)
- There have been 21,788 positive tests at KHEL and 70,774 at private labs.
- 51,824 cases are female and 50,108 are male and 1,621 unknown.

| C b | Takal Casas |
|-------------------|-------------|
| County | Total Cases |
| Allen County | 189 |
| Anderson County | 284 |
| Atchison County | 605 |
| Barber County | 120 |
| Barton County | 1,010 |
| Bourbon County | 343 |
| Brown County | 361 |
| Butler County | 1,954 |
| Chase County | 120 |
| Chautauqua County | 33 |
| Cherokee County | 811 |
| Cheyenne County | 158 |
| Clark County | 82 |
| Clay County | 203 |
| Cloud County | 329 |
| Coffey County | 217 |
| Comanche County | 23 |
| Cowley County | 793 |
| Crawford County | 1,718 |
| Decatur County | 175 |
| Dickinson County | 483 |
| Doniphan County | 270 |
| Douglas County | 3,214 |
| Edwards County | 97 |
| Elk County | 23 |
| Ellis County | 1,634 |
| Ellsworth County | 448 |
| Finney County | 3,179 |
| Ford County | 3,915 |
| Franklin County | 761 |
| Geary County | 654 |



Updated 11/9/2020

| Gove County | 233 |
|--------------------|--------|
| Graham County | 76 |
| Grant County | 504 |
| Gray County | 263 |
| Greeley County | 54 |
| Greenwood County | 124 |
| Hamilton County | 75 |
| Harper County | 196 |
| Harvey County | 1,048 |
| Haskell County | 190 |
| Hodgeman County | 89 |
| Jackson County | 422 |
| Jefferson County | 398 |
| Jewell County | 33 |
| Johnson County | 18,783 |
| Kearny County | 190 |
| Kingman County | 188 |
| Kiowa County | 83 |
| Labette County | 499 |
| Lane County | 43 |
| Leavenworth County | 2,913 |
| Lincoln County | 26 |
| Linn County | 166 |
| Logan County | 161 |
| Lyon County | 1,607 |
| Marion County | 260 |
| Marshall County | 206 |
| McPherson County | 690 |
| Meade County | 196 |
| Miami County | 680 |
| Mitchell County | 79 |
| Montgomery County | 789 |
| Morris County | 97 |
| Morton County | 73 |
| Nemaha County | 552 |
| Neosho County | 406 |
| Ness County | 167 |
| Norton County | 912 |
| Osage County | 236 |
| Osborne County | 46 |
| Ottawa County | 145 |



Updated 11/9/2020

| Pawnee County | 468 |
|---------------------|---------|
| Phillips County | 279 |
| Pottawatomie County | 487 |
| Pratt County | 300 |
| Rawlins County | 145 |
| Reno County | 3,024 |
| Republic County | 122 |
| Rice County | 200 |
| Riley County | 1,975 |
| Rooks County | 195 |
| Rush County | 123 |
| Russell County | 276 |
| Saline County | 1,394 |
| Scott County | 224 |
| Sedgwick County | 17,232 |
| Seward County | 2,198 |
| Shawnee County | 4,735 |
| Sheridan County | 239 |
| Sherman County | 309 |
| Smith County | 56 |
| Stafford County | 123 |
| Stanton County | 112 |
| Stevens County | 273 |
| Sumner County | 470 |
| Thomas County | 445 |
| Trego County | 126 |
| Wabaunsee County | 140 |
| Wallace County | 104 |
| Washington County | 122 |
| Wichita County | 75 |
| Wilson County | 155 |
| Woodson County | 41 |
| Wyandotte County | 9,282 |
| Total | 103,553 |



Updated 11/6/2020

- There were 97,633 cases from 105 counties with 1,166 deaths reported as of 9 a.m.
- There have been 4,067 of 54,998 cases that have been hospitalized.
- There have been 578,687 negative diagnostic tests conducted at KDHE and private labs.
- Age range is 0 years to 107 years (median 37 years)
- There have been 21,634 positive tests at KHEL and 66,743 at private labs. *Please note, an automation process has now been implemented for identifying the laboratory, which is the reason numbers differ from Wednesday to Friday reporting. No other data elements were impacted by this automation.
- 48,653 cases are female and 47,431 are male and 1,549 unknown.

| County | Total Cases |
|-------------------|-------------|
| Allen County | 175 |
| Anderson County | 263 |
| Atchison County | 582 |
| Barber County | 104 |
| Barton County | 915 |
| Bourbon County | 334 |
| Brown County | 332 |
| Butler County | 1,826 |
| Chase County | 116 |
| Chautauqua County | 33 |
| Cherokee County | 785 |
| Cheyenne County | 156 |
| Clark County | 80 |
| Clay County | 157 |
| Cloud County | 270 |
| Coffey County | 201 |
| Comanche County | 23 |
| Cowley County | 711 |
| Crawford County | 1,656 |
| Decatur County | 168 |
| Dickinson County | 445 |
| Doniphan County | 245 |
| Douglas County | 3,096 |
| Edwards County | 90 |
| Elk County | 20 |
| Ellis County | 1,582 |
| Ellsworth County | 444 |



Updated 11/6/2020

| Finney County | 3,082 |
|--------------------|--------|
| Ford County | 3,781 |
| Franklin County | 670 |
| Geary County | 630 |
| Gove County | 226 |
| Graham County | 73 |
| Grant County | 472 |
| Gray County | 252 |
| Greeley County | 52 |
| Greenwood County | 117 |
| Hamilton County | 70 |
| Harper County | 186 |
| Harvey County | 946 |
| Haskell County | 184 |
| Hodgeman County | 85 |
| Jackson County | 398 |
| Jefferson County | 366 |
| Jewell County | 32 |
| Johnson County | 17,858 |
| Kearny County | 181 |
| Kingman County | 179 |
| Kiowa County | 79 |
| Labette County | 461 |
| Lane County | 41 |
| Leavenworth County | 2,830 |
| Lincoln County | 25 |
| Linn County | 158 |
| Logan County | 153 |
| Lyon County | 1,492 |
| Marion County | 236 |
| Marshall County | 160 |
| McPherson County | 592 |
| Meade County | 188 |
| Miami County | 648 |
| Mitchell County | 71 |
| Montgomery County | 767 |
| Morris County | 91 |
| Morton County | 69 |
| Nemaha County | 500 |
| Neosho County | 356 |
| Ness County | 163 |



Updated 11/6/2020

| Norton County | 870 |
|---------------------|--------|
| Osage County | 203 |
| Osborne County | 45 |
| Ottawa County | 135 |
| Pawnee County | 458 |
| Phillips County | 264 |
| Pottawatomie County | 455 |
| Pratt County | 266 |
| Rawlins County | 138 |
| Reno County | 2,775 |
| Republic County | 115 |
| Rice County | 188 |
| Riley County | 1,838 |
| Rooks County | 183 |
| Rush County | 118 |
| Russell County | 247 |
| Saline County | 1,299 |
| Scott County | 204 |
| Sedgwick County | 15,838 |
| Seward County | 2,147 |
| Shawnee County | 4,398 |
| Sheridan County | 232 |
| Sherman County | 294 |
| Smith County | 53 |
| Stafford County | 113 |
| Stanton County | 110 |
| Stevens County | 260 |
| Sumner County | 422 |
| Thomas County | 419 |
| Trego County | 123 |
| Wabaunsee County | 124 |
| Wallace County | 97 |
| Washington County | 89 |
| Wichita County | 74 |
| Wilson County | 142 |
| Woodson County | 42 |
| Wyandotte County | 9,126 |
| Totals | 97,633 |



Updated 11/4/2020

- There were 92,215 cases from 105 counties with 1,087 deaths reported as of 9 a.m.
- There have been 3,984 of 53,175 cases that have been hospitalized.
- There have been 571,465 negative diagnostic tests conducted at KDHE and private labs.
- Age range is 0 years to 107 years (median 37 years)
- There have been 16,248 positive tests at KHEL and 66,743 at private labs.
- 45,956 cases are female and 44,787 are male and 1,472 unknown.

| C 1 | To tal Caraca |
|-------------------|---------------|
| County | Total Cases |
| Allen County | 143 |
| Anderson County | 241 |
| Atchison County | 529 |
| Barber County | 90 |
| Barton County | 860 |
| Bourbon County | 328 |
| Brown County | 305 |
| Butler County | 1,720 |
| Chase County | 112 |
| Chautauqua County | 32 |
| Cherokee County | 753 |
| Cheyenne County | 153 |
| Clark County | 77 |
| Clay County | 143 |
| Cloud County | 223 |
| Coffey County | 193 |
| Comanche County | 23 |
| Cowley County | 638 |
| Crawford County | 1,605 |
| Decatur County | 152 |
| Dickinson County | 412 |
| Doniphan County | 235 |
| Douglas County | 2,969 |
| Edwards County | 87 |
| Elk County | 17 |
| Ellis County | 1,508 |
| Ellsworth County | 411 |
| Finney County | 2,971 |
| Ford County | 3,635 |
| Franklin County | 641 |
| Geary County | 612 |



Updated 11/4/2020

| 219 66 |
|-----------|
| |
| 452 |
| 452 |
| 231 |
| 51 |
| 106 |
| 73 |
| 177 |
| 832 |
| 181 |
| 60 |
| 371 |
| 332 |
| 31 |
| 7,039 |
| 169 |
| 165 |
| 73 |
| 443 |
| 36 |
| 2,779 |
| 24 |
| 151 |
| 142 |
| 1,408 |
| 210 |
| 113 |
| 512 |
| 179 |
| 620 |
| 65 |
| 751 |
| 82 |
| 66 |
| 440 |
| 312 |
| 161 |
| 715 |
| 190 |
| 44 |
| 130 |
| |



Updated 11/4/2020

| Pawnee County | 443 |
|---------------------|--------|
| Phillips County | 240 |
| Pottawatomie County | 434 |
| Pratt County | 181 |
| Rawlins County | 129 |
| Reno County | 2,545 |
| Republic County | 107 |
| Rice County | 179 |
| Riley County | 1,785 |
| Rooks County | 173 |
| Rush County | 114 |
| Russell County | 228 |
| Saline County | 1,243 |
| Scott County | 187 |
| Sedgwick County | 14,694 |
| Seward County | 2,090 |
| Shawnee County | 4,103 |
| Sheridan County | 219 |
| Sherman County | 263 |
| Smith County | 45 |
| Stafford County | 103 |
| Stanton County | 108 |
| Stevens County | 245 |
| Sumner County | 378 |
| Thomas County | 394 |
| Trego County | 117 |
| Wabaunsee County | 113 |
| Wallace County | 87 |
| Washington County | 71 |
| Wichita County | 64 |
| Wilson County | 133 |
| Woodson County | 38 |
| Wyandotte County | 8,943 |
| Total | 92,215 |



Updated 11/2/2020

- There were 89,227 cases from 105 counties with 1,046 deaths reported as of 9 a.m.
- There have been 3,893 of 51,565 cases that have been hospitalized.
- There have been 566,040 negative diagnostic tests conducted at KDHE and private labs.
- Age range is 0 years to 107 years (median 37 years)
- There have been 16,051 positive tests at KHEL and 64,685 at private labs.
- 44,404 cases are female and 43,406 are male and 1,417 unknown.

| C 1 | To tal Caraca |
|-------------------|---------------|
| County | Total Cases |
| Allen County | 128 |
| Anderson County | 231 |
| Atchison County | 507 |
| Barber County | 88 |
| Barton County | 821 |
| Bourbon County | 315 |
| Brown County | 272 |
| Butler County | 1,658 |
| Chase County | 102 |
| Chautauqua County | 32 |
| Cherokee County | 734 |
| Cheyenne County | 141 |
| Clark County | 75 |
| Clay County | 131 |
| Cloud County | 201 |
| Coffey County | 184 |
| Comanche County | 23 |
| Cowley County | 608 |
| Crawford County | 1,546 |
| Decatur County | 146 |
| Dickinson County | 375 |
| Doniphan County | 219 |
| Douglas County | 2,880 |
| Edwards County | 84 |
| Elk County | 16 |
| Ellis County | 1,479 |
| Ellsworth County | 409 |
| Finney County | 2,912 |
| Ford County | 3,548 |
| Franklin County | 621 |
| Geary County | 597 |



Updated 11/2/2020

| Carra Carrata | 211 |
|--------------------|--------|
| Gove County | 211 |
| Graham County | 61 |
| Grant County | 447 |
| Gray County | 214 |
| Greeley County | 48 |
| Greenwood County | 95 |
| Hamilton County | 72 |
| Harper County | 172 |
| Harvey County | 744 |
| Haskell County | 181 |
| Hodgeman County | 50 |
| Jackson County | 360 |
| Jefferson County | 310 |
| Jewell County | 31 |
| Johnson County | 16,522 |
| Kearny County | 164 |
| Kingman County | 162 |
| Kiowa County | 67 |
| Labette County | 426 |
| Lane County | 34 |
| Leavenworth County | 2,736 |
| Lincoln County | 24 |
| Linn County | 138 |
| Logan County | 133 |
| Lyon County | 1,343 |
| Marion County | 193 |
| Marshall County | 101 |
| McPherson County | 470 |
| Meade County | 172 |
| Miami County | 603 |
| Mitchell County | 62 |
| Montgomery County | 736 |
| Morris County | 81 |
| Morton County | 65 |
| Nemaha County | 386 |
| Neosho County | 289 |
| Ness County | 159 |
| Norton County | 708 |
| Osage County | 182 |
| Osborne County | 41 |
| | 129 |
| Ottawa County | 129 |



Updated 11/2/2020

| Pawnee County | 440 |
|---------------------|--------|
| Phillips County | 222 |
| Pottawatomie County | 420 |
| Pratt County | 162 |
| Rawlins County | 126 |
| Reno County | 2,454 |
| Republic County | 91 |
| Rice County | 171 |
| Riley County | 1,752 |
| Rooks County | 171 |
| Rush County | 110 |
| Russell County | 213 |
| Saline County | 1,198 |
| Scott County | 182 |
| Sedgwick County | 14,189 |
| Seward County | 2,055 |
| Shawnee County | 3,947 |
| Sheridan County | 215 |
| Sherman County | 257 |
| Smith County | 34 |
| Stafford County | 100 |
| Stanton County | 106 |
| Stevens County | 238 |
| Sumner County | 368 |
| Thomas County | 375 |
| Trego County | 111 |
| Wabaunsee County | 100 |
| Wallace County | 82 |
| Washington County | 60 |
| Wichita County | 62 |
| Wilson County | 127 |
| Woodson County | 38 |
| Wyandotte County | 8,846 |
| Total | 89,227 |



Updated 10/30/2020

- There were 85,181 cases from 105 counties with 1,029 deaths reported as of 9 a.m.
- There have been 3,832 of 50,421 cases that have been hospitalized.
- There have been 557,601 negative diagnostic tests conducted at KDHE and private labs.
- Age range is 0 years to 107 years (median 37 years)
- There have been 15,931 positive tests at KHEL and 61,411 at private labs.
- 42,311 cases are female and 41,550 are male and 1,320 unknown.

| County | Total Cases |
|-------------------|-------------|
| Allen County | 123 |
| Anderson County | 215 |
| Atchison County | 488 |
| Barber County | 74 |
| Barton County | 774 |
| Bourbon County | 307 |
| Brown County | 258 |
| Butler County | 1,572 |
| Chase County | 98 |
| Chautauqua County | 32 |
| Cherokee County | 703 |
| Cheyenne County | 137 |
| Clark County | 75 |
| Clay County | 115 |
| Cloud County | 170 |
| Coffey County | 177 |
| Comanche County | 20 |
| Cowley County | 583 |
| Crawford County | 1,527 |
| Decatur County | 128 |
| Dickinson County | 345 |
| Doniphan County | 211 |
| Douglas County | 2,816 |
| Edwards County | 83 |
| Elk County | 15 |
| Ellis County | 1,447 |
| Ellsworth County | 330 |
| Finney County | 2,766 |
| Ford County | 3,491 |
| Franklin County | 594 |
| Geary County | 573 |
| Gove County | 199 |



Updated 10/30/2020

| Graham County | 58 |
|---------------------|--------|
| Grant County | 419 |
| Gray County | 202 |
| Greeley County | 44 |
| Greenwood County | 88 |
| Hamilton County | 72 |
| Harper County | 165 |
| Harvey County | 649 |
| Haskell County | 178 |
| Hodgeman County | 40 |
| | 352 |
| Jackson County | |
| Jefferson County | 293 |
| Jewell County | 29 |
| Johnson County | 15,817 |
| Kearny County | 160 |
| Kingman County | 151 |
| Kiowa County | 65 |
| Labette County | 414 |
| Lane County | 28 |
| Leavenworth County | 2,687 |
| Lincoln County | 23 |
| Linn County | 127 |
| Logan County | 124 |
| Lyon County | 1,271 |
| Marion County | 165 |
| Marshall County | 96 |
| McPherson County | 402 |
| Meade County | 170 |
| Miami County | 583 |
| Mitchell County | 58 |
| Montgomery County | 722 |
| Morris County | 69 |
| Morton County | 62 |
| Nemaha County | 357 |
| Neosho County | 280 |
| Ness County | 157 |
| Norton County | 663 |
| Osage County | 174 |
| Osborne County | 38 |
| Ottawa County | 123 |
| Pawnee County | 438 |
| Phillips County | 211 |
| Pottawatomie County | 405 |



Updated 10/30/2020

| Durath Country | 150 |
|-------------------|--------|
| Pratt County | 150 |
| Rawlins County | 120 |
| Reno County | 2,376 |
| Republic County | 86 |
| Rice County | 160 |
| Riley County | 1,723 |
| Rooks County | 164 |
| Rush County | 108 |
| Russell County | 191 |
| Saline County | 1,143 |
| Scott County | 174 |
| Sedgwick County | 13,138 |
| Seward County | 2,023 |
| Shawnee County | 3,769 |
| Sheridan County | 201 |
| Sherman County | 237 |
| Smith County | 28 |
| Stafford County | 93 |
| Stanton County | 105 |
| Stevens County | 233 |
| Sumner County | 337 |
| Thomas County | 342 |
| Trego County | 104 |
| Wabaunsee County | 93 |
| Wallace County | 67 |
| Washington County | 42 |
| Wichita County | 53 |
| Wilson County | 124 |
| Woodson County | 37 |
| Wyandotte County | 8,685 |
| Total | 85,181 |



Updated 10/28/2020

• There were 82,045 cases from 105 counties with 1,007 deaths reported as of 9 a.m.

Note: Over the weekend, KDHE's disease surveillance system, EpiTrax, received an update which has automated a process that was previously done manually. Approximately 300 cases were associated with this on Monday. Approximately 1,500 cases are associated with that today. Moving forward, the associations will be done automatically.

Important Notes:

- Update does not affect the percent positivity or number of people tested.
- To see cases by date diagnosed or by symptom onset refer to the KS COVID-19 Overview section on our COVID-19 dashboard.
- There have been 3,752 of 49,082 cases that have been hospitalized.
- There have been 550,988 negative diagnostic tests conducted at KDHE and private labs.
- Age range is 0 years to 107 years (median 37 years)
- There have been 15,813 positive tests at KHEL and 58,897 at private labs.
- 40,757 cases are female and 40,026 are male and 1,262 unknown.

| County | Total Cases |
|-------------------|--------------------|
| Allen County | 110 |
| Anderson County | 198 |
| Atchison County | 472 |
| Barber County | 64 |
| Barton County | 745 |
| Bourbon County | 297 |
| Brown County | 241 |
| Butler County | 1,517 |
| Chase County | 97 |
| Chautauqua County | 32 |
| Cherokee County | 691 |
| Cheyenne County | 131 |
| Clark County | 70 |
| Clay County | 105 |
| Cloud County | 147 |
| Coffey County | 170 |
| Comanche County | 19 |
| Cowley County | 553 |
| Crawford County | 1,475 |
| Decatur County | 99 |
| Dickinson County | 325 |



Updated 10/28/2020

| Doniphan County | 207 |
|--------------------|--------|
| Douglas County | 2,752 |
| Edwards County | 73 |
| Elk County | 15 |
| Ellis County | 1,416 |
| Ellsworth County | 278 |
| Finney County | 2,707 |
| Ford County | 3,448 |
| Franklin County | 557 |
| Geary County | 562 |
| Gove County | 175 |
| Graham County | 52 |
| Grant County | 404 |
| Gray County | 194 |
| Greeley County | 40 |
| Greenwood County | 81 |
| Hamilton County | 69 |
| Harper County | 157 |
| Harvey County | 607 |
| Haskell County | 171 |
| Hodgeman County | 34 |
| Jackson County | 329 |
| Jefferson County | 280 |
| Jewell County | 29 |
| Johnson County | 15,320 |
| Kearny County | 147 |
| Kingman County | 141 |
| Kiowa County | 64 |
| Labette County | 397 |
| Lane County | 24 |
| Leavenworth County | 2,648 |
| Lincoln County | 23 |
| Linn County | 122 |
| Logan County | 112 |
| Lyon County | 1,236 |
| Marion County | 160 |
| Marshall County | 79 |
| McPherson County | 375 |
| Meade County | 167 |
| Miami County | 563 |
| Mitchell County | 57 |
| Montgomery County | 703 |
| Morris County | 64 |



Updated 10/28/2020

| Total | 82,045 |
|-----------------------------|------------|
| Wyandotte County | 8,485 |
| Woodson County | 36 |
| Wilson County | 118 |
| Wichita County | 46 |
| Washington County | 39 |
| Wallace County | 59 |
| Wabaunsee County | 89 |
| Trego County | 95 |
| Thomas County | 323 |
| Sumner County | 319 |
| Stevens County | 221 |
| Stanton County | 102 |
| Stafford County | 85 |
| Sherman County Smith County | 228 |
| Sheridan County | 177 228 |
| Shawnee County | 3,641 |
| Seward County | 1,967 |
| Sedgwick County | 12,515 |
| Scott County | 174 |
| Saline County | 1,101 |
| Russell County | 174 |
| Russell County | 104 |
| Rooks County | 155 |
| Riley County | 1,697 |
| Rice County | 151 |
| Republic County | 81 |
| Reno County | 2,270 |
| Rawlins County | 115 |
| Pratt County | 134 |
| Pottawatomie County | 392 |
| Phillips County | 203 |
| Pawnee County | 435 |
| Ottawa County | 114 |
| Osborne County | 27 |
| Osage County | 167 |
| Norton County | 571 |
| Ness County | 154 |
| Neosho County | 271 |
| Nemaha County | 334 |
| Morton County | 55 |



Updated 10/28/2020



Updated 10/26/2020

• There were 78,676 cases from 105 counties with 976 deaths reported as of 9 a.m.

Note: Over the weekend, KDHE's disease surveillance system, EpiTrax, received an update which has automated a process that was previously done manually. Today and Wednesday there will be an increase in cases that were a part of the weekend update. Approximately 300 cases from today's update are attributed to that review.

Important Notes:

- Update does not affect the percent positivity or number of people tested.
- To see cases by date diagnosed or by symptom onset refer to the KS COVID-19 Overview section on our COVID-19 dashboard.
- There have been 3,646 of 47,448 cases that have been hospitalized.
- There have been 547,255 negative diagnostic tests conducted at KDHE and private labs.
- Age range is 0 years to 107 years (median 37 years)
- There have been 15,718 positive tests at KHEL and 56,671 at private labs.
- 39,125 cases are female and 38,357 are male and 1,194 unknown.

| County | Total Cases |
|-------------------|--------------------|
| Allen County | 96 |
| Anderson County | 188 |
| Atchison County | 456 |
| Barber County | 51 |
| Barton County | 705 |
| Bourbon County | 284 |
| Brown County | 220 |
| Butler County | 1,470 |
| Chase County | 93 |
| Chautauqua County | 27 |
| Cherokee County | 671 |
| Cheyenne County | 120 |
| Clark County | 68 |
| Clay County | 88 |
| Cloud County | 133 |
| Coffey County | 161 |
| Comanche County | 19 |
| Cowley County | 527 |
| Crawford County | 1,446 |
| Decatur County | 97 |



Updated 10/26/2020

| Dickinson County | 304 |
|--------------------|--------|
| Doniphan County | 200 |
| Douglas County | 2,696 |
| Edwards County | 68 |
| Elk County | 15 |
| Ellis County | 1,372 |
| Ellsworth County | 231 |
| Finney County | 2,620 |
| Ford County | 3,371 |
| Franklin County | 526 |
| Geary County | 554 |
| Gove County | 157 |
| Graham County | 51 |
| Grant County | 383 |
| Gray County | 180 |
| Greeley County | 34 |
| Greenwood County | 78 |
| Hamilton County | 69 |
| Harper County | 149 |
| Harvey County | 572 |
| Haskell County | 162 |
| Hodgeman County | 33 |
| Jackson County | 319 |
| Jefferson County | 271 |
| Jewell County | 29 |
| Johnson County | 14,581 |
| Kearny County | 147 |
| Kingman County | 137 |
| Kiowa County | 62 |
| Labette County | 384 |
| Lane County | 24 |
| Leavenworth County | 2,613 |
| Lincoln County | 22 |
| Linn County | 119 |
| Logan County | 93 |
| Lyon County | 1,191 |
| Marion County | 154 |
| Marshall County | 71 |
| McPherson County | 347 |
| Meade County | 162 |
| Miami County | 539 |



Updated 10/26/2020

| Mitchell County | 57 |
|---------------------|--------|
| Montgomery County | 689 |
| Morris County | 60 |
| Morton County | 50 |
| Nemaha County | 307 |
| Neosho County | 239 |
| Ness County | 142 |
| Norton County | 475 |
| Osage County | 163 |
| Osborne County | 26 |
| Ottawa County | 113 |
| Pawnee County | 431 |
| Phillips County | 190 |
| Pottawatomie County | 381 |
| Pratt County | 118 |
| Rawlins County | 108 |
| Reno County | 2,068 |
| Republic County | 79 |
| Rice County | 141 |
| Riley County | 1,659 |
| Rooks County | 151 |
| Rush County | 101 |
| Russell County | 162 |
| Saline County | 1,033 |
| Scott County | 172 |
| Sedgwick County | 12,004 |
| Seward County | 1,895 |
| Shawnee County | 3,495 |
| Sheridan County | 162 |
| Sherman County | 206 |
| Smith County | 22 |
| Stafford County | 81 |
| Stanton County | 97 |
| Stevens County | 205 |
| Sumner County | 306 |
| Thomas County | 285 |
| Trego County | 77 |
| Wabaunsee County | 87 |
| Wallace County | 40 |
| Washington County | 33 |
| Wichita County | 41 |



Updated 10/26/2020

| Wilson County | 109 |
|------------------|--------|
| Woodson County | 30 |
| Wyandotte County | 8,376 |
| Total | 78,676 |



Updated 10/23/2020

- There were 76,230 cases from 105 counties with 975 deaths reported as of 9 a.m.
- There have been 3,584 of 46,557 cases that have been hospitalized.
- There have been 540,032 negative diagnostic tests conducted at KDHE and private labs.
- Age range is 0 years to 107 years (median 37 years)
- There have been 15,654 positive tests at KHEL and 54,907 at private labs.
- 37,832 cases are female and 37,247 are male and 1,151 unknown.

| County | Total Cases |
|-------------------|-------------|
| Allen County | 90 |
| Anderson County | 170 |
| Atchison County | 452 |
| Barber County | 45 |
| Barton County | 672 |
| Bourbon County | 274 |
| Brown County | 212 |
| Butler County | 1,392 |
| Chase County | 91 |
| Chautauqua County | 25 |
| Cherokee County | 648 |
| Cheyenne County | 114 |
| Clark County | 67 |
| Clay County | 79 |
| Cloud County | 119 |
| Coffey County | 154 |
| Comanche County | 19 |
| Cowley County | 516 |
| Crawford County | 1,421 |
| Decatur County | 86 |
| Dickinson County | 288 |
| Doniphan County | 193 |
| Douglas County | 2,662 |
| Edwards County | 65 |
| Elk County | 15 |
| Ellis County | 1,348 |
| Ellsworth County | 209 |
| Finney County | 2,528 |
| Ford County | 3,343 |
| Franklin County | 515 |
| Geary County | 542 |



| Gove County | 142 |
|--------------------|--------|
| Graham County | 48 |
| Grant County | 376 |
| Gray County | 176 |
| Greeley County | 33 |
| Greenwood County | 75 |
| Hamilton County | 67 |
| Harper County | 143 |
| Harvey County | 532 |
| Haskell County | 158 |
| Hodgeman County | 32 |
| Jackson County | 310 |
| Jefferson County | 263 |
| Jewell County | 28 |
| Johnson County | 14,148 |
| Kearny County | 144 |
| Kingman County | 131 |
| Kiowa County | 58 |
| Labette County | 377 |
| Lane County | 22 |
| Leavenworth County | 2,582 |
| Lincoln County | 21 |
| Linn County | 115 |
| Logan County | 79 |
| Lyon County | 1,156 |
| Marion County | 146 |
| Marshall County | 70 |
| McPherson County | 336 |
| Meade County | 158 |
| Miami County | 520 |
| Mitchell County | 57 |
| Montgomery County | 666 |
| Morris County | 56 |
| Morton County | 35 |
| Nemaha County | 285 |
| Neosho County | 224 |
| Ness County | 139 |
| Norton County | 452 |
| Osage County | 160 |
| Osborne County | 24 |
| Ottawa County | 111 |



| Dayunga County | 418 |
|-------------------------------|---------|
| Pawnee County Phillips County | 180 |
| Pottawatomie County | 370 |
| | |
| Pratt County | 112 |
| Rawlins County | 105 |
| Reno County | 1,925 |
| Republic County | 77 |
| Rice County | 132 |
| Riley County | 1,646 |
| Rooks County | 145 |
| Rush County | 97 |
| Russell County | 154 |
| Saline County | 998 |
| Scott County | 170 |
| Sedgwick County | 11,550 |
| Seward County | 1,853 |
| Shawnee County | 3,416 |
| Sheridan County | 153 |
| Sherman County | 188 |
| Smith County | 20 |
| Stafford County | 76 |
| Stanton County | 92 |
| Stevens County | 198 |
| Sumner County | 276 |
| Thomas County | 266 |
| Trego County | 65 |
| Wabaunsee County | 83 |
| Wallace County | 35 |
| Washington County | 32 |
| Wichita County | 33 |
| Wilson County | 107 |
| Woodson County | 33 |
| Wyandotte County | 8,216 |
| Total | 76,230 |
| | . 0,=00 |



- There were 74,456 cases from 105 counties with 952 deaths reported as of 9 a.m. The increase in deaths is due in part to reconciliation of death certificates -- 55 of the deaths are attributed to this review.
- There have been 3,506 of 45,384 cases that have been hospitalized.
- There have been 531,053 negative diagnostic tests conducted at KDHE and private labs.
- Age range is 0 years to 107 years (median 36 years)
- There have been 15,457 positive tests at KHEL and 53,697 at private labs.
- 36,946 cases are female and 36,377 are male and 1,133 unknown.

| | 11 |
|-------------------|-------------|
| County | Total Cases |
| Allen County | 86 |
| Anderson County | 153 |
| Atchison County | 449 |
| Barber County | 40 |
| Barton County | 659 |
| Bourbon County | 265 |
| Brown County | 205 |
| Butler County | 1,356 |
| Chase County | 91 |
| Chautauqua County | 25 |
| Cherokee County | 637 |
| Cheyenne County | 108 |
| Clark County | 63 |
| Clay County | 70 |
| Cloud County | 106 |
| Coffey County | 151 |
| Comanche County | 18 |
| Cowley County | 510 |
| Crawford County | 1,381 |
| Decatur County | 80 |
| Dickinson County | 282 |
| Doniphan County | 186 |
| Douglas County | 2,632 |
| Edwards County | 61 |
| Elk County | 15 |
| Ellis County | 1,325 |
| Ellsworth County | 178 |
| Finney County | 2,454 |
| Ford County | 3,313 |



| Franklin County | 503 |
|--------------------|--------|
| Geary County | 534 |
| Gove County | 127 |
| Graham County | 48 |
| Grant County | 363 |
| Gray County | 172 |
| Greeley County | 29 |
| Greenwood County | 70 |
| Hamilton County | 64 |
| Harper County | 141 |
| Harvey County | 512 |
| Haskell County | 158 |
| Hodgeman County | 32 |
| Jackson County | 298 |
| Jefferson County | 258 |
| Jewell County | 27 |
| Johnson County | 13,906 |
| Kearny County | 138 |
| Kingman County | 125 |
| Kiowa County | 53 |
| Labette County | 361 |
| Lane County | 21 |
| Leavenworth County | 2,561 |
| Lincoln County | 20 |
| Linn County | 111 |
| Logan County | 73 |
| Lyon County | 1,141 |
| Marion County | 145 |
| Marshall County | 68 |
| McPherson County | 331 |
| Meade County | 156 |
| Miami County | 509 |
| Mitchell County | 57 |
| Montgomery County | 653 |
| Morris County | 55 |
| Morton County | 35 |
| Nemaha County | 264 |
| Neosho County | 218 |
| Ness County | 132 |
| Norton County | 385 |
| Osage County | 157 |



| Osborne County | 24 |
|---------------------|--------|
| Ottawa County | 111 |
| Pawnee County | 415 |
| Phillips County | 173 |
| Pottawatomie County | 362 |
| Pratt County | 105 |
| Rawlins County | 96 |
| Reno County | 1,829 |
| Republic County | 75 |
| Rice County | 127 |
| Riley County | 1,637 |
| Rooks County | 140 |
| Rush County | 98 |
| Russell County | 145 |
| Saline County | 971 |
| Scott County | 160 |
| Sedgwick County | 11,185 |
| Seward County | 1,811 |
| Shawnee County | 3,376 |
| Sheridan County | 140 |
| Sherman County | 172 |
| Smith County | 19 |
| Stafford County | 73 |
| Stanton County | 88 |
| Stevens County | 193 |
| Sumner County | 259 |
| Thomas County | 249 |
| Trego County | 60 |
| Wabaunsee County | 83 |
| Wallace County | 30 |
| Washington County | 32 |
| Wichita County | 32 |
| Wilson County | 103 |
| Woodson County | 26 |
| Wyandotte County | 8,147 |
| Total | 74,456 |



- There were 74,456 cases from 105 counties with 952 deaths reported as of 9 a.m. The increase in deaths is due in part to reconciliation of death certificates -- 55 of the deaths are attributed to this review.
- There have been 3,506 of 44,034 cases that have been hospitalized.
- There have been 531,053 negative diagnostic tests conducted at KDHE and private labs.
- Age range is 0 years to 107 years (median 36 years)
- There have been 15,457 positive tests at KHEL and 53,697 at private labs.
- 36,946 cases are female and 36,377 are male and 1,133 unknown.

| County | Total Cases |
|-----------------------|-------------|
| Allen County | 86 |
| Anderson County | 153 |
| Atchison County | 449 |
| Barber County | 40 |
| Barton County | 659 |
| Bourbon County | 265 |
| Brown County | 205 |
| Butler County | 1,356 |
| Chase County | 91 |
| Chautauqua County | 25 |
| Cherokee County | 637 |
| Cheyenne County | 108 |
| Clark County | 63 |
| Clay County | 70 |
| Cloud County | 106 |
| Coffey County | 151 |
| Comanche County | 18 |
| Cowley County | 510 |
| Crawford County | 1,381 |
| Decatur County | 80 |
| Dickinson County | 282 |
| Doniphan County | 186 |
| Douglas County | 2,632 |
| Edwards County | 61 |
| Elk County | 15 |
| Ellis County | 1,325 |
| Ellsworth County | 178 |
| Finney County | 2,454 |
| Ford County | 3,313 |



| Franklin County | 503 |
|--------------------|--------|
| Geary County | 534 |
| Gove County | 127 |
| Graham County | 48 |
| Grant County | 363 |
| Gray County | 172 |
| Greeley County | 29 |
| Greenwood County | 70 |
| Hamilton County | 64 |
| Harper County | 141 |
| Harvey County | 512 |
| Haskell County | 158 |
| Hodgeman County | 32 |
| Jackson County | 298 |
| Jefferson County | 258 |
| Jewell County | 27 |
| Johnson County | 13,906 |
| Kearny County | 138 |
| Kingman County | 125 |
| Kiowa County | 53 |
| Labette County | 361 |
| Lane County | 21 |
| Leavenworth County | 2,561 |
| Lincoln County | 20 |
| Linn County | 111 |
| Logan County | 73 |
| Lyon County | 1,141 |
| Marion County | 145 |
| Marshall County | 68 |
| McPherson County | 331 |
| Meade County | 156 |
| Miami County | 509 |
| Mitchell County | 57 |
| Montgomery County | 653 |
| Morris County | 55 |
| Morton County | 35 |
| Nemaha County | 264 |
| Neosho County | 218 |
| Ness County | 132 |
| Norton County | 385 |
| Osage County | 157 |



| Osborne County | 24 |
|---------------------|--------|
| Ottawa County | 111 |
| Pawnee County | 415 |
| Phillips County | 173 |
| Pottawatomie County | 362 |
| Pratt County | 105 |
| Rawlins County | 96 |
| Reno County | 1,829 |
| Republic County | 75 |
| Rice County | 127 |
| Riley County | 1,637 |
| Rooks County | 140 |
| Rush County | 98 |
| Russell County | 145 |
| Saline County | 971 |
| Scott County | 160 |
| Sedgwick County | 11,185 |
| Seward County | 1,811 |
| Shawnee County | 3,376 |
| Sheridan County | 140 |
| Sherman County | 172 |
| Smith County | 19 |
| Stafford County | 73 |
| Stanton County | 88 |
| Stevens County | 193 |
| Sumner County | 259 |
| Thomas County | 249 |
| Trego County | 60 |
| Wabaunsee County | 83 |
| Wallace County | 30 |
| Washington County | 32 |
| Wichita County | 32 |
| Wilson County | 103 |
| Woodson County | 26 |
| Wyandotte County | 8,147 |
| Total | 74,456 |



- There were 72,968 cases from 105 counties with 872 deaths reported as of 9 a.m.
- There have been 3,421 of 44,034 cases that have been hospitalized.
- There have been 525,426 negative diagnostic tests conducted at KDHE and private labs.
- Age range is 0 years to 107 years (median 36 years)
- There have been 15,310 positive tests at KHEL and 52,625 at private labs.
- 36,166 cases are female and 35,700 are male and 1,102 unknown.

| C 1 | To tol Conso |
|-------------------|--------------|
| County | Total Cases |
| Allen County | 83 |
| Anderson County | 147 |
| Atchison County | 435 |
| Barber County | 36 |
| Barton County | 645 |
| Bourbon County | 264 |
| Brown County | 200 |
| Butler County | 1,343 |
| Chase County | 91 |
| Chautauqua County | 24 |
| Cherokee County | 619 |
| Cheyenne County | 98 |
| Clark County | 62 |
| Clay County | 66 |
| Cloud County | 104 |
| Coffey County | 149 |
| Comanche County | 18 |
| Cowley County | 506 |
| Crawford County | 1,351 |
| Decatur County | 67 |
| Dickinson County | 274 |
| Doniphan County | 182 |
| Douglas County | 2,602 |
| Edwards County | 61 |
| Elk County | 14 |
| Ellis County | 1,302 |
| Ellsworth County | 167 |
| Finney County | 2,420 |
| Ford County | 3,268 |
| Franklin County | 500 |



| Geary County | 524 |
|--------------------|--------|
| Gove County | 106 |
| | |
| Graham County | 48 |
| Grant County | 356 |
| Gray County | 169 |
| Greeley County | 25 |
| Greenwood County | 68 |
| Hamilton County | 60 |
| Harper County | 136 |
| Harvey County | 499 |
| Haskell County | 157 |
| Hodgeman County | 32 |
| Jackson County | 291 |
| Jefferson County | 253 |
| Jewell County | 21 |
| Johnson County | 13,702 |
| Kearny County | 136 |
| Kingman County | 120 |
| Kiowa County | 50 |
| Labette County | 346 |
| Lane County | 18 |
| Leavenworth County | 2,534 |
| Lincoln County | 19 |
| Linn County | 105 |
| Logan County | 66 |
| Lyon County | 1,135 |
| Marion County | 142 |
| Marshall County | 67 |
| McPherson County | 321 |
| Meade County | 156 |
| Miami County | 505 |
| Mitchell County | 57 |
| Montgomery County | 628 |
| Morris County | 53 |
| Morton County | 35 |
| Nemaha County | 251 |
| Neosho County | 212 |
| Ness County | 126 |
| Norton County | 340 |
| Osage County | 152 |
| Osborne County | 23 |



| Ottawa County | 108 |
|---------------------|--------|
| Pawnee County | 413 |
| Phillips County | 165 |
| Pottawatomie County | 353 |
| Pratt County | 104 |
| Rawlins County | 95 |
| Reno County | 1,738 |
| Republic County | 74 |
| Rice County | 117 |
| Riley County | 1,614 |
| Rooks County | 141 |
| Rush County | 96 |
| Russell County | 142 |
| Saline County | 941 |
| Scott County | 160 |
| Sedgwick County | 10,927 |
| Seward County | 1,807 |
| Shawnee County | 3,318 |
| Sheridan County | 126 |
| Sherman County | 157 |
| Smith County | 19 |
| Stafford County | 70 |
| Stanton County | 84 |
| Stevens County | 188 |
| Sumner County | 255 |
| Thomas County | 229 |
| Trego County | 55 |
| Wabaunsee County | 81 |
| Wallace County | 29 |
| Washington County | 30 |
| Wichita County | 25 |
| Wilson County | 100 |
| Woodson County | 26 |
| Wyandotte County | 8,039 |
| Total | 72,968 |



- There were 70,855 cases from 105 counties with 859 deaths reported as of 9 a.m.
- There have been 3,370 of 43,208 cases that have been hospitalized.
- There have been 518,334 negative diagnostic tests conducted at KDHE and private labs.
- Age range is 0 years to 107 years (median 36 years)
- There have been 14,904 positive tests at KHEL and 51,097 at private labs.
- 35,109 cases are female and 34,672 are male and 1,074 unknown.

| Allen County Anderson County 123 Atchison County Barber County Barber County Barton County Bourbon County Brown County Butler County Chase County Chave County Cheyenne County Clay County Clay County Clay County C | | m 1 C |
|--|------------------|-------------|
| Anderson County Atchison County Barber County Barton County Bourbon County Brown County Butler County Chase County Cherokee County Clay County Clay County Clay County Comanche County Comanche County County Crawford County Crawford County County County County County County County Comanche County | County | Total Cases |
| Atchison County Barber County Barton County Bourbon County Brown County Butler County Chase County Chae County Cheyenne County Clark County Clay County Cloud County Comanche County Cowley County Cowley County Cou | | |
| Barber County 626 Bourbon County 246 Brown County 190 Butler County 1,294 Chase County 91 Chautauqua County 602 Cherokee County 61 Clay County 64 Cloud County 99 Coffey County 143 Comanche County 18 Cowley County 18 Crawford County 1,326 Decatur County 51 Dickinson County 267 Doniphan County 173 Douglas County 2,554 Edwards County 13 Ellis County 142 Finney County 142 Franklin County 2,342 Ford County 3,240 Franklin County 482 | | |
| Barton County 246 Bourbon County 190 Brown County 1,294 Chase County 91 Chautauqua County 602 Cheyenne County 61 Clay County 64 Cloud County 99 Coffey County 143 Comanche County 18 Cowley County 1326 Decatur County 51 Dickinson County 267 Doniphan County 173 Douglas County 2754 Edwards County 60 Elk County 132 Ellis County 132 Ellis County 132 Ellis County 132 Finney County 1324 Ford County 13240 Franklin County 142 | | |
| Bourbon County 190 Butler County 1,294 Chase County 91 Chautauqua County 24 Cherokee County 602 Cheyenne County 92 Clark County 64 Cloud County 99 Coffey County 143 Comanche County 18 Cowley County 18 Cowley County 1326 Decatur County 51 Dickinson County 173 Douglas County 267 Doniphan County 173 Ellis County 132 Ellis County 133 Ellis County 133 Ellis County 1342 Ford County 1342 Ford County 1342 Ford County 1342 | | |
| Brown County Butler County Chase County Chase County Cherokee County Cheyenne County Clark County Clay County Cloud County Coffey County Comanche County Cowley County Crawford County Dickinson County Douglas County Elk County Elk County Elk County Ellsworth County T1326 T1326 T254 T257 T257 T257 T257 T257 T257 T273 T273 T273 T273 T273 T273 T273 T27 | | |
| Butler County Chase County Chase County Cherokee County Cheyenne County Clark County Clay County Clay County Cloud County Coffey County Comanche County Cowley County Crawford County Decatur County Dickinson County Douglas County Elk County Elk County Elk County Ellsworth County T13 Ellsworth County T142 Finney County T24 Ford County T25 Ford County T24 T24 T25 T26 T27 T28 | | |
| Chase County91Chautauqua County24Cherokee County602Cheyenne County92Clark County61Clay County64Cloud County99Coffey County143Comanche County18Cowley County482Crawford County51Dickinson County267Doniphan County173Douglas County2,554Edwards County60Elk County13Ellis County1,273Ellsworth County142Finney County2,342Ford County3,240Franklin County482 | · | |
| Chautauqua County24Cherokee County602Cheyenne County92Clark County61Clay County64Cloud County99Coffey County143Comanche County18Cowley County482Crawford County51Dickinson County267Doniphan County173Douglas County2,554Edwards County60Elk County13Ellis County1,273Ellsworth County142Finney County2,342Ford County3,240Franklin County482 | | |
| Cherokee County602Cheyenne County92Clark County61Clay County64Cloud County99Coffey County143Comanche County18Cowley County482Crawford County51Dickinson County267Doniphan County173Douglas County2,554Edwards County60Elk County13Ellis County1,273Ellsworth County142Finney County2,342Ford County3,240Franklin County482 | Chase County | |
| Cheyenne County92Clark County61Clay County64Cloud County99Coffey County143Comanche County18Cowley County482Crawford County1,326Decatur County51Dickinson County267Doniphan County173Douglas County2,554Edwards County60Elk County13Ellis County1,273Ellsworth County142Finney County2,342Ford County3,240Franklin County482 | | |
| Clark County61Clay County64Cloud County99Coffey County143Comanche County18Cowley County482Crawford County1,326Decatur County51Dickinson County267Doniphan County173Douglas County2,554Edwards County60Elk County13Ellis County1,273Ellsworth County142Finney County2,342Ford County3,240Franklin County482 | Cherokee County | 602 |
| Clay County64Cloud County99Coffey County143Comanche County18Cowley County482Crawford County1,326Decatur County51Dickinson County267Doniphan County173Douglas County2,554Edwards County60Elk County13Ellis County1,273Ellsworth County142Finney County2,342Ford County3,240Franklin County482 | Cheyenne County | 92 |
| Cloud County99Coffey County143Comanche County18Cowley County482Crawford County1,326Decatur County51Dickinson County267Doniphan County173Douglas County2,554Edwards County60Elk County13Ellis County1,273Ellsworth County142Finney County2,342Ford County3,240Franklin County482 | Clark County | 61 |
| Coffey County143Comanche County18Cowley County482Crawford County1,326Decatur County51Dickinson County267Doniphan County173Douglas County2,554Edwards County60Elk County13Ellis County1,273Ellsworth County142Finney County2,342Ford County3,240Franklin County482 | Clay County | 64 |
| Comanche County18Cowley County482Crawford County1,326Decatur County51Dickinson County267Doniphan County173Douglas County2,554Edwards County60Elk County13Ellis County1,273Ellsworth County142Finney County2,342Ford County3,240Franklin County482 | Cloud County | 99 |
| Cowley County482Crawford County1,326Decatur County51Dickinson County267Doniphan County173Douglas County2,554Edwards County60Elk County13Ellis County1,273Ellsworth County142Finney County2,342Ford County3,240Franklin County482 | Coffey County | 143 |
| Crawford County1,326Decatur County51Dickinson County267Doniphan County173Douglas County2,554Edwards County60Elk County13Ellis County1,273Ellsworth County142Finney County2,342Ford County3,240Franklin County482 | Comanche County | 18 |
| Decatur County51Dickinson County267Doniphan County173Douglas County2,554Edwards County60Elk County13Ellis County1,273Ellsworth County142Finney County2,342Ford County3,240Franklin County482 | Cowley County | 482 |
| Dickinson County267Doniphan County173Douglas County2,554Edwards County60Elk County13Ellis County1,273Ellsworth County142Finney County2,342Ford County3,240Franklin County482 | Crawford County | 1,326 |
| Doniphan County173Douglas County2,554Edwards County60Elk County13Ellis County1,273Ellsworth County142Finney County2,342Ford County3,240Franklin County482 | Decatur County | 51 |
| Douglas County2,554Edwards County60Elk County13Ellis County1,273Ellsworth County142Finney County2,342Ford County3,240Franklin County482 | Dickinson County | 267 |
| Douglas County2,554Edwards County60Elk County13Ellis County1,273Ellsworth County142Finney County2,342Ford County3,240Franklin County482 | Doniphan County | 173 |
| Edwards County60Elk County13Ellis County1,273Ellsworth County142Finney County2,342Ford County3,240Franklin County482 | Douglas County | 2,554 |
| Elk County13Ellis County1,273Ellsworth County142Finney County2,342Ford County3,240Franklin County482 | | 60 |
| Ellsworth County142Finney County2,342Ford County3,240Franklin County482 | | 13 |
| Ellsworth County142Finney County2,342Ford County3,240Franklin County482 | | 1,273 |
| Finney County2,342Ford County3,240Franklin County482 | | |
| Ford County 3,240 Franklin County 482 | · · | |
| Franklin County 482 | | |
| | | |
| | Geary County | 512 |



| Gove County | 80 |
|--------------------|--------|
| Graham County | 46 |
| Grant County | 339 |
| Gray County | 163 |
| Greeley County | 25 |
| Greenwood County | 65 |
| Hamilton County | 56 |
| Harper County | 129 |
| Harvey County | 481 |
| Haskell County | 155 |
| Hodgeman County | 31 |
| Jackson County | 286 |
| Jefferson County | 248 |
| Jewell County | 21 |
| Johnson County | 13,410 |
| Kearny County | 131 |
| Kingman County | 119 |
| Kiowa County | 46 |
| Labette County | 330 |
| Lane County | 18 |
| Leavenworth County | 2,487 |
| Lincoln County | 17 |
| Linn County | 103 |
| Logan County | 61 |
| Lyon County | 1,121 |
| Marion County | 131 |
| Marshall County | 62 |
| McPherson County | 311 |
| Meade County | 155 |
| Miami County | 495 |
| Mitchell County | 56 |
| Montgomery County | 609 |
| Morris County | 52 |
| Morton County | 34 |
| Nemaha County | 242 |
| Neosho County | 206 |
| Ness County | 120 |
| Norton County | 198 |
| Osage County | 145 |
| Osborne County | 22 |
| Ottawa County | 104 |



| Pawnee County | 411 |
|---------------------|--------|
| Phillips County | 152 |
| Pottawatomie County | 347 |
| Pratt County | 98 |
| Rawlins County | 89 |
| Reno County | 1,636 |
| Republic County | 68 |
| Rice County | 112 |
| Riley County | 1,591 |
| Rooks County | 131 |
| Rush County | 94 |
| Russell County | 139 |
| Saline County | 909 |
| Scott County | 149 |
| Sedgwick County | 10,577 |
| Seward County | 1,783 |
| Shawnee County | 3,235 |
| Sheridan County | 111 |
| Sherman County | 128 |
| Smith County | 19 |
| Stafford County | 69 |
| Stanton County | 80 |
| Stevens County | 182 |
| Sumner County | 242 |
| Thomas County | 213 |
| Trego County | 51 |
| Wabaunsee County | 78 |
| Wallace County | 26 |
| Washington County | 28 |
| Wichita County | 20 |
| Wilson County | 100 |
| Woodson County | 26 |
| Wyandotte County | 7,917 |
| Totals | 70,855 |



- There were 69,155 cases from 105 counties with 838 deaths reported as of 9 a.m.
- There have been 3,309 of 42,070 cases that have been hospitalized.
- There have been 510,672 negative diagnostic tests conducted at KDHE and private labs.
- Age range is 0 years to 107 years (median 36 years)
- There have been 14,741 positive tests at KHEL and 49,769 at private labs.
- 34,267 cases are female and 33,862 are male and 1,026 unknown.

| County | Total Cases |
|-------------------|-------------|
| Allen County | 81 |
| Anderson County | 111 |
| Atchison County | 399 |
| Barber County | 31 |
| Barton County | 601 |
| Bourbon County | 241 |
| Brown County | 182 |
| Butler County | 1,227 |
| Chase County | 85 |
| Chautauqua County | 24 |
| Cherokee County | 593 |
| Cheyenne County | 90 |
| Clark County | 60 |
| Clay County | 60 |
| Cloud County | 96 |
| Coffey County | 139 |
| Comanche County | 18 |
| Cowley County | 464 |
| Crawford County | 1,294 |
| Decatur County | 44 |
| Dickinson County | 261 |
| Doniphan County | 157 |
| Douglas County | 2,514 |
| Edwards County | 59 |
| Elk County | 13 |
| Ellis County | 1,235 |
| Ellsworth County | 133 |
| Finney County | 2,299 |
| Ford County | 3,203 |
| Franklin County | 472 |
| Geary County | 492 |



| Gove County | 75 |
|--------------------|--------|
| Graham County | 44 |
| Grant County | 334 |
| Gray County | 157 |
| Greeley County | 23 |
| Greenwood County | 62 |
| Hamilton County | 52 |
| Harper County | 125 |
| Harvey County | 465 |
| Haskell County | 154 |
| Hodgeman County | 30 |
| Jackson County | 279 |
| Jefferson County | 238 |
| Jewell County | 20 |
| Johnson County | 13,167 |
| Kearny County | 123 |
| Kingman County | 114 |
| Kiowa County | 42 |
| Labette County | 316 |
| Lane County | 17 |
| Leavenworth County | 2,449 |
| Lincoln County | 16 |
| Linn County | 101 |
| Logan County | 60 |
| Lyon County | 1,106 |
| Marion County | 126 |
| Marshall County | 58 |
| McPherson County | 297 |
| Meade County | 152 |
| Miami County | 480 |
| Mitchell County | 55 |
| Montgomery County | 582 |
| Morris County | 50 |
| Morton County | 31 |
| Nemaha County | 217 |
| Neosho County | 201 |
| Ness County | 112 |
| Norton County | 188 |
| Osage County | 135 |
| Osborne County | 20 |
| Ottawa County | 97 |



| Pawnee County | 409 |
|---------------------|--------|
| Phillips County | 150 |
| Pottawatomie County | 335 |
| Pratt County | 94 |
| Rawlins County | 84 |
| Reno County | 1,564 |
| Republic County | 63 |
| Rice County | 106 |
| Riley County | 1,579 |
| Rooks County | 130 |
| Rush County | 90 |
| Russell County | 131 |
| Saline County | 897 |
| Scott County | 138 |
| Sedgwick County | 10,298 |
| Seward County | 1,748 |
| Shawnee County | 3,180 |
| Sheridan County | 95 |
| Sherman County | 121 |
| Smith County | 19 |
| Stafford County | 69 |
| Stanton County | 79 |
| Stevens County | 176 |
| Sumner County | 234 |
| Thomas County | 202 |
| Trego County | 48 |
| Wabaunsee County | 77 |
| Wallace County | 23 |
| Washington County | 26 |
| Wichita County | 13 |
| Wilson County | 93 |
| Woodson County | 26 |
| Wyandotte County | 7,810 |
| Totals | 69,155 |



- There were 67,862 cases from 105 counties with 771 deaths reported as of 9 a.m.
- There have been 3,239 of 40,964 cases that have been hospitalized.
- There have been 504,219 negative diagnostic tests conducted at KDHE and private labs.
- Age range is 0 years to 107 years (median 36 years)
- There have been 14,666 positive tests at KHEL and 48,775 at private labs.
- 33,618 cases are female and 33,238 are male and 1,006 unknown.

| C b | Takal Casas |
|-------------------|-------------|
| County | Total Cases |
| Allen County | 81 |
| Anderson County | 101 |
| Atchison County | 385 |
| Barber County | 25 |
| Barton County | 590 |
| Bourbon County | 232 |
| Brown County | 176 |
| Butler County | 1,165 |
| Chase County | 85 |
| Chautauqua County | 24 |
| Cherokee County | 585 |
| Cheyenne County | 85 |
| Clark County | 59 |
| Clay County | 59 |
| Cloud County | 89 |
| Coffey County | 137 |
| Comanche County | 18 |
| Cowley County | 454 |
| Crawford County | 1,256 |
| Decatur County | 41 |
| Dickinson County | 255 |
| Doniphan County | 154 |
| Douglas County | 2,478 |
| Edwards County | 60 |
| Elk County | 12 |
| Ellis County | 1,211 |
| Ellsworth County | 130 |
| Finney County | 2,266 |
| Ford County | 3,174 |
| Franklin County | 469 |



| 482 |
|--------|
| 72 |
| 45 |
| 318 |
| 152 |
| 24 |
| 60 |
| 50 |
| 124 |
| 452 |
| 147 |
| 30 |
| 275 |
| 233 |
| 20 |
| 12,932 |
| 117 |
| 117 |
| 41 |
| 291 |
| 17 |
| 2,429 |
| 16 |
| 98 |
| 57 |
| 1,097 |
| 123 |
| 55 |
| 292 |
| 156 |
| 469 |
| 55 |
| 562 |
| 48 |
| 30 |
| 201 |
| 193 |
| 107 |
| 171 |
| 132 |
| 19 |
| |



| Ottawa County | 94 |
|---------------------|--------|
| Pawnee County | 406 |
| Phillips County | 147 |
| Pottawatomie County | 327 |
| Pratt County | 89 |
| Rawlins County | 82 |
| Reno County | 1,521 |
| Republic County | 61 |
| Rice County | 103 |
| Riley County | 1,563 |
| Rooks County | 128 |
| Rush County | 88 |
| Russell County | 129 |
| Saline County | 870 |
| Scott County | 132 |
| Sedgwick County | 10,149 |
| Seward County | 1,724 |
| Shawnee County | 3,116 |
| Sheridan County | 76 |
| Sherman County | 116 |
| Smith County | 17 |
| Stafford County | 68 |
| Stanton County | 79 |
| Stevens County | 175 |
| Sumner County | 233 |
| Thomas County | 197 |
| Trego County | 45 |
| Wabaunsee County | 76 |
| Wallace County | 23 |
| Washington County | 27 |
| Wichita County | 11 |
| Wilson County | 84 |
| Woodson County | 25 |
| Wyandotte County | 7,721 |
| Totals | 67,862 |



- There were 65,807 cases from 105 counties with 763 deaths reported as of 9 a.m. The increase in deaths is in part attributed to those identified through review of the Office of Vital Statistics.
- There have been 3,185 of 40,215 cases that have been hospitalized.
- There have been 494,382 negative diagnostic tests conducted at KDHE and private labs.
- Age range is 0 years to 107 years (median 36 years)
- There have been 14,431 positive tests at KHEL and 47,203 at private labs.
- 32,601 cases are female and 32,230 are male and 976 unknown.

| County | Total Cases |
|-------------------|-------------|
| Allen County | 79 |
| Anderson County | 90 |
| Atchison County | 355 |
| Barber County | 20 |
| Barton County | 557 |
| Bourbon County | 226 |
| Brown County | 167 |
| Butler County | 1,112 |
| Chase County | 85 |
| Chautauqua County | 25 |
| Cherokee County | 568 |
| Cheyenne County | 83 |
| Clark County | 57 |
| Clay County | 58 |
| Cloud County | 86 |
| Coffey County | 136 |
| Comanche County | 18 |
| Cowley County | 436 |
| Crawford County | 1,223 |
| Decatur County | 38 |
| Dickinson County | 244 |
| Doniphan County | 140 |
| Douglas County | 2,423 |
| Edwards County | 56 |
| Elk County | 11 |
| Ellis County | 1,178 |
| Ellsworth County | 124 |
| Finney County | 2,214 |
| Ford County | 3,094 |



| 444 |
|--------|
| 470 |
| 60 |
| 43 |
| 310 |
| 143 |
| 23 |
| 54 |
| 50 |
| 121 |
| 427 |
| 144 |
| 30 |
| 273 |
| 222 |
| 19 |
| 12,620 |
| 110 |
| 109 |
| 32 |
| 278 |
| 16 |
| 2,386 |
| 15 |
| 94 |
| 45 |
| 1,079 |
| 121 |
| 50 |
| 281 |
| 151 |
| 452 |
| 53 |
| 538 |
| 47 |
| 27 |
| 179 |
| 184 |
| 105 |
| 130 |
| 124 |
| |



| Osborne County | 14 |
|---------------------|--------|
| Ottawa County | 91 |
| Pawnee County | 401 |
| Phillips County | 143 |
| Pottawatomie County | 316 |
| Pratt County | 84 |
| Rawlins County | 70 |
| Reno County | 1,387 |
| Republic County | 55 |
| Rice County | 97 |
| Riley County | 1,534 |
| Rooks County | 123 |
| Rush County | 81 |
| Russell County | 128 |
| Saline County | 845 |
| Scott County | 127 |
| Sedgwick County | 9,839 |
| Seward County | 1,705 |
| Shawnee County | 3,020 |
| Sheridan County | 63 |
| Sherman County | 107 |
| Smith County | 13 |
| Stafford County | 67 |
| Stanton County | 76 |
| Stevens County | 169 |
| Sumner County | 227 |
| Thomas County | 190 |
| Trego County | 45 |
| Wabaunsee County | 74 |
| Wallace County | 20 |
| Washington County | 26 |
| Wichita County | 8 |
| Wilson County | 81 |
| Woodson County | 25 |
| Wyandotte County | 7,594 |
| Totals | 65,807 |





- There were 63,952 cases from 105 counties with 723 deaths reported as of 9 a.m.
- There have been 3,121 of 39,193 cases that have been hospitalized.
- There have been 485,446 negative diagnostic tests conducted at KDHE and private labs.
- Age range is 0 years to 107 years (median 36 years)
- There have been 14,171 positive tests at KHEL and 45,830 at private labs.
- 31,682 cases are female and 31,310 are male and 960 unknown.

| County | Total Cases |
|-------------------|-------------|
| Allon County | 79 |
| And organ Country | + |
| Anderson County | 87 |
| Atchison County | 346 |
| Barber County | 14 |
| Barton County | 536 |
| Bourbon County | 190 |
| Brown County | 161 |
| Butler County | 1,064 |
| Chase County | 85 |
| Chautauqua County | 24 |
| Cherokee County | 557 |
| Cheyenne County | 78 |
| Clark County | 56 |
| Clay County | 55 |
| Cloud County | 76 |
| Coffey County | 132 |
| Comanche County | 16 |
| Cowley County | 426 |
| Crawford County | 1,191 |
| Decatur County | 29 |
| Dickinson County | 239 |
| Doniphan County | 123 |
| Douglas County | 2,361 |
| Edwards County | 55 |
| Elk County | 11 |
| Ellis County | 1,141 |
| Ellsworth County | 76 |
| Finney County | 2,184 |
| Ford County | 3,034 |
| Franklin County | 435 |
| Geary County | 463 |



| Gove County | 53 |
|--------------------|--------|
| Graham County | 41 |
| Grant County | 304 |
| Gray County | 137 |
| Greeley County | 19 |
| Greenwood County | 52 |
| Hamilton County | 48 |
| Harper County | 120 |
| Harvey County | 394 |
| Haskell County | 140 |
| Hodgeman County | 30 |
| Jackson County | 266 |
| Jefferson County | 216 |
| Jewell County | 17 |
| Johnson County | 12,329 |
| Kearny County | 103 |
| Kingman County | 105 |
| Kiowa County | 29 |
| Labette County | 264 |
| Lane County | 16 |
| Leavenworth County | 2,349 |
| Lincoln County | 15 |
| Linn County | 90 |
| Logan County | 41 |
| Lyon County | 1,060 |
| Marion County | 113 |
| Marshall County | 43 |
| McPherson County | 273 |
| Meade County | 147 |
| Miami County | 444 |
| Mitchell County | 48 |
| Montgomery County | 516 |
| Morris County | 45 |
| Morton County | 22 |
| Nemaha County | 161 |
| Neosho County | 181 |
| Ness County | 100 |
| Norton County | 60 |
| Osage County | 118 |
| Osborne County | 14 |
| Ottawa County | 78 |



| Pawnee County | 399 |
|---------------------|--------|
| Phillips County | 139 |
| Pottawatomie County | 308 |
| Pratt County | 82 |
| Rawlins County | 67 |
| Reno County | 1,301 |
| Republic County | 50 |
| Rice County | 92 |
| Riley County | 1,520 |
| Rooks County | 118 |
| Rush County | 76 |
| Russell County | 121 |
| Saline County | 824 |
| Scott County | 123 |
| Sedgwick County | 9,599 |
| Seward County | 1,677 |
| Shawnee County | 2,975 |
| Sheridan County | 50 |
| Sherman County | 57 |
| Smith County | 12 |
| Stafford County | 65 |
| Stanton County | 71 |
| Stevens County | 160 |
| Sumner County | 221 |
| Thomas County | 181 |
| Trego County | 43 |
| Wabaunsee County | 72 |
| Wallace County | 20 |
| Washington County | 25 |
| Wichita County | 7 |
| Wilson County | 71 |
| Woodson County | 24 |
| Wyandotte County | 7,477 |
| Totals | 63,952 |



- There were 65,807 cases from 105 counties with 763 deaths reported as of 9 a.m. The increase in deaths is in part attributed to those identified through review of the Office of Vital Statistics.
- There have been 3,185 of 40,215 cases that have been hospitalized.
- There have been 494,382 negative diagnostic tests conducted at KDHE and private labs.
- Age range is 0 years to 107 years (median 36 years)
- There have been 14,431 positive tests at KHEL and 47,203 at private labs.
- 32,601 cases are female and 32,230 are male and 976 unknown.

| County | Total Cases |
|-------------------|-------------|
| Allen County | 79 |
| Anderson County | 90 |
| Atchison County | 355 |
| Barber County | 20 |
| Barton County | 557 |
| Bourbon County | 226 |
| Brown County | 167 |
| Butler County | 1,112 |
| Chase County | 85 |
| Chautauqua County | 25 |
| Cherokee County | 568 |
| Cheyenne County | 83 |
| Clark County | 57 |
| Clay County | 58 |
| Cloud County | 86 |
| Coffey County | 136 |
| Comanche County | 18 |
| Cowley County | 436 |
| Crawford County | 1,223 |
| Decatur County | 38 |
| Dickinson County | 244 |
| Doniphan County | 140 |
| Douglas County | 2,423 |
| Edwards County | 56 |
| Elk County | 11 |
| Ellis County | 1,178 |
| Ellsworth County | 124 |
| Finney County | 2,214 |
| Ford County | 3,094 |



| 444 |
|--------|
| 470 |
| 60 |
| 43 |
| 310 |
| 143 |
| 23 |
| 54 |
| 50 |
| 121 |
| 427 |
| 144 |
| 30 |
| 273 |
| 222 |
| 19 |
| 12,620 |
| 110 |
| 109 |
| 32 |
| 278 |
| 16 |
| 2,386 |
| 15 |
| 94 |
| 45 |
| 1,079 |
| 121 |
| 50 |
| 281 |
| 151 |
| 452 |
| 53 |
| 538 |
| 47 |
| 27 |
| 179 |
| 184 |
| 105 |
| 130 |
| 124 |
| |



| Osborne County | 14 |
|---------------------|--------|
| Ottawa County | 91 |
| Pawnee County | 401 |
| Phillips County | 143 |
| Pottawatomie County | 316 |
| Pratt County | 84 |
| Rawlins County | 70 |
| Reno County | 1,387 |
| Republic County | 55 |
| Rice County | 97 |
| Riley County | 1,534 |
| Rooks County | 123 |
| Rush County | 81 |
| Russell County | 128 |
| Saline County | 845 |
| Scott County | 127 |
| Sedgwick County | 9,839 |
| Seward County | 1,705 |
| Shawnee County | 3,020 |
| Sheridan County | 63 |
| Sherman County | 107 |
| Smith County | 13 |
| Stafford County | 67 |
| Stanton County | 76 |
| Stevens County | 169 |
| Sumner County | 227 |
| Thomas County | 190 |
| Trego County | 45 |
| Wabaunsee County | 74 |
| Wallace County | 20 |
| Washington County | 26 |
| Wichita County | 8 |
| Wilson County | 81 |
| Woodson County | 25 |
| Wyandotte County | 7,594 |
| Totals | 65,807 |





- There were 63,952 cases from 105 counties with 723 deaths reported as of 9 a.m.
- There have been 3,121 of 39,193 cases that have been hospitalized.
- There have been 485,446 negative diagnostic tests conducted at KDHE and private labs.
- Age range is 0 years to 107 years (median 36 years)
- There have been 14,171 positive tests at KHEL and 45,830 at private labs.
- 31,682 cases are female and 31,310 are male and 960 unknown.

| County | Total Cases |
|-------------------|-------------|
| Allon County | 79 |
| And organ Country | + |
| Anderson County | 87 |
| Atchison County | 346 |
| Barber County | 14 |
| Barton County | 536 |
| Bourbon County | 190 |
| Brown County | 161 |
| Butler County | 1,064 |
| Chase County | 85 |
| Chautauqua County | 24 |
| Cherokee County | 557 |
| Cheyenne County | 78 |
| Clark County | 56 |
| Clay County | 55 |
| Cloud County | 76 |
| Coffey County | 132 |
| Comanche County | 16 |
| Cowley County | 426 |
| Crawford County | 1,191 |
| Decatur County | 29 |
| Dickinson County | 239 |
| Doniphan County | 123 |
| Douglas County | 2,361 |
| Edwards County | 55 |
| Elk County | 11 |
| Ellis County | 1,141 |
| Ellsworth County | 76 |
| Finney County | 2,184 |
| Ford County | 3,034 |
| Franklin County | 435 |
| Geary County | 463 |



| Gove County | 53 |
|--------------------|--------|
| Graham County | 41 |
| Grant County | 304 |
| Gray County | 137 |
| Greeley County | 19 |
| Greenwood County | 52 |
| Hamilton County | 48 |
| Harper County | 120 |
| Harvey County | 394 |
| Haskell County | 140 |
| Hodgeman County | 30 |
| Jackson County | 266 |
| Jefferson County | 216 |
| Jewell County | 17 |
| Johnson County | 12,329 |
| Kearny County | 103 |
| Kingman County | 105 |
| Kiowa County | 29 |
| Labette County | 264 |
| Lane County | 16 |
| Leavenworth County | 2,349 |
| Lincoln County | 15 |
| Linn County | 90 |
| Logan County | 41 |
| Lyon County | 1,060 |
| Marion County | 113 |
| Marshall County | 43 |
| McPherson County | 273 |
| Meade County | 147 |
| Miami County | 444 |
| Mitchell County | 48 |
| Montgomery County | 516 |
| Morris County | 45 |
| Morton County | 22 |
| Nemaha County | 161 |
| Neosho County | 181 |
| Ness County | 100 |
| Norton County | 60 |
| Osage County | 118 |
| Osborne County | 14 |
| Ottawa County | 78 |



| Pawnee County | 399 |
|---------------------|--------|
| Phillips County | 139 |
| Pottawatomie County | 308 |
| Pratt County | 82 |
| Rawlins County | 67 |
| Reno County | 1,301 |
| Republic County | 50 |
| Rice County | 92 |
| Riley County | 1,520 |
| Rooks County | 118 |
| Rush County | 76 |
| Russell County | 121 |
| Saline County | 824 |
| Scott County | 123 |
| Sedgwick County | 9,599 |
| Seward County | 1,677 |
| Shawnee County | 2,975 |
| Sheridan County | 50 |
| Sherman County | 57 |
| Smith County | 12 |
| Stafford County | 65 |
| Stanton County | 71 |
| Stevens County | 160 |
| Sumner County | 221 |
| Thomas County | 181 |
| Trego County | 43 |
| Wabaunsee County | 72 |
| Wallace County | 20 |
| Washington County | 25 |
| Wichita County | 7 |
| Wilson County | 71 |
| Woodson County | 24 |
| Wyandotte County | 7,477 |
| Totals | 63,952 |



- There were 63,952 cases from 105 counties with 723 deaths reported as of 9 a.m.
- There have been 3,121 of 39,193 cases that have been hospitalized.
- There have been 485,446 negative diagnostic tests conducted at KDHE and private labs.
- Age range is 0 years to 107 years (median 36 years)
- There have been 14,171 positive tests at KHEL and 45,830 at private labs.
- 31,682 cases are female and 31,310 are male and 960 unknown.

| County | Total Cases |
|-------------------|-------------|
| Allon County | 79 |
| And organ Country | + |
| Anderson County | 87 |
| Atchison County | 346 |
| Barber County | 14 |
| Barton County | 536 |
| Bourbon County | 190 |
| Brown County | 161 |
| Butler County | 1,064 |
| Chase County | 85 |
| Chautauqua County | 24 |
| Cherokee County | 557 |
| Cheyenne County | 78 |
| Clark County | 56 |
| Clay County | 55 |
| Cloud County | 76 |
| Coffey County | 132 |
| Comanche County | 16 |
| Cowley County | 426 |
| Crawford County | 1,191 |
| Decatur County | 29 |
| Dickinson County | 239 |
| Doniphan County | 123 |
| Douglas County | 2,361 |
| Edwards County | 55 |
| Elk County | 11 |
| Ellis County | 1,141 |
| Ellsworth County | 76 |
| Finney County | 2,184 |
| Ford County | 3,034 |
| Franklin County | 435 |
| Geary County | 463 |



| Gove County | 53 |
|--------------------|--------|
| Graham County | 41 |
| Grant County | 304 |
| Gray County | 137 |
| Greeley County | 19 |
| Greenwood County | 52 |
| Hamilton County | 48 |
| Harper County | 120 |
| Harvey County | 394 |
| Haskell County | 140 |
| Hodgeman County | 30 |
| Jackson County | 266 |
| Jefferson County | 216 |
| Jewell County | 17 |
| Johnson County | 12,329 |
| Kearny County | 103 |
| Kingman County | 105 |
| Kiowa County | 29 |
| Labette County | 264 |
| Lane County | 16 |
| Leavenworth County | 2,349 |
| Lincoln County | 15 |
| Linn County | 90 |
| Logan County | 41 |
| Lyon County | 1,060 |
| Marion County | 113 |
| Marshall County | 43 |
| McPherson County | 273 |
| Meade County | 147 |
| Miami County | 444 |
| Mitchell County | 48 |
| Montgomery County | 516 |
| Morris County | 45 |
| Morton County | 22 |
| Nemaha County | 161 |
| Neosho County | 181 |
| Ness County | 100 |
| Norton County | 60 |
| Osage County | 118 |
| Osborne County | 14 |
| Ottawa County | 78 |



Updated 10/7/2020

| Pawnee County | 399 |
|---------------------|--------|
| Phillips County | 139 |
| Pottawatomie County | 308 |
| Pratt County | 82 |
| Rawlins County | 67 |
| Reno County | 1,301 |
| Republic County | 50 |
| Rice County | 92 |
| Riley County | 1,520 |
| Rooks County | 118 |
| Rush County | 76 |
| Russell County | 121 |
| Saline County | 824 |
| Scott County | 123 |
| Sedgwick County | 9,599 |
| Seward County | 1,677 |
| Shawnee County | 2,975 |
| Sheridan County | 50 |
| Sherman County | 57 |
| Smith County | 12 |
| Stafford County | 65 |
| Stanton County | 71 |
| Stevens County | 160 |
| Sumner County | 221 |
| Thomas County | 181 |
| Trego County | 43 |
| Wabaunsee County | 72 |
| Wallace County | 20 |
| Washington County | 25 |
| Wichita County | 7 |
| Wilson County | 71 |
| Woodson County | 24 |
| Wyandotte County | 7,477 |
| Totals | 63,952 |



Updated 10/5/2020

- There were 62,708 cases from 105 counties with 706 deaths reported as of 9 a.m.
- There have been 3,036 of 37,891 cases that have been hospitalized.
- There have been 478,398 negative diagnostic tests conducted at KDHE and private labs.
- Age range is 0 years to 107 years (median 36 years)
- There have been 14,040 positive tests at KHEL and 45,027 at private labs.
- 31,014 cases are female and 30,742 are male and 952 unknown.

| Comment | Tatal Casas |
|-------------------|-------------|
| County | Total Cases |
| Allen County | 76 |
| Anderson County | 84 |
| Atchison County | 326 |
| Barber County | 13 |
| Barton County | 516 |
| Bourbon County | 185 |
| Brown County | 152 |
| Butler County | 1,046 |
| Chase County | 85 |
| Chautauqua County | 22 |
| Cherokee County | 540 |
| Cheyenne County | 76 |
| Clark County | 55 |
| Clay County | 55 |
| Cloud County | 74 |
| Coffey County | 132 |
| Comanche County | 14 |
| Cowley County | 420 |
| Crawford County | 1,163 |
| Decatur County | 30 |
| Dickinson County | 231 |
| Doniphan County | 120 |
| Douglas County | 2,324 |
| Edwards County | 54 |
| Elk County | 9 |
| Ellis County | 1,118 |
| Ellsworth County | 71 |
| Finney County | 2,159 |
| Ford County | 2,986 |
| Franklin County | 431 |
| Geary County | 453 |



Updated 10/5/2020

| Gove County | 45 |
|-----------------------------|--------|
| Graham County | 40 |
| Grant County | 300 |
| Gray County | 133 |
| Greeley County | 16 |
| Greenwood County | 51 |
| Hamilton County | 48 |
| | 120 |
| Harper County Harvey County | 386 |
| Haskell County | 136 |
| | 28 |
| Hodgeman County | 256 |
| Jackson County | |
| Jefferson County | 213 |
| Jewell County | 17 |
| Johnson County | 12,071 |
| Kearny County | 104 |
| Kingman County | 104 |
| Kiowa County | 29 |
| Labette County | 254 |
| Lane County | 16 |
| Leavenworth County | 2,324 |
| Lincoln County | 15 |
| Linn County | 88 |
| Logan County | 40 |
| Lyon County | 1,051 |
| Marion County | 110 |
| Marshall County | 40 |
| McPherson County | 267 |
| Meade County | 143 |
| Miami County | 428 |
| Mitchell County | 48 |
| Montgomery County | 486 |
| Morris County | 44 |
| Morton County | 20 |
| Nemaha County | 147 |
| Neosho County | 175 |
| Ness County | 95 |
| Norton County | 46 |
| Osage County | 117 |
| Osborne County | 12 |
| Ottawa County | 61 |



Updated 10/5/2020

| Pawnee County | 397 |
|---------------------|--------|
| Phillips County | 133 |
| Pottawatomie County | 296 |
| Pratt County | 79 |
| Rawlins County | 65 |
| Reno County | 1,245 |
| | 49 |
| Republic County | |
| Rice County | 1 503 |
| Riley County | 1,503 |
| Rooks County | 117 |
| Rush County | 75 |
| Russell County | 117 |
| Saline County | 810 |
| Scott County | 119 |
| Sedgwick County | 9,509 |
| Seward County | 1,640 |
| Shawnee County | 2,925 |
| Sheridan County | 40 |
| Sherman County | 48 |
| Smith County | 12 |
| Stafford County | 63 |
| Stanton County | 71 |
| Stevens County | 158 |
| Sumner County | 219 |
| Thomas County | 177 |
| Trego County | 43 |
| Wabaunsee County | 72 |
| Wallace County | 19 |
| Washington County | 24 |
| Wichita County | 5 |
| Wilson County | 69 |
| Woodson County | 24 |
| Wyandotte County | 7,353 |
| Totals | 62,708 |



Updated 10/2/2020

- There were 61,111 cases from 105 counties with 698 deaths reported as of 9 a.m.
- There have been 2,983 of 37,156 cases that have been hospitalized.
- There have been 470,006 negative diagnostic tests conducted at KDHE and private labs.
- Age range is 0 years to 107 years (median 35 years)
- There have been 13,860 positive tests at KHEL and 43,902 at private labs.
- 30,196 cases are female and 29,984 are male and 931 unknown.

| C 1 | To tal Caraca |
|-------------------|---------------|
| County | Total Cases |
| Allen County | 69 |
| Anderson County | 83 |
| Atchison County | 317 |
| Barber County | 11 |
| Barton County | 488 |
| Bourbon County | 182 |
| Brown County | 145 |
| Butler County | 1,012 |
| Chase County | 83 |
| Chautauqua County | 21 |
| Cherokee County | 529 |
| Cheyenne County | 72 |
| Clark County | 55 |
| Clay County | 53 |
| Cloud County | 74 |
| Coffey County | 127 |
| Comanche County | 12 |
| Cowley County | 407 |
| Crawford County | 1,128 |
| Decatur County | 27 |
| Dickinson County | 222 |
| Doniphan County | 118 |
| Douglas County | 2,275 |
| Edwards County | 52 |
| Elk County | 7 |
| Ellis County | 1,085 |
| Ellsworth County | 62 |
| Finney County | 2,087 |
| Ford County | 2,942 |
| Franklin County | 406 |
| Geary County | 440 |



Updated 10/2/2020

| 39 |
|--------|
| 40 |
| 281 |
| 129 |
| 13 |
| 50 |
| |
| 47 |
| 120 |
| 371 |
| 128 |
| 25 |
| 253 |
| 200 |
| 17 |
| 11,800 |
| 102 |
| 102 |
| 27 |
| 253 |
| 16 |
| 2,293 |
| 14 |
| 87 |
| 35 |
| 1,040 |
| 103 |
| 36 |
| 262 |
| 140 |
| 418 |
| 46 |
| 457 |
| 43 |
| 21 |
| 136 |
| 162 |
| 93 |
| 40 |
| 115 |
| 12 |
| 59 |
| |



Updated 10/2/2020

| Pawnee County | 393 |
|---------------------|--------|
| Phillips County | 131 |
| Pottawatomie County | 288 |
| Pratt County | 77 |
| Rawlins County | 54 |
| Reno County | 1,200 |
| Republic County | 49 |
| Rice County | 86 |
| Riley County | 1,459 |
| Rooks County | 115 |
| Rush County | 73 |
| Russell County | 108 |
| Saline County | 756 |
| Scott County | 107 |
| Sedgwick County | 9,276 |
| Seward County | 1,600 |
| Shawnee County | 2,864 |
| Sheridan County | 32 |
| Sherman County | 44 |
| Smith County | 10 |
| Stafford County | 60 |
| Stanton County | 71 |
| Stevens County | 150 |
| Sumner County | 213 |
| Thomas County | 161 |
| Trego County | 40 |
| Wabaunsee County | 72 |
| Wallace County | 19 |
| Washington County | 22 |
| Wichita County | 5 |
| Wilson County | 65 |
| Woodson County | 24 |
| Wyandotte County | 7,271 |
| Totals | 61,111 |



Updated 9/30/2020

- There were 59,749 cases from 105 counties with 678 deaths reported as of 9 a.m. *Death increase due in part to review of Vital Statistics.
- There have been 2,917 of 36,164 cases that have been hospitalized.
- There have been 461,701 negative diagnostic tests conducted at KDHE and private labs.
- Age range is 0 years to 107 years (median 35 years)
- There have been 13,725 positive tests at KHEL and 42,896 at private labs.
- 29,453 cases are female and 29,377 are male and 919 unknown.

| <u> </u> | m . 10 |
|-------------------|-------------|
| County | Total Cases |
| Allen County | 61 |
| Anderson County | 80 |
| Atchison County | 308 |
| Barber County | 9 |
| Barton County | 461 |
| Bourbon County | 178 |
| Brown County | 137 |
| Butler County | 985 |
| Chase County | 82 |
| Chautauqua County | 19 |
| Cherokee County | 511 |
| Cheyenne County | 68 |
| Clark County | 52 |
| Clay County | 52 |
| Cloud County | 71 |
| Coffey County | 124 |
| Comanche County | 12 |
| Cowley County | 401 |
| Crawford County | 1,098 |
| Decatur County | 25 |
| Dickinson County | 208 |
| Doniphan County | 114 |
| Douglas County | 2,241 |
| Edwards County | 51 |
| Elk County | 6 |
| Ellis County | 1,026 |
| Ellsworth County | 58 |
| Finney County | 2,066 |
| Ford County | 2,902 |
| Franklin County | 393 |
| Geary County | 427 |



Updated 9/30/2020

| Cova County | 37 |
|----------------------------|--------|
| Gove County Graham County | 35 |
| Graham County Grant County | 274 |
| | |
| Gray County | 127 |
| Greeley County | 9 |
| Greenwood County | 49 |
| Hamilton County | 46 |
| Harper County | 120 |
| Harvey County | 361 |
| Haskell County | 126 |
| Hodgeman County | 24 |
| Jackson County | 246 |
| Jefferson County | 196 |
| Jewell County | 17 |
| Johnson County | 11,575 |
| Kearny County | 100 |
| Kingman County | 100 |
| Kiowa County | 28 |
| Labette County | 246 |
| Lane County | 14 |
| Leavenworth County | 2,258 |
| Lincoln County | 14 |
| Linn County | 83 |
| Logan County | 29 |
| Lyon County | 1,032 |
| Marion County | 102 |
| Marshall County | 30 |
| McPherson County | 256 |
| Meade County | 136 |
| Miami County | 412 |
| Mitchell County | 46 |
| Montgomery County | 435 |
| Morris County | 41 |
| Morton County | 17 |
| Nemaha County | 128 |
| Neosho County | 155 |
| Ness County | 92 |
| Norton County | 35 |
| Osage County | 114 |
| Osborne County | 114 |
| • | 58 |
| Ottawa County | 30 |



Updated 9/30/2020

| Pawnee County | 385 |
|---------------------|--------|
| Phillips County | 122 |
| Pottawatomie County | 278 |
| Pratt County | 74 |
| Rawlins County | 44 |
| Reno County | 1,155 |
| Republic County | 49 |
| Rice County | 84 |
| Riley County | 1,422 |
| Rooks County | 99 |
| Rush County | 66 |
| Russell County | 97 |
| Saline County | 744 |
| Scott County | 105 |
| Sedgwick County | 9,102 |
| Seward County | 1,571 |
| Shawnee County | 2,804 |
| Sheridan County | 28 |
| Sherman County | 42 |
| Smith County | 8 |
| Stafford County | 59 |
| Stanton County | 67 |
| Stevens County | 138 |
| Sumner County | 208 |
| Thomas County | 152 |
| Trego County | 38 |
| Wabaunsee County | 72 |
| Wallace County | 19 |
| Washington County | 22 |
| Wichita County | 5 |
| Wilson County | 64 |
| Woodson County | 23 |
| Wyandotte County | 7,163 |
| Totals | 59,749 |



Updated 9/28/2020

- There were 58,629 cases from 105 counties with 637 deaths reported as of 9 a.m.
- There have been 2,852 of 34,930 cases that have been hospitalized.
- There have been 455,280 negative diagnostic tests conducted at KDHE and private labs.
- Age range is 0 years to 107 years (median 35 years)
- There have been 13,625 positive tests at KHEL and 42,155 at private labs.
- 28,837 cases are female and 28,872 are male and 920 unknown.

| County | Total Cases |
|-------------------|-------------|
| Allen County | 59 |
| Anderson County | 77 |
| Atchison County | 298 |
| Barber County | 6 |
| Barton County | 442 |
| Bourbon County | 175 |
| Brown County | 125 |
| Butler County | 958 |
| Chase County | 80 |
| Chautauqua County | 19 |
| Cherokee County | 495 |
| Cheyenne County | 62 |
| Clark County | 50 |
| Clay County | 51 |
| Cloud County | 71 |
| Coffey County | 120 |
| Comanche County | 12 |
| Cowley County | 389 |
| Crawford County | 1,070 |
| Decatur County | 21 |
| Dickinson County | 196 |
| Doniphan County | 106 |
| Douglas County | 2,185 |
| Edwards County | 50 |
| Elk County | 6 |
| Ellis County | 989 |
| Ellsworth County | 54 |
| Finney County | 2,055 |
| Ford County | 2,859 |
| Franklin County | 377 |
| Geary County | 424 |



Updated 9/28/2020

| Gove County | 33 |
|--------------------|--------|
| Graham County | 34 |
| Grant County | 261 |
| Gray County | 125 |
| Greeley County | 8 |
| Greenwood County | 49 |
| Hamilton County | 46 |
| Harper County | 120 |
| Harvey County | 361 |
| Haskell County | 120 |
| Hodgeman County | 23 |
| Jackson County | 245 |
| Jefferson County | 195 |
| Jewell County | 17 |
| Johnson County | 11,348 |
| Kearny County | 98 |
| Kingman County | 96 |
| Kiowa County | 25 |
| Labette County | 240 |
| Lane County | 13 |
| Leavenworth County | 2,232 |
| Lincoln County | 14 |
| Linn County | 80 |
| Logan County | 18 |
| Lyon County | 1,018 |
| Marion County | 92 |
| Marshall County | 26 |
| McPherson County | 255 |
| Meade County | 127 |
| Miami County | 391 |
| Mitchell County | 44 |
| Montgomery County | 418 |
| Morris County | 39 |
| Morton County | 15 |
| Nemaha County | 113 |
| Neosho County | 152 |
| Ness County | 85 |
| Norton County | 33 |
| Osage County | 111 |
| Osborne County | 9 |
| Ottawa County | 56 |



Updated 9/28/2020

| Pawnee County | 382 |
|---------------------|--------|
| Phillips County | 120 |
| Pottawatomie County | 265 |
| Pratt County | 72 |
| Rawlins County | 40 |
| Reno County | 1,148 |
| Republic County | 49 |
| Rice County | 81 |
| Riley County | 1,404 |
| Rooks County | 95 |
| Rush County | 62 |
| Russell County | 89 |
| Saline County | 733 |
| Scott County | 99 |
| Sedgwick County | 9,008 |
| Seward County | 1,555 |
| Shawnee County | 2,765 |
| Sheridan County | 23 |
| Sherman County | 33 |
| Smith County | 8 |
| Stafford County | 58 |
| Stanton County | 64 |
| Stevens County | 134 |
| Sumner County | 203 |
| Thomas County | 145 |
| Trego County | 35 |
| Wabaunsee County | 71 |
| Wallace County | 18 |
| Washington County | 20 |
| Wichita County | 5 |
| Wilson County | 62 |
| Woodson County | 22 |
| Wyandotte County | 7,095 |
| Totals | 58,629 |



Updated 9/25/2020

- There were 56,592 cases from 105 counties with 632 deaths reported as of 9 a.m.
- There have been 2,816 of 34,290 cases that have been hospitalized.
- There have been 446,178 negative diagnostic tests conducted at KDHE and private labs.
- Age range is 0 years to 107 years (median 35 years)
- There have been 13,324 positive tests at KHEL and 40,624 at private labs.
- 27,830 cases are female and 27,891 are male and 871 unknown.

| | T= 10 |
|-------------------|-------------|
| County | Total Cases |
| Allen County | 47 |
| Anderson County | 74 |
| Atchison County | 280 |
| Barber County | 5 |
| Barton County | 423 |
| Bourbon County | 169 |
| Brown County | 114 |
| Butler County | 922 |
| Chase County | 80 |
| Chautauqua County | 16 |
| Cherokee County | 483 |
| Cheyenne County | 56 |
| Clark County | 50 |
| Clay County | 50 |
| Cloud County | 68 |
| Coffey County | 118 |
| Comanche County | 11 |
| Cowley County | 373 |
| Crawford County | 1,038 |
| Decatur County | 20 |
| Dickinson County | 171 |
| Doniphan County | 100 |
| Douglas County | 2,077 |
| Edwards County | 46 |
| Elk County | 4 |
| Ellis County | 942 |
| Ellsworth County | 32 |
| Finney County | 1,988 |
| Ford County | 2,800 |
| Franklin County | 343 |
| Geary County | 416 |



Updated 9/25/2020

| Gove County | 29 |
|--------------------|--------|
| Graham County | 31 |
| Grant County | 235 |
| Gray County | 121 |
| Greeley County | 8 |
| Greenwood County | 49 |
| Hamilton County | 46 |
| Harper County | 120 |
| Harvey County | 352 |
| Haskell County | 116 |
| Hodgeman County | 19 |
| Jackson County | 237 |
| Jefferson County | 182 |
| Jewell County | 17 |
| Johnson County | 10,997 |
| Kearny County | 92 |
| Kingman County | 90 |
| Kiowa County | 23 |
| Labette County | 240 |
| Lane County | 13 |
| Leavenworth County | 2,080 |
| Lincoln County | 12 |
| Linn County | 75 |
| Logan County | 14 |
| Lyon County | 997 |
| Marion County | 90 |
| Marshall County | 23 |
| McPherson County | 253 |
| Meade County | 125 |
| Miami County | 375 |
| Mitchell County | 44 |
| Montgomery County | 388 |
| Morris County | 35 |
| Morton County | 14 |
| Nemaha County | 101 |
| Neosho County | 145 |
| Ness County | 75 |
| Norton County | 31 |
| Osage County | 107 |
| Osborne County | 7 |
| Ottawa County | 53 |



Updated 9/25/2020

| Pawnee County | 374 |
|---------------------|--------|
| Phillips County | 116 |
| Pottawatomie County | 249 |
| Pratt County | 68 |
| Rawlins County | 34 |
| Reno County | 1,094 |
| Republic County | 49 |
| Rice County | 73 |
| Riley County | 1,374 |
| Rooks County | 70 |
| Rush County | 53 |
| Russell County | 84 |
| Saline County | 677 |
| Scott County | 97 |
| Sedgwick County | 8,757 |
| Seward County | 1,509 |
| Shawnee County | 2,710 |
| Sheridan County | 16 |
| Sherman County | 31 |
| Smith County | 7 |
| Stafford County | 56 |
| Stanton County | 59 |
| Stevens County | 122 |
| Sumner County | 198 |
| Thomas County | 129 |
| Trego County | 34 |
| Wabaunsee County | 68 |
| Wallace County | 17 |
| Washington County | 17 |
| Wichita County | 5 |
| Wilson County | 59 |
| Woodson County | 20 |
| Wyandotte County | 6,989 |
| Totals | 56,592 |



Updated 9/23/2020

- There were 55,226 cases from 105 counties with 621 deaths reported as of 9 a.m. *The increase in deaths from Monday's report is in part attributed to review of death registration information.
- There have been 2,766 of 33,313 cases that have been hospitalized.
- There have been 437,055 negative diagnostic tests conducted at KDHE and private labs.
- Age range is 0 years to 107 years (median 35 years)
- There have been 13,205 positive tests at KHEL and 39,460 at private labs.
- 27,118 cases are female and 27,265 are male and 843 unknown.

| Country | Total Casas |
|-------------------|-------------|
| County | Total Cases |
| Allen County | 43 |
| Anderson County | 73 |
| Atchison County | 270 |
| Barber County | 6 |
| Barton County | 398 |
| Bourbon County | 166 |
| Brown County | 104 |
| Butler County | 906 |
| Chase County | 80 |
| Chautauqua County | 16 |
| Cherokee County | 462 |
| Cheyenne County | 54 |
| Clark County | 50 |
| Clay County | 49 |
| Cloud County | 64 |
| Coffey County | 113 |
| Comanche County | 11 |
| Cowley County | 359 |
| Crawford County | 1,011 |
| Decatur County | 17 |
| Dickinson County | 132 |
| Doniphan County | 96 |
| Douglas County | 2,032 |
| Edwards County | 44 |
| Elk County | 4 |
| Ellis County | 895 |
| Ellsworth County | 32 |
| Finney County | 1,961 |
| Ford County | 2,756 |



Updated 9/23/2020

| Franklin County | 330 |
|--------------------|--------|
| Geary County | 407 |
| Gove County | 28 |
| Graham County | 30 |
| Grant County | 222 |
| Gray County | 116 |
| Greeley County | 8 |
| Greenwood County | 47 |
| Hamilton County | 47 |
| Harper County | 120 |
| | 347 |
| Harvey County | 113 |
| Haskell County | |
| Hodgeman County | 19 |
| Jackson County | 234 |
| Jefferson County | 181 |
| Jewell County | 16 |
| Johnson County | 10,697 |
| Kearny County | 84 |
| Kingman County | 84 |
| Kiowa County | 23 |
| Labette County | 230 |
| Lane County | 13 |
| Leavenworth County | 2,023 |
| Lincoln County | 12 |
| Linn County | 74 |
| Logan County | 12 |
| Lyon County | 990 |
| Marion County | 86 |
| Marshall County | 20 |
| McPherson County | 248 |
| Meade County | 116 |
| Miami County | 357 |
| Mitchell County | 44 |
| Montgomery County | 374 |
| Morris County | 31 |
| Morton County | 14 |
| Nemaha County | 102 |
| Neosho County | 144 |
| Ness County | 74 |
| Norton County | 29 |
| Osage County | 99 |



Updated 9/23/2020

| Osborne County | 6 |
|---------------------|--------|
| Ottawa County | 52 |
| Pawnee County | 368 |
| Phillips County | 111 |
| Pottawatomie County | 235 |
| Pratt County | 71 |
| Rawlins County | 20 |
| Reno County | 1,065 |
| Republic County | 48 |
| Rice County | 72 |
| Riley County | 1,345 |
| Rooks County | 61 |
| Rush County | 53 |
| Russell County | 80 |
| Saline County | 657 |
| Scott County | 94 |
| Sedgwick County | 8,577 |
| Seward County | 1,485 |
| Shawnee County | 2,671 |
| Sheridan County | 14 |
| Sherman County | 31 |
| Smith County | 6 |
| Stafford County | 53 |
| Stanton County | 57 |
| Stevens County | 114 |
| Sumner County | 186 |
| Thomas County | 123 |
| Trego County | 33 |
| Wabaunsee County | 67 |
| Wallace County | 17 |
| Washington County | 17 |
| Wichita County | 5 |
| Wilson County | 59 |
| Woodson County | 20 |
| Wyandotte County | 6,906 |
| Totals | 55,226 |



Updated 9/21/2020

- There were 53,959 cases from 105 counties with 600 deaths reported as of 9 a.m.
- There have been 2,706 of 32,208 cases that have been hospitalized.
- There have been 430,722 negative diagnostic tests conducted at KDHE and private labs.
- Age range is 0 years to 107 years (median 35 years)
- There have been 13,000 positive tests at KHEL and 38,579 at private labs.
- 26,433 cases are female and 26,706 are male and 820 unknown.

| County | Total Cases |
|-------------------|-------------|
| Allen County | |
| Allen County | 42 |
| Anderson County | 69 |
| Atchison County | 266 |
| Barber County | 5 |
| Barton County | 385 |
| Bourbon County | 160 |
| Brown County | 98 |
| Butler County | 892 |
| Chase County | 79 |
| Chautauqua County | 16 |
| Cherokee County | 453 |
| Cheyenne County | 53 |
| Clark County | 50 |
| Clay County | 49 |
| Cloud County | 64 |
| Coffey County | 111 |
| Comanche County | 10 |
| Cowley County | 348 |
| Crawford County | 975 |
| Decatur County | 14 |
| Dickinson County | 121 |
| Doniphan County | 95 |
| Douglas County | 1,983 |
| Edwards County | 44 |
| Elk County | 4 |
| Ellis County | 870 |
| Ellsworth County | 32 |
| Finney County | 1,935 |
| Ford County | 2,691 |
| Franklin County | 321 |



Updated 9/21/2020

| Geary County | 394 |
|--------------------|--------|
| Gove County | 28 |
| Graham County | 30 |
| Grant County | 207 |
| Gray County | 105 |
| Greeley County | 8 |
| Greenwood County | 47 |
| Hamilton County | 44 |
| Harper County | 120 |
| Harvey County | 342 |
| Haskell County | 96 |
| Hodgeman County | 19 |
| Jackson County | 231 |
| Jefferson County | 176 |
| Jewell County | 15 |
| Johnson County | 10,462 |
| Kearny County | 82 |
| Kingman County | 78 |
| Kiowa County | 20 |
| Labette County | 228 |
| Lane County | 13 |
| Leavenworth County | 1,979 |
| Lincoln County | 12 |
| Linn County | 72 |
| Logan County | 9 |
| Lyon County | 974 |
| Marion County | 86 |
| Marshall County | 19 |
| McPherson County | 246 |
| Meade County | 107 |
| Miami County | 345 |
| Mitchell County | 44 |
| Montgomery County | 355 |
| Morris County | 31 |
| Morton County | 13 |
| Nemaha County | 90 |
| Neosho County | 135 |
| Ness County | 71 |
| Norton County | 29 |
| Osage County | 95 |
| Osborne County | 6 |



Updated 9/21/2020

| Ottawa County | 50 |
|---------------------|--------|
| Pawnee County | 344 |
| Phillips County | 96 |
| Pottawatomie County | 226 |
| Pratt County | 67 |
| Rawlins County | 13 |
| Reno County | 1,024 |
| Republic County | 45 |
| Rice County | 70 |
| Riley County | 1,310 |
| Rooks County | 57 |
| Rush County | 50 |
| Russell County | 68 |
| Saline County | 636 |
| Scott County | 91 |
| Sedgwick County | 8,465 |
| Seward County | 1,456 |
| Shawnee County | 2,602 |
| Sheridan County | 14 |
| Sherman County | 27 |
| Smith County | 5 |
| Stafford County | 52 |
| Stanton County | 55 |
| Stevens County | 109 |
| Sumner County | 185 |
| Thomas County | 108 |
| Trego County | 31 |
| Wabaunsee County | 67 |
| Wallace County | 17 |
| Washington County | 16 |
| Wichita County | 6 |
| Wilson County | 58 |
| Woodson County | 19 |
| Wyandotte County | 6,822 |
| Totals | 53,959 |



Updated 9/18/2020

- There were 52,285 cases from 105 counties with 596 deaths reported as of 9 a.m.
- There have been 2,671 of 31,463 cases that have been hospitalized.
- There have been 422,464 negative diagnostic tests conducted at KDHE and private labs.
- Age range is 0 years to 106 years (median 35 years)
- There have been 12,798 positive tests at KHEL and 37,280 at private labs.
- 25,557 cases are female and 25,921 are male and 807 unknown.

| County | Total Casas |
|-------------------|-------------|
| County | Total Cases |
| Allen County | 42 |
| Anderson County | 60 |
| Atchison County | 254 |
| Barber County | 5 |
| Barton County | 361 |
| Bourbon County | 145 |
| Brown County | 91 |
| Butler County | 861 |
| Chase County | 78 |
| Chautauqua County | 16 |
| Cherokee County | 433 |
| Cheyenne County | 24 |
| Clark County | 50 |
| Clay County | 43 |
| Cloud County | 64 |
| Coffey County | 109 |
| Comanche County | 10 |
| Cowley County | 327 |
| Crawford County | 948 |
| Decatur County | 9 |
| Dickinson County | 104 |
| Doniphan County | 91 |
| Douglas County | 1,889 |
| Edwards County | 44 |
| Elk County | 4 |
| Ellis County | 796 |
| Ellsworth County | 26 |
| Finney County | 1,893 |
| Ford County | 2,627 |
| Franklin County | 301 |



Updated 9/18/2020

| Geary County | 388 |
|-----------------------------|--------|
| Gove County | 24 |
| Graham County | 30 |
| Grant County | 180 |
| Gray County | 105 |
| Greeley County | 6 |
| Greenwood County | 44 |
| Hamilton County | 44 |
| | 119 |
| Harper County Harvey County | 335 |
| | 83 |
| Haskell County | 18 |
| Hodgeman County | |
| Jackson County | 231 |
| Jefferson County | 171 |
| Jewell County | 15 |
| Johnson County | 10,178 |
| Kearny County | 81 |
| Kingman County | 69 |
| Kiowa County | 19 |
| Labette County | 226 |
| Lane County | 12 |
| Leavenworth County | 1,924 |
| Lincoln County | 12 |
| Linn County | 70 |
| Logan County | 8 |
| Lyon County | 960 |
| Marion County | 86 |
| Marshall County | 19 |
| McPherson County | 241 |
| Meade County | 103 |
| Miami County | 327 |
| Mitchell County | 43 |
| Montgomery County | 335 |
| Morris County | 29 |
| Morton County | 13 |
| Nemaha County | 81 |
| Neosho County | 131 |
| Ness County | 62 |
| Norton County | 28 |
| Osage County | 92 |
| Osborne County | 6 |



Updated 9/18/2020

| | ı |
|---------------------|--------|
| Ottawa County | 48 |
| Pawnee County | 312 |
| Phillips County | 86 |
| Pottawatomie County | 209 |
| Pratt County | 64 |
| Rawlins County | 10 |
| Reno County | 981 |
| Republic County | 42 |
| Rice County | 66 |
| Riley County | 1,262 |
| Rooks County | 50 |
| Rush County | 43 |
| Russell County | 62 |
| Saline County | 593 |
| Scott County | 91 |
| Sedgwick County | 8,270 |
| Seward County | 1,428 |
| Shawnee County | 2,563 |
| Sheridan County | 12 |
| Sherman County | 24 |
| Smith County | 5 |
| Stafford County | 51 |
| Stanton County | 49 |
| Stevens County | 97 |
| Sumner County | 171 |
| Thomas County | 97 |
| Trego County | 30 |
| Wabaunsee County | 66 |
| Wallace County | 16 |
| Washington County | 15 |
| Wichita County | 5 |
| Wilson County | 58 |
| Woodson County | 17 |
| Wyandotte County | 6,739 |
| Totals | 52,285 |



Updated 9/16/2020

- There were 50,870 cases from 105 counties with 586 deaths reported as of 9 a.m. *Note the increase in deaths from Monday's report is attributed in part to reconciliation of vital statistics death records.
- There have been 2,616 of 30,396 cases that have been hospitalized.
- There have been 413,356 negative diagnostic tests conducted at KDHE and private labs.
- Age range is 0 years to 106 years (median 35 years)
- There have been 12,595 positive tests at KHEL and 36,175 at private labs.
- 24,818 cases are female and 25,256 are male and 796 unknown.

Clusters

The number and categories of clusters are available on our dashboard.

We received lots of feedback, both positive and negative, after releasing the locations of active outbreaks last week. We know people appreciate the transparency and information, and that it allows Kansans to make informed decisions when assessing personal risk.

KDHE staff has taken the feedback we received and is currently assessing ways in which we can report this information in a way that reflects current COVID-19 case increases. As we assess our process, we will not be releasing outbreak names and locations today, but anticipate doing so next Wednesday.

| County | Total Cases |
|-------------------|--------------------|
| Allen County | 42 |
| Anderson County | 59 |
| Atchison County | 252 |
| Barber County | 5 |
| Barton County | 310 |
| Bourbon County | 132 |
| Brown County | 89 |
| Butler County | 828 |
| Chase County | 78 |
| Chautauqua County | 16 |
| Cherokee County | 406 |
| Cheyenne County | 14 |
| Clark County | 50 |
| Clay County | 41 |
| Cloud County | 62 |
| Coffey County | 105 |
| Comanche County | 10 |
| Cowley County | 313 |



Updated 9/16/2020

| Crawford County | 912 |
|--------------------|-------|
| Decatur County | 9 |
| Dickinson County | 91 |
| Doniphan County | 87 |
| Douglas County | 1,842 |
| Edwards County | 40 |
| Elk County | 2 |
| Ellis County | 742 |
| Ellsworth County | 27 |
| Finney County | 1,862 |
| Ford County | 2,571 |
| Franklin County | 294 |
| Geary County | 382 |
| Gove County | 20 |
| Graham County | 28 |
| Grant County | 167 |
| Gray County | 104 |
| Greeley County | 6 |
| Greenwood County | 40 |
| Hamilton County | 44 |
| Harper County | 119 |
| Harvey County | 328 |
| Haskell County | 70 |
| Hodgeman County | 18 |
| Jackson County | 225 |
| Jefferson County | 165 |
| Jewell County | 14 |
| Johnson County | 9,917 |
| Kearny County | 81 |
| Kingman County | 67 |
| Kiowa County | 20 |
| Labette County | 220 |
| Lane County | 11 |
| Leavenworth County | 1,891 |
| Lincoln County | 12 |
| Linn County | 70 |
| Logan County | 8 |
| Lyon County | 941 |
| Marion County | 85 |
| Marshall County | 17 |
| McPherson County | 237 |



Updated 9/16/2020

| Meade County | 96 |
|---------------------|-------|
| Miami County | 319 |
| Mitchell County | 43 |
| Montgomery County | 319 |
| Morris County | 26 |
| Morton County | 13 |
| Nemaha County | 76 |
| Neosho County | 127 |
| Ness County | 54 |
| Norton County | 26 |
| Osage County | 88 |
| Osborne County | 6 |
| Ottawa County | 48 |
| Pawnee County | 281 |
| Phillips County | 82 |
| Pottawatomie County | 192 |
| Pratt County | 61 |
| Rawlins County | 7 |
| Reno County | 925 |
| Republic County | 41 |
| Rice County | 65 |
| Riley County | 1,213 |
| Rooks County | 47 |
| Rush County | 41 |
| Russell County | 58 |
| Saline County | 567 |
| Scott County | 92 |
| Sedgwick County | 8,107 |
| Seward County | 1,395 |
| Shawnee County | 2,523 |
| Sheridan County | 12 |
| Sherman County | 22 |
| Smith County | 6 |
| Stafford County | 51 |
| Stanton County | 49 |
| Stevens County | 86 |
| Sumner County | 166 |
| Thomas County | 87 |
| Trego County | 30 |
| Wabaunsee County | 66 |
| Wallace County | 16 |



Updated 9/16/2020

| Washington County | 14 |
|-------------------|--------|
| Wichita County | 5 |
| Wilson County | 57 |
| Woodson County | 15 |
| Wyandotte County | 6,652 |
| Totals | 50,870 |



Updated 9/14/2020

- There were 49,899 cases from 105 counties with 534 deaths reported as of 9 a.m.
- There have been 2,572 of 29,504 cases that have been hospitalized.
- There have been 408,482 negative diagnostic tests conducted at KDHE and private labs.
- Age range is 0 years to 106 years (median 35 years)
- There have been 12,452 positive tests at KHEL and 35,557 at private labs.
- 24,306 cases are female and 24,810 are male and 783 unknown.

Outbreak information will be updated on our dashboard, www.kdheks.gov/coronavirus, every Wednesday beginning this week.

| County | Total Cases |
|-------------------|-------------|
| Allen County | 39 |
| Anderson County | 56 |
| Atchison County | 243 |
| Barber County | 5 |
| Barton County | 305 |
| Bourbon County | 132 |
| Brown County | 88 |
| Butler County | 803 |
| Chase County | 78 |
| Chautauqua County | 15 |
| Cherokee County | 397 |
| Cheyenne County | 10 |
| Clark County | 50 |
| Clay County | 40 |
| Cloud County | 62 |
| Coffey County | 103 |
| Comanche County | 10 |
| Cowley County | 302 |
| Crawford County | 891 |
| Decatur County | 6 |
| Dickinson County | 87 |
| Doniphan County | 87 |
| Douglas County | 1,783 |
| Edwards County | 33 |
| Elk County | 1 |
| Ellis County | 725 |
| Ellsworth County | 27 |
| Finney County | 1,852 |
| Ford County | 2,534 |



Updated 9/14/2020

| | 1 |
|--------------------|-------|
| Franklin County | 286 |
| Geary County | 372 |
| Gove County | 20 |
| Graham County | 28 |
| Grant County | 155 |
| Gray County | 103 |
| Greeley County | 5 |
| Greenwood County | 39 |
| Hamilton County | 44 |
| Harper County | 120 |
| Harvey County | 325 |
| Haskell County | 68 |
| Hodgeman County | 16 |
| Jackson County | 226 |
| Jefferson County | 161 |
| Jewell County | 14 |
| Johnson County | 9,687 |
| Kearny County | 80 |
| Kingman County | 63 |
| Kiowa County | 17 |
| Labette County | 212 |
| Lane County | 11 |
| Leavenworth County | 1,870 |
| Lincoln County | 11 |
| Linn County | 66 |
| Logan County | 6 |
| Lyon County | 924 |
| Marion County | 85 |
| Marshall County | 18 |
| McPherson County | 232 |
| Meade County | 93 |
| Miami County | 312 |
| Mitchell County | 40 |
| Montgomery County | 308 |
| Morris County | 26 |
| Morton County | 13 |
| Nemaha County | 71 |
| Neosho County | 115 |
| Ness County | 51 |
| Norton County | 26 |
| Osage County | 85 |



Updated 9/14/2020

| Osborne County | 6 |
|---------------------|--------|
| · | 48 |
| Ottawa County | 266 |
| Pawnee County | |
| Phillips County | 77 |
| Pottawatomie County | 187 |
| Pratt County | 57 |
| Rawlins County | 2 |
| Reno County | 911 |
| Republic County | 40 |
| Rice County | 61 |
| Riley County | 1,171 |
| Rooks County | 44 |
| Rush County | 41 |
| Russell County | 54 |
| Saline County | 551 |
| Scott County | 91 |
| Sedgwick County | 8,040 |
| Seward County | 1,371 |
| Shawnee County | 2,496 |
| Sheridan County | 12 |
| Sherman County | 19 |
| Smith County | 6 |
| Stafford County | 49 |
| Stanton County | 46 |
| Stevens County | 83 |
| Sumner County | 167 |
| Thomas County | 76 |
| Trego County | 29 |
| Wabaunsee County | 66 |
| Wallace County | 14 |
| Washington County | 14 |
| Wichita County | 5 |
| Wilson County | 38 |
| Woodson County | 15 |
| Wyandotte County | 6,578 |
| Totals | 49,899 |



Updated 9/11/2020

- There were 48,386 cases from 105 counties with 511 deaths reported as of 9 a.m.
- There have been 2,537 of 28,916 cases that have been hospitalized.
- There have been 400,544 negative diagnostic tests conducted at KDHE and private labs.
- Age range is 0 years to 106 years (median 35 years)
- There have been 12,303 positive tests at KHEL and 34,323 at private labs.
- 23,566 cases are female and 24,079 are male and 741 unknown.

There have been a total of 558 outbreaks, with 189 considered active, accounting for a total of 11,253 cases and 312 deaths.

| County | Total Cases |
|-------------------|--------------------|
| Allen County | 35 |
| Anderson County | 49 |
| Atchison County | 236 |
| Barber County | 4 |
| Barton County | 288 |
| Bourbon County | 117 |
| Brown County | 81 |
| Butler County | 712 |
| Chase County | 78 |
| Chautauqua County | 13 |
| Cherokee County | 374 |
| Cheyenne County | 10 |
| Clark County | 49 |
| Clay County | 39 |
| Cloud County | 61 |
| Coffey County | 101 |
| Comanche County | 9 |
| Cowley County | 286 |
| Crawford County | 855 |
| Decatur County | 6 |
| Dickinson County | 81 |
| Doniphan County | 84 |
| Douglas County | 1,709 |
| Edwards County | 30 |
| Elk County | 1 |
| Ellis County | 685 |



Updated 9/11/2020

| Ellsworth County | 25 |
|--------------------|-------|
| Finney County | 1,835 |
| Ford County | 2,486 |
| Franklin County | 280 |
| Geary County | 361 |
| Gove County | 19 |
| Graham County | 25 |
| Grant County | 150 |
| Gray County | 101 |
| Greeley County | 5 |
| Greenwood County | 39 |
| Hamilton County | 44 |
| Harper County | 119 |
| Harvey County | 320 |
| Haskell County | 66 |
| Hodgeman County | 16 |
| Jackson County | 223 |
| Jefferson County | 144 |
| Jewell County | 14 |
| Johnson County | 9,350 |
| Kearny County | 80 |
| Kingman County | 54 |
| Kiowa County | 17 |
| Labette County | 205 |
| Lane County | 10 |
| Leavenworth County | 1,819 |
| Lincoln County | 11 |
| Linn County | 60 |
| Logan County | 6 |
| Lyon County | 911 |
| Marion County | 84 |
| Marshall County | 17 |
| McPherson County | 225 |
| Meade County | 81 |
| Miami County | 295 |
| Mitchell County | 38 |
| Montgomery County | 289 |
| Morris County | 25 |
| Morton County | 13 |
| Nemaha County | 66 |
| Neosho County | 111 |



Updated 9/11/2020

| Ness County | 48 |
|---------------------|--------|
| Norton County | 25 |
| Osage County | 78 |
| Osborne County | 6 |
| Ottawa County | 48 |
| Pawnee County | 263 |
| Phillips County | 68 |
| Pottawatomie County | 183 |
| Pratt County | 56 |
| Rawlins County | 2 |
| Reno County | 893 |
| Republic County | 39 |
| Rice County | 52 |
| Riley County | 1,120 |
| Rooks County | 39 |
| Rush County | 36 |
| Russell County | 48 |
| Saline County | 525 |
| Scott County | 89 |
| Sedgwick County | 7,839 |
| Seward County | 1,356 |
| Shawnee County | 2,448 |
| Sheridan County | 10 |
| Sherman County | 19 |
| Smith County | 5 |
| Stafford County | 46 |
| Stanton County | 44 |
| Stevens County | 79 |
| Sumner County | 156 |
| Thomas County | 73 |
| Trego County | 25 |
| Wabaunsee County | 65 |
| Wallace County | 12 |
| Washington County | 14 |
| Wichita County | 5 |
| Wilson County | 35 |
| Woodson County | 13 |
| Wyandotte County | 6,492 |
| Totals | 48,386 |





Updated 9/9/2020

- There were 47,410 cases from 105 counties with 495 deaths reported as of 9 a.m.
- There have been 2,470 of 28,088 cases that have been hospitalized.
- There have been 394,004 negative diagnostic tests conducted at KDHE and private labs.
- Age range is 0 years to 106 years (median 35 years)
- There have been 12,184 positive tests at KHEL and 33,609 at private labs.
- 23,069 cases are female and 23,626 are male and 715 unknown.

There have been a total of 542 outbreaks, with 177 considered active, accounting for a total of 10,926 cases and 308 deaths.

| | T |
|-------------------|-------------|
| County | Total Cases |
| Allen County | 34 |
| Anderson County | 48 |
| Atchison County | 218 |
| Barber County | 4 |
| Barton County | 280 |
| Bourbon County | 112 |
| Brown County | 80 |
| Butler County | 697 |
| Chase County | 78 |
| Chautauqua County | 12 |
| Cherokee County | 345 |
| Cheyenne County | 9 |
| Clark County | 49 |
| Clay County | 37 |
| Cloud County | 61 |
| Coffey County | 96 |
| Comanche County | 9 |
| Cowley County | 283 |
| Crawford County | 816 |
| Decatur County | 6 |
| Dickinson County | 81 |
| Doniphan County | 80 |
| Douglas County | 1,638 |
| Edwards County | 30 |
| Elk County | 1 |
| Ellis County | 659 |
| Ellsworth County | 25 |



Updated 9/9/2020

| Finney County | 1,831 |
|--------------------|-------|
| Ford County | 2,448 |
| Franklin County | 278 |
| Geary County | 351 |
| Gove County | 18 |
| Graham County | 25 |
| Grant County | 148 |
| Gray County | 99 |
| Greeley County | 5 |
| Greenwood County | 39 |
| Hamilton County | 44 |
| Harper County | 118 |
| Harvey County | 313 |
| Haskell County | 66 |
| Hodgeman County | 16 |
| Jackson County | 221 |
| Jefferson County | 138 |
| Jewell County | 14 |
| Johnson County | 9,147 |
| Kearny County | 80 |
| Kingman County | 49 |
| Kiowa County | 15 |
| Labette County | 201 |
| Lane County | 8 |
| Leavenworth County | 1,794 |
| Lincoln County | 11 |
| Linn County | 59 |
| Logan County | 5 |
| Lyon County | 895 |
| Marion County | 84 |
| Marshall County | 18 |
| McPherson County | 216 |
| Meade County | 75 |
| Miami County | 285 |
| Mitchell County | 38 |
| Montgomery County | 276 |
| Morris County | 24 |
| Morton County | 12 |
| Nemaha County | 63 |
| Neosho County | 109 |
| Ness County | 44 |



Updated 9/9/2020

| Norton County | 24 |
|---------------------|--------|
| Osage County | 75 |
| Osborne County | 6 |
| Ottawa County | 48 |
| Pawnee County | 262 |
| Phillips County | 62 |
| Pottawatomie County | 178 |
| Pratt County | 51 |
| Rawlins County | 1 |
| Reno County | 872 |
| Republic County | 39 |
| Rice County | 47 |
| Riley County | 1,047 |
| Rooks County | 40 |
| Rush County | 35 |
| Russell County | 44 |
| Saline County | 519 |
| Scott County | 89 |
| Sedgwick County | 7,763 |
| Seward County | 1,331 |
| Shawnee County | 2,420 |
| Sheridan County | 10 |
| Sherman County | 19 |
| Smith County | 5 |
| Stafford County | 46 |
| Stanton County | 46 |
| Stevens County | 72 |
| Sumner County | 154 |
| Thomas County | 62 |
| Trego County | 22 |
| Wabaunsee County | 64 |
| Wallace County | 10 |
| Washington County | 14 |
| Wichita County | 5 |
| Wilson County | 32 |
| Woodson County | 12 |
| Wyandotte County | 6,416 |
| Totals | 47,410 |



4 | Page



Updated 9/7/2020

- There were 46,914 cases from 105 counties with 485 deaths reported as of 9 a.m.
- There have been 2,441 of 27,639 cases that have been hospitalized.
- There have been 389,772 negative diagnostic tests conducted at KDHE and private labs.
- Age range is 0 years to 106 years (median 35 years)
- There have been 12,055 positive tests at KHEL and 33,297 at private labs.
- 22,799 cases are female and 23,402 are male and 713 unknown.

Cluster information is not available due to the Labor Day holiday.

| County | Case Count |
|-------------------|------------|
| Allen County | 34 |
| Anderson County | 47 |
| Atchison County | 213 |
| Barber County | 4 |
| Barton County | 277 |
| Bourbon County | 110 |
| Brown County | 80 |
| Butler County | 686 |
| Chase County | 78 |
| Chautauqua County | 11 |
| Cherokee County | 330 |
| Cheyenne County | 9 |
| Clark County | 48 |
| Clay County | 37 |
| Cloud County | 61 |
| Coffey County | 92 |
| Comanche County | 9 |
| Cowley County | 280 |
| Crawford County | 800 |
| Decatur County | 6 |
| Dickinson County | 80 |
| Doniphan County | 80 |
| Douglas County | 1600 |
| Edwards County | 30 |
| Elk County | 1 |
| Ellis County | 641 |
| Ellsworth County | 25 |



Updated 9/7/2020

| Finney County | 1827 |
|--------------------|------|
| Ford County | 2423 |
| Franklin County | 278 |
| Geary County | 345 |
| Gove County | 19 |
| Graham County | 24 |
| | 143 |
| Grant County | 99 |
| Gray County | |
| Greeley County | 39 |
| Greenwood County | |
| Hamilton County | 117 |
| Harper County | 117 |
| Harvey County | 312 |
| Haskell County | 64 |
| Hodgeman County | 16 |
| Jackson County | 218 |
| Jefferson County | 135 |
| Jewell County | 14 |
| Johnson County | 9047 |
| Kearny County | 80 |
| Kingman County | 49 |
| Kiowa County | 15 |
| Labette County | 200 |
| Lane County | 8 |
| Leavenworth County | 1781 |
| Lincoln County | 10 |
| Linn County | 59 |
| Logan County | 4 |
| Lyon County | 889 |
| Marion County | 83 |
| Marshall County | 18 |
| McPherson County | 213 |
| Meade County | 74 |
| Miami County | 276 |
| Mitchell County | 38 |
| Montgomery County | 272 |
| Morris County | 24 |
| Morton County | 11 |
| Nemaha County | 60 |
| Neosho County | 110 |
| Ness County | 41 |



Updated 9/7/2020

| Norton County | 24 |
|---------------------|-------|
| Norton County | 24 |
| Osage County | 73 |
| Osborne County | 5 |
| Ottawa County | 48 |
| Pawnee County | 262 |
| Phillips County | 58 |
| Pottawatomie County | 177 |
| Pratt County | 51 |
| Rawlins County | 1 |
| Reno County | 864 |
| Republic County | 39 |
| Rice County | 46 |
| Riley County | 1045 |
| Rooks County | 40 |
| Rush County | 34 |
| Russell County | 42 |
| Saline County | 516 |
| Scott County | 88 |
| Sedgwick County | 7714 |
| Seward County | 1327 |
| Shawnee County | 2387 |
| Sheridan County | 10 |
| Sherman County | 19 |
| Smith County | 6 |
| Stafford County | 44 |
| Stanton County | 46 |
| Stevens County | 72 |
| Sumner County | 148 |
| Thomas County | 59 |
| Trego County | 22 |
| Wabaunsee County | 64 |
| Wallace County | 10 |
| Washington County | 14 |
| Wichita County | 5 |
| Wilson County | 31 |
| Woodson County | 12 |
| Wyandotte County | 6359 |
| | 46914 |



Updated 9/4/2020

- There were 45,220 cases from 105 counties with 481 deaths reported as of 9 a.m.
- There have been 2,415 of 26,924 cases that have been hospitalized.
- There have been 381,985 negative diagnostic tests conducted at KDHE and private labs.
- Age range is 0 years to 106 years (median 35 years)
- There have been 11,757 positive tests at KHEL and 32,043 at private labs.
- 21,992 cases are female and 22,531 are male and 697 unknown.

The state has 542 outbreaks (182 active), accounting for 10,751 associated cases and 308 associated deaths.

| County | Case Count |
|-------------------|------------|
| Allen County | 31 |
| Anderson County | 44 |
| Atchison County | 202 |
| Barber County | 4 |
| Barton County | 262 |
| Bourbon County | 105 |
| Brown County | 80 |
| Butler County | 520 |
| Chase County | 75 |
| Chautauqua County | 9 |
| Cherokee County | 300 |
| Cheyenne County | 8 |
| Clark County | 47 |
| Clay County | 36 |
| Cloud County | 61 |
| Coffey County | 88 |
| Comanche County | 9 |
| Cowley County | 270 |
| Crawford County | 766 |
| Decatur County | 6 |
| Dickinson County | 78 |
| Doniphan County | 72 |
| Douglas County | 1480 |
| Edwards County | 30 |
| Elk County | 1 |
| Ellis County | 532 |
| Ellsworth County | 25 |



Updated 9/4/2020

| | 1 |
|--------------------|------|
| Finney County | 1811 |
| Ford County | 2395 |
| Franklin County | 271 |
| Geary County | 326 |
| Gove County | 13 |
| Graham County | 22 |
| Grant County | 141 |
| Gray County | 98 |
| Greeley County | 4 |
| Greenwood County | 34 |
| Hamilton County | 44 |
| Harper County | 117 |
| Harvey County | 308 |
| Haskell County | 62 |
| Hodgeman County | 14 |
| Jackson County | 213 |
| Jefferson County | 129 |
| Jewell County | 14 |
| Johnson County | 8695 |
| Kearny County | 77 |
| Kingman County | 45 |
| Kiowa County | 15 |
| Labette County | 195 |
| Lane County | 7 |
| Leavenworth County | 1750 |
| Lincoln County | 10 |
| Linn County | 59 |
| Logan County | 2 |
| Lyon County | 861 |
| Marion County | 82 |
| Marshall County | 18 |
| McPherson County | 204 |
| Meade County | 74 |
| Miami County | 245 |
| Mitchell County | 33 |
| Montgomery County | 262 |
| Morris County | 23 |
| Morton County | 11 |
| Nemaha County | 57 |
| Neosho County | 100 |
| Ness County | 35 |



Updated 9/4/2020

| Norton County | 24 |
|---------------------|--------|
| Osage County | 71 |
| Osborne County | 4 |
| Ottawa County | 47 |
| Pawnee County | 249 |
| Phillips County | 57 |
| Pottawatomie County | 171 |
| Pratt County | 49 |
| Rawlins County | 2 |
| Reno County | 850 |
| Republic County | 38 |
| Rice County | 44 |
| Riley County | 951 |
| Rooks County | 33 |
| Rush County | 30 |
| Russell County | 30 |
| Saline County | 494 |
| Scott County | 87 |
| Sedgwick County | 7550 |
| Seward County | 1324 |
| Shawnee County | 2305 |
| Sheridan County | 9 |
| Sherman County | 18 |
| Smith County | 4 |
| Stafford County | 36 |
| Stanton County | 44 |
| Stevens County | 64 |
| Sumner County | 138 |
| Thomas County | 53 |
| Trego County | 17 |
| Wabaunsee County | 61 |
| Wallace County | 10 |
| Washington County | 13 |
| Wichita County | 4 |
| Wilson County | 30 |
| Woodson County | 12 |
| Wyandotte County | 6280 |
| | 45,220 |



Updated 9/2/2020

- There were 43,940 cases from 105 counties with 458 deaths reported as of 9 a.m.
- There have been 2,361 of 25,983 cases that have been hospitalized.
- There have been 375,307 negative diagnostic tests conducted at KDHE and private labs.
- Age range is 0 years to 106 years (median 36 years)
- There have been 11,556 positive tests at KHEL and 31,003 at private labs.
- 21,336 cases are female and 21,930 are male and 674 unknown.

The state has 528 outbreaks (178 active), accounting for 10,611 associated cases and 294 associated deaths.

| County | Case Count |
|-------------------|------------|
| Allen County | 32 |
| Anderson County | 40 |
| Atchison County | 187 |
| Barber County | 5 |
| Barton County | 250 |
| Bourbon County | 96 |
| Brown County | 77 |
| Butler County | 484 |
| Chase County | 71 |
| Chautauqua County | 9 |
| Cherokee County | 278 |
| Cheyenne County | 8 |
| Clark County | 47 |
| Clay County | 36 |
| Cloud County | 60 |
| Coffey County | 85 |
| Comanche County | 9 |
| Cowley County | 266 |
| Crawford County | 686 |
| Decatur County | 7 |
| Dickinson County | 77 |
| Doniphan County | 67 |
| Douglas County | 1383 |
| Edwards County | 27 |
| Elk County | 1 |
| Ellis County | 470 |
| Ellsworth County | 25 |



Updated 9/2/2020

| F: | 1700 |
|--------------------|------|
| Finney County | 1799 |
| Ford County | 2373 |
| Franklin County | 266 |
| Geary County | 304 |
| Gove County | 11 |
| Graham County | 22 |
| Grant County | 135 |
| Gray County | 95 |
| Greeley County | 4 |
| Greenwood County | 29 |
| Hamilton County | 44 |
| Harper County | 115 |
| Harvey County | 298 |
| Haskell County | 61 |
| Hodgeman County | 14 |
| Jackson County | 210 |
| Jefferson County | 125 |
| Jewell County | 14 |
| Johnson County | 8495 |
| Kearny County | 75 |
| Kingman County | 44 |
| Kiowa County | 14 |
| Labette County | 194 |
| Lane County | 7 |
| Leavenworth County | 1721 |
| Lincoln County | 8 |
| Linn County | 59 |
| Logan County | 3 |
| Lyon County | 850 |
| Marion County | 72 |
| Marshall County | 17 |
| McPherson County | 199 |
| Meade County | 74 |
| Miami County | 229 |
| Mitchell County | 31 |
| Montgomery County | 252 |
| Morris County | 22 |
| Morton County | 10 |
| Nemaha County | 56 |
| Neosho County | 95 |
| Ness County | 30 |



Updated 9/2/2020

| Norton County | 24 |
|---------------------|--------|
| Osage County | 67 |
| Osborne County | 4 |
| Ottawa County | 46 |
| Pawnee County | 245 |
| Phillips County | 56 |
| Pottawatomie County | 157 |
| Pratt County | 49 |
| Rawlins County | 13 |
| Reno County | 804 |
| Republic County | 38 |
| Rice County | 44 |
| Riley County | 883 |
| Rooks County | 32 |
| Rush County | 27 |
| Russell County | 26 |
| Saline County | 472 |
| Scott County | 87 |
| Sedgwick County | 7399 |
| Seward County | 1302 |
| Shawnee County | 2251 |
| Sheridan County | 8 |
| Sherman County | 18 |
| Smith County | 5 |
| Stafford County | 34 |
| Stanton County | 44 |
| Stevens County | 61 |
| Sumner County | 128 |
| Thomas County | 51 |
| Trego County | 16 |
| Wabaunsee County | 59 |
| Wallace County | 5 |
| Washington County | 12 |
| Wichita County | 4 |
| Wilson County | 30 |
| Woodson County | 12 |
| Wyandotte County | 6180 |
| | 43,940 |



Updated 8/31/2020

- There were 42,612 cases from 105 counties with 446 deaths reported as of 9 a.m.
- There have been 2,304 of 25,084 cases that have been hospitalized.
- There have been 370,637 negative diagnostic tests conducted at KDHE and private labs.
- Age range is 0 years to 106 years (median 36 years)
- There have been 11,447 positive tests at KHEL and 29,898 at private labs.
- 20,651 cases are female and 21,317 are male and 644 unknown.

The state has 520 outbreaks (178 active), accounting for 10,325 associated cases and 290 associated deaths.

| County | Case Count |
|-------------------|------------|
| Allen County | 28 |
| Anderson County | 35 |
| Atchison County | 166 |
| Barber County | 6 |
| Barton County | 228 |
| Bourbon County | 92 |
| Brown County | 68 |
| Butler County | 474 |
| Chase County | 65 |
| Chautauqua County | 9 |
| Cherokee County | 261 |
| Cheyenne County | 7 |
| Clark County | 47 |
| Clay County | 33 |
| Cloud County | 59 |
| Coffey County | 81 |
| Comanche County | 9 |
| Cowley County | 255 |
| Crawford County | 599 |
| Decatur County | 7 |
| Dickinson County | 75 |
| Doniphan County | 65 |
| Douglas County | 1277 |
| Edwards County | 24 |
| Elk County | 1 |
| Ellis County | 417 |
| Ellsworth County | 25 |



Updated 8/31/2020

| Finney County | 1798 |
|-----------------------------|------|
| Ford County | 2333 |
| Franklin County | 262 |
| Geary County | 295 |
| Gove County | 11 |
| Graham County | 20 |
| Grant County | 134 |
| Gray County | 90 |
| Greeley County | 4 |
| Greenwood County | 28 |
| Hamilton County | 44 |
| _ | 112 |
| Harper County Harvey County | 291 |
| Haskell County | 59 |
| - | 14 |
| Hodgeman County | |
| Jackson County | 204 |
| Jefferson County | 120 |
| Jewell County | 14 |
| Johnson County | 8240 |
| Kearny County | 73 |
| Kingman County | 43 |
| Kiowa County | 9 |
| Labette County | 186 |
| Lane County | 7 |
| Leavenworth County | 1777 |
| Lincoln County | 8 |
| Linn County | 58 |
| Logan County | 3 |
| Lyon County | 831 |
| Marion County | 68 |
| Marshall County | 17 |
| McPherson County | 196 |
| Meade County | 72 |
| Miami County | 211 |
| Mitchell County | 32 |
| Montgomery County | 228 |
| Morris County | 21 |
| Morton County | 10 |
| Nemaha County | 56 |
| Neosho County | 88 |
| Ness County | 26 |



Updated 8/31/2020

| Norton County | 23 |
|---------------------|-------|
| Osage County | 66 |
| Osborne County | 4 |
| Ottawa County | 43 |
| Pawnee County | 171 |
| Phillips County | 51 |
| Pottawatomie County | 145 |
| Pratt County | 43 |
| Rawlins County | 1 |
| Reno County | 775 |
| Republic County | 36 |
| Rice County | 44 |
| Riley County | 749 |
| Rooks County | 29 |
| Rush County | 20 |
| Russell County | 22 |
| Saline County | 460 |
| Scott County | 86 |
| Sedgwick County | 7306 |
| Seward County | 1281 |
| Shawnee County | 2186 |
| Sheridan County | 8 |
| Sherman County | 18 |
| Smith County | 4 |
| Stafford County | 32 |
| Stanton County | 43 |
| Stevens County | 59 |
| Sumner County | 121 |
| Thomas County | 51 |
| Trego County | 12 |
| Wabaunsee County | 57 |
| Wallace County | 4 |
| Washington County | 9 |
| Wichita County | 4 |
| Wilson County | 23 |
| Woodson County | 12 |
| Wyandotte County | 6108 |
| | 42612 |



Updated 8/28/2020

- There were 41,048 cases from 105 counties with 443 deaths reported as of 9 a.m.
- There have been 2,278 of 24,511 cases that have been hospitalized.
- There have been 362,099 negative diagnostic tests conducted at KDHE and private labs.
- Age range is 0 years to 106 years (median 36 years)
- There have been 11,167 positive tests at KHEL and 28,694 at private labs.
- 19,907 cases are female and 20,504 are male and 637 unknown.

The state has 501 outbreaks (170 active), accounting for 10,094 associated cases and 287 associated deaths.

| County | Case Count |
|-------------------|------------|
| Allen County | 24 |
| Anderson County | 33 |
| Atchison County | 146 |
| Barber County | 5 |
| Barton County | 218 |
| Bourbon County | 89 |
| Brown County | 68 |
| Butler County | 430 |
| Chase County | 65 |
| Chautauqua County | 8 |
| Cherokee County | 225 |
| Cheyenne County | 6 |
| Clark County | 47 |
| Clay County | 32 |
| Cloud County | 52 |
| Coffey County | 77 |
| Comanche County | 9 |
| Cowley County | 249 |
| Crawford County | 515 |
| Decatur County | 5 |
| Dickinson County | 70 |
| Doniphan County | 62 |
| Douglas County | 1189 |
| Edwards County | 23 |
| Elk County | 1 |
| Ellis County | 343 |
| Ellsworth County | 25 |



Updated 8/28/2020

| Finney County | 1785 |
|--------------------|------|
| Ford County | 2309 |
| Franklin County | 256 |
| Geary County | 281 |
| Gove County | 10 |
| Graham County | 20 |
| Grant County | 125 |
| Gray County | 87 |
| Greeley County | 5 |
| Greenwood County | 25 |
| Hamilton County | 44 |
| Harper County | 110 |
| Harvey County | 288 |
| Haskell County | 57 |
| Hodgeman County | 14 |
| Jackson County | 196 |
| Jefferson County | 115 |
| Jewell County | 14 |
| Johnson County | 7920 |
| Kearny County | 72 |
| Kingman County | 40 |
| Kiowa County | 9 |
| Labette County | 183 |
| Lane County | 7 |
| Leavenworth County | 1674 |
| Lincoln County | 8 |
| Linn County | 55 |
| Logan County | 3 |
| Lyon County | 814 |
| Marion County | 64 |
| Marshall County | 14 |
| McPherson County | 189 |
| Meade County | 71 |
| Miami County | 194 |
| Mitchell County | 30 |
| Montgomery County | 219 |
| Morris County | 20 |
| Morton County | 10 |
| Nemaha County | 55 |
| Neosho County | 82 |
| Ness County | 22 |



Updated 8/28/2020

| Norton County | 23 |
|---------------------|-------|
| Osage County | 63 |
| Osborne County | 4 |
| Ottawa County | 40 |
| Pawnee County | 210 |
| Phillips County | 50 |
| Pottawatomie County | 143 |
| Pratt County | 40 |
| Rawlins County | 10 |
| Reno County | 713 |
| Republic County | 36 |
| Rice County | 43 |
| Riley County | 656 |
| Rooks County | 25 |
| Rush County | 18 |
| Russell County | 22 |
| Saline County | 441 |
| Scott County | 81 |
| Sedgwick County | 7093 |
| Seward County | 1267 |
| Shawnee County | 2123 |
| Sheridan County | 8 |
| Sherman County | 17 |
| Smith County | 3 |
| Stafford County | 28 |
| Stanton County | 43 |
| Stevens County | 57 |
| Sumner County | 117 |
| Thomas County | 52 |
| Trego County | 11 |
| Wabaunsee County | 54 |
| Wallace County | 1 |
| Washington County | 5 |
| Wichita County | 4 |
| Wilson County | 21 |
| Woodson County | 12 |
| Wyandotte County | 6011 |
| | 41048 |



Updated 8/26/2020

- There were 39,937 cases from 105 counties with 437 deaths reported as of 9 a.m.
- There have been 2,226 of 23,857 cases that have been hospitalized.
- There have been 355,160 negative diagnostic tests conducted at KDHE and private labs.
- Age range is 0 years to 106 years (median 36 years)
- There have been 10,969 positive tests at KHEL and 27,838 at private labs.
- 19,385 cases are female and 19,931 are male and 621 unknown.

The state has 475 outbreaks (150 active), accounting for 9,791 associated cases and 281 associated deaths.

| County | Case Count |
|-------------------|------------|
| Allen County | 23 |
| Anderson County | 32 |
| Atchison County | 137 |
| Barber County | 5 |
| Barton County | 202 |
| Bourbon County | 86 |
| Brown County | 64 |
| Butler County | 404 |
| Chase County | 65 |
| Chautauqua County | 8 |
| Cherokee County | 217 |
| Cheyenne County | 6 |
| Clark County | 47 |
| Clay County | 31 |
| Cloud County | 48 |
| Coffey County | 77 |
| Comanche County | 9 |
| Cowley County | 247 |
| Crawford County | 478 |
| Decatur County | 5 |
| Dickinson County | 65 |
| Doniphan County | 59 |
| Douglas County | 1075 |
| Edwards County | 23 |
| Elk County | 1 |
| Ellis County | 295 |
| Ellsworth County | 25 |



Updated 8/26/2020

| Finney County | 1772 |
|--------------------|------|
| Ford County | 2282 |
| Franklin County | 250 |
| Geary County | 259 |
| Gove County | 9 |
| Graham County | 19 |
| | 121 |
| Grant County | 85 |
| Gray County | 4 |
| Greeley County | |
| Greenwood County | 25 |
| Hamilton County | 105 |
| Harper County | 105 |
| Harvey County | 286 |
| Haskell County | 56 |
| Hodgeman County | 14 |
| Jackson County | 189 |
| Jefferson County | 112 |
| Jewell County | 14 |
| Johnson County | 7682 |
| Kearny County | 71 |
| Kingman County | 39 |
| Kiowa County | 9 |
| Labette County | 172 |
| Lane County | 8 |
| Leavenworth County | 1658 |
| Lincoln County | 7 |
| Linn County | 56 |
| Logan County | 3 |
| Lyon County | 802 |
| Marion County | 63 |
| Marshall County | 14 |
| McPherson County | 185 |
| Meade County | 69 |
| Miami County | 190 |
| Mitchell County | 30 |
| Montgomery County | 207 |
| Morris County | 19 |
| Morton County | 10 |
| Nemaha County | 55 |
| Neosho County | 81 |
| Ness County | 22 |



Updated 8/26/2020

| Norton County | 23 |
|---------------------|-------|
| Osage County | 61 |
| Osborne County | 4 |
| Ottawa County | 40 |
| Pawnee County | 180 |
| Phillips County | 50 |
| Pottawatomie County | 140 |
| Pratt County | 40 |
| Rawlins County | 1 |
| Reno County | 699 |
| Republic County | 35 |
| Rice County | 43 |
| Riley County | 574 |
| Rooks County | 25 |
| Rush County | 17 |
| Russell County | 22 |
| Saline County | 435 |
| Scott County | 79 |
| Sedgwick County | 6992 |
| Seward County | 1249 |
| Shawnee County | 2056 |
| Sheridan County | 7 |
| Sherman County | 17 |
| Smith County | 3 |
| Stafford County | 26 |
| Stanton County | 43 |
| Stevens County | 53 |
| Sumner County | 117 |
| Thomas County | 51 |
| Trego County | 11 |
| Wabaunsee County | 52 |
| Wallace County | 1 |
| Washington County | 3 |
| Wichita County | 4 |
| Wilson County | 20 |
| Woodson County | 12 |
| Wyandotte County | 5920 |
| | 39937 |



Updated 8/24/2020

- There were 38,401 cases from 105 counties with 426 deaths reported as of 9 a.m.
- There have been 2,183 of 23,079 cases that have been hospitalized.
- There have been 348,556 negative diagnostic tests conducted at KDHE and private labs.
- Age range is 0 years to 106 years (median 36 years)
- There have been 10,530 positive tests at KHEL and 26,871 at private labs.
- 18,699 cases are female and 19,121 are male and 581 unknown.

The state has 464 outbreaks (150 active), accounting for 9,345 associated cases and 276 associated deaths.

| County | Case Count |
|-------------------|------------|
| Allen County | 23 |
| Anderson County | 32 |
| Atchison County | 113 |
| Barber County | 5 |
| Barton County | 183 |
| Bourbon County | 84 |
| Brown County | 53 |
| Butler County | 386 |
| Chase County | 55 |
| Chautauqua County | 8 |
| Cherokee County | 205 |
| Cheyenne County | 6 |
| Clark County | 46 |
| Clay County | 30 |
| Cloud County | 45 |
| Coffey County | 75 |
| Comanche County | 9 |
| Cowley County | 240 |
| Crawford County | 443 |
| Decatur County | 5 |
| Dickinson County | 61 |
| Doniphan County | 58 |
| Douglas County | 1001 |
| Edwards County | 22 |
| Elk County | 1 |
| Ellis County | 256 |
| Ellsworth County | 23 |



Updated 8/24/2020

| Finney County | 1763 |
|----------------------------|------|
| Ford County | 2257 |
| Franklin County | 246 |
| Geary County | 257 |
| Gove County | 7 |
| Graham County | 19 |
| Grant County | 117 |
| | 83 |
| Gray County Greeley County | 4 |
| Greenwood County | 24 |
| | 43 |
| Hamilton County | 95 |
| Harper County | |
| Harvey County | 277 |
| Haskell County | 53 |
| Hodgeman County | 13 |
| Jackson County | 181 |
| Jefferson County | 106 |
| Jewell County | 14 |
| Johnson County | 7418 |
| Kearny County | 70 |
| Kingman County | 38 |
| Kiowa County | 9 |
| Labette County | 167 |
| Lane County | 7 |
| Leavenworth County | 1634 |
| Lincoln County | 6 |
| Linn County | 53 |
| Logan County | 3 |
| Lyon County | 785 |
| Marion County | 61 |
| Marshall County | 14 |
| McPherson County | 182 |
| Meade County | 65 |
| Miami County | 187 |
| Mitchell County | 28 |
| Montgomery County | 200 |
| Morris County | 18 |
| Morton County | 10 |
| Nemaha County | 55 |
| Neosho County | 76 |
| Ness County | 19 |



Updated 8/24/2020

| Norton County | 23 |
|---------------------|-------|
| Osage County | 59 |
| Osborne County | 4 |
| Ottawa County | 39 |
| Pawnee County | 151 |
| Phillips County | 50 |
| Pottawatomie County | 135 |
| Pratt County | 40 |
| Rawlins County | 1 |
| Reno County | 595 |
| Republic County | 35 |
| Rice County | 42 |
| Riley County | 523 |
| Rooks County | 23 |
| Rush County | 16 |
| Russell County | 21 |
| Saline County | 421 |
| Scott County | 79 |
| Sedgwick County | 6652 |
| Seward County | 1221 |
| Shawnee County | 1986 |
| Sheridan County | 7 |
| Sherman County | 17 |
| Smith County | 3 |
| Stafford County | 18 |
| Stanton County | 41 |
| Stevens County | 49 |
| Sumner County | 111 |
| Thomas County | 50 |
| Trego County | 9 |
| Wabaunsee County | 51 |
| Wallace County | 1 |
| Washington County | 2 |
| Wichita County | 4 |
| Wilson County | 17 |
| Woodson County | 12 |
| Wyandotte County | 5761 |
| | 38401 |



Updated 8/21/2020

- There were 36,856 cases from 103 counties with 419 deaths reported as of 9 a.m.
- There have been 2,159 of 22,687 cases that have been hospitalized.
- There have been 329,315 negative diagnostic tests conducted at KDHE and private labs.
- Age range is 0 years to 106 years (median 37 years)
- There have been 10,164 positive tests at KHEL and 25,731 at private labs.
- 17,994 cases are female and 18,303 are male and 559 unknown.

The state has 453 outbreaks (147 active), accounting for 9,112 associated cases and 273 associated deaths.

| County | Case Count |
|-------------------|------------|
| Allen County | 23 |
| Anderson County | 32 |
| Atchison County | 88 |
| Barber County | 5 |
| Barton County | 173 |
| Bourbon County | 83 |
| Brown County | 52 |
| Butler County | 370 |
| Chase County | 54 |
| Chautauqua County | 7 |
| Cherokee County | 188 |
| Cheyenne County | 5 |
| Clark County | 46 |
| Clay County | 24 |
| Cloud County | 43 |
| Coffey County | 74 |
| Comanche County | 9 |
| Cowley County | 222 |
| Crawford County | 431 |
| Decatur County | 5 |
| Dickinson County | 55 |
| Doniphan County | 52 |
| Douglas County | 880 |
| Edwards County | 19 |
| Elk County | 1 |
| Ellis County | 179 |
| Ellsworth County | 24 |
| Finney County | 1,755 |



Updated 8/21/2020

| Ford County | 2,241 |
|--------------------|-------|
| Franklin County | 240 |
| Geary County | 244 |
| Gove County | 7 |
| Graham County | 18 |
| Grant County | 115 |
| Gray County | 82 |
| Greeley County | 4 |
| Greenwood County | 24 |
| Hamilton County | 43 |
| Harper County | 42 |
| Harvey County | 268 |
| Haskell County | 53 |
| Hodgeman County | 11 |
| Jackson County | 174 |
| Jefferson County | 102 |
| Jewell County | 14 |
| Johnson County | 7058 |
| Kearny County | 69 |
| Kingman County | 34 |
| Kiowa County | 9 |
| Labette County | 166 |
| Lane County | 7 |
| Leavenworth County | 1,603 |
| Lincoln County | 6 |
| Linn County | 52 |
| Logan County | 2 |
| Lyon County | 766 |
| Marion County | 61 |
| Marshall County | 13 |
| McPherson County | 175 |
| Meade County | 65 |
| Miami County | 177 |
| Mitchell County | 27 |
| Montgomery County | 188 |
| Morris County | 16 |
| Morton County | 10 |
| Nemaha County | 53 |
| Neosho County | 74 |
| Ness County | 14 |
| Norton County | 23 |



Updated 8/21/2020

| Osage County | 54 |
|---------------------|--------|
| Osborne County | 4 |
| Ottawa County | 39 |
| Pawnee County | 79 |
| Phillips County | 48 |
| Pottawatomie County | 129 |
| Pratt County | 38 |
| Reno County | 555 |
| Republic County | 34 |
| Rice County | 41 |
| Riley County | 481 |
| Rooks County | 20 |
| Rush County | 15 |
| Russell County | 20 |
| Saline County | 409 |
| Scott County | 75 |
| Sedgwick County | 6,386 |
| Seward County | 1,211 |
| Shawnee County | 1,928 |
| Sheridan County | 7 |
| Sherman County | 17 |
| Smith County | 3 |
| Stafford County | 16 |
| Stanton County | 41 |
| Stevens County | 46 |
| Sumner County | 110 |
| Thomas County | 49 |
| Trego County | 7 |
| Wabaunsee County | 50 |
| Washington County | 2 |
| Wichita County | 4 |
| Wilson County | 16 |
| Woodson County | 12 |
| Wyandotte County | 5661 |
| | 36,856 |



Updated 8/19/2020

- There were 35,890 cases from 103 counties with 411 deaths reported as of 9 a.m.
- There have been 2,090 of 22,068 cases that have been hospitalized.
- There have been 323,950 negative diagnostic tests conducted at KDHE and private labs.
- Age range is 0 years to 106 years (median 37 years)
- There have been 9,906 positive tests at KHEL and 25,036 at private labs.
- 17,496 cases are female and 17,835 are male and 559 unknown.

The state has 441 outbreaks (149 active), accounting for 8,781 associated cases and 266 associated deaths.

| County | Case Count |
|-------------------|------------|
| Allen County | 23 |
| Anderson County | 32 |
| Atchison County | 87 |
| Barber County | 6 |
| Barton County | 168 |
| Bourbon County | 80 |
| Brown County | 52 |
| Butler County | 363 |
| Chase County | 54 |
| Chautauqua County | 7 |
| Cherokee County | 177 |
| Cheyenne County | 5 |
| Clark County | 46 |
| Clay County | 23 |
| Cloud County | 43 |
| Coffey County | 73 |
| Comanche County | 9 |
| Cowley County | 203 |
| Crawford County | 423 |
| Decatur County | 5 |
| Dickinson County | 51 |
| Doniphan County | 52 |
| Douglas County | 851 |
| Edwards County | 19 |
| Elk County | 1 |
| Ellis County | 167 |
| Ellsworth County | 22 |
| Finney County | 1749 |



Updated 8/19/2020

| Ford County | 2237 |
|--------------------|------|
| Franklin County | 238 |
| Geary County | 235 |
| Gove County | 6 |
| Graham County | 18 |
| Grant County | 113 |
| Gray County | 82 |
| Greeley County | 4 |
| Greenwood County | 24 |
| Hamilton County | 43 |
| Harper County | 39 |
| Harvey County | 264 |
| Haskell County | 52 |
| Hodgeman County | 12 |
| Jackson County | 171 |
| Jefferson County | 100 |
| Jewell County | 14 |
| Johnson County | 6788 |
| Kearny County | 69 |
| Kingman County | 31 |
| Kiowa County | 9 |
| Labette County | 165 |
| Lane County | 6 |
| Leavenworth County | 1587 |
| Lincoln County | 6 |
| Linn County | 52 |
| Logan County | 2 |
| Lyon County | 742 |
| Marion County | 60 |
| Marshall County | 13 |
| McPherson County | 173 |
| Meade County | 62 |
| Miami County | 165 |
| Mitchell County | 27 |
| Montgomery County | 185 |
| Morris County | 13 |
| Morton County | 10 |
| Nemaha County | 53 |
| Neosho County | 71 |
| Ness County | 9 |
| Norton County | 23 |



Updated 8/19/2020

| Osage County | 53 |
|---------------------|--------|
| Osborne County | 4 |
| Ottawa County | 39 |
| Pawnee County | 68 |
| Phillips County | 48 |
| Pottawatomie County | 125 |
| Pratt County | 35 |
| Reno County | 507 |
| Republic County | 34 |
| Rice County | 40 |
| Riley County | 459 |
| Rooks County | 19 |
| Rush County | 13 |
| Russell County | 20 |
| Saline County | 402 |
| Scott County | 69 |
| Sedgwick County | 6212 |
| Seward County | 1202 |
| Shawnee County | 1856 |
| Sheridan County | 7 |
| Sherman County | 17 |
| Smith County | 3 |
| Stafford County | 13 |
| Stanton County | 40 |
| Stevens County | 46 |
| Sumner County | 108 |
| Thomas County | 48 |
| Trego County | 7 |
| Wabaunsee County | 46 |
| Washington County | 2 |
| Wichita County | 4 |
| Wilson County | 15 |
| Woodson County | 12 |
| Wyandotte County | 5553 |
| | 35,890 |



Updated 8/17/2020

- There were 35,167 cases from 103 counties with 405 deaths reported as of 9 a.m.
- There have been 2,034 of 21,524 cases that have been hospitalized.
- There have been 319,095 negative diagnostic tests conducted at KDHE and private labs.
- Age range is 0 years to 103 years (median 37 years)
- There have been 9,698 positive tests at KHEL and 24,548 at private labs.
- 17,118 cases are female and 17,492 are male and 557 unknown.

The state has 429 outbreaks (143 active), accounting for 8,531 associated cases and 264 associated deaths.

| County | Case Count |
|-------------------|------------|
| Allen County | 23 |
| Anderson County | 31 |
| Atchison County | 87 |
| Barber County | 6 |
| Barton County | 165 |
| Bourbon County | 80 |
| Brown County | 49 |
| Butler County | 351 |
| Chase County | 47 |
| Chautauqua County | 6 |
| Cherokee County | 170 |
| Cheyenne County | 5 |
| Clark County | 46 |
| Clay County | 22 |
| Cloud County | 42 |
| Coffey County | 71 |
| Comanche County | 9 |
| Cowley County | 198 |
| Crawford County | 418 |
| Decatur County | 5 |
| Dickinson County | 50 |
| Doniphan County | 51 |
| Douglas County | 834 |
| Edwards County | 18 |
| Elk County | 1 |
| Ellis County | 161 |
| Ellsworth County | 22 |
| Finney County | 1,742 |
| Ford County | 2,219 |



Updated 8/17/2020

| Franklin County | 237 |
|--------------------|-------|
| Geary County | 228 |
| Gove County | 5 |
| Graham County | 18 |
| Grant County | 112 |
| Gray County | 79 |
| Greeley County | 4 |
| Greenwood County | 23 |
| Hamilton County | 43 |
| Harper County | 29 |
| Harvey County | 246 |
| Haskell County | 52 |
| Hodgeman County | 11 |
| Jackson County | 164 |
| Jefferson County | 96 |
| Jewell County | 14 |
| Johnson County | 6,615 |
| Kearny County | 68 |
| Kingman County | 27 |
| Kiowa County | 8 |
| Labette County | 159 |
| Lane County | 6 |
| Leavenworth County | 1,576 |
| Lincoln County | 6 |
| Linn County | 53 |
| Logan County | 2 |
| Lyon County | 734 |
| Marion County | 60 |
| Marshall County | 13 |
| McPherson County | 171 |
| Meade County | 59 |
| Miami County | 160 |
| Mitchell County | 28 |
| Montgomery County | 181 |
| Morris County | 13 |
| Morton County | 10 |
| Nemaha County | 51 |
| Neosho County | 68 |
| Ness County | 8 |
| Norton County | 22 |
| Osage County | 51 |



Updated 8/17/2020

| Osborne County | 4 |
|---------------------|--------|
| Ottawa County | 39 |
| Pawnee County | 68 |
| Phillips County | 48 |
| Pottawatomie County | 121 |
| Pratt County | 35 |
| Reno County | 477 |
| Republic County | 31 |
| Rice County | 40 |
| Riley County | 455 |
| Rooks County | 19 |
| Rush County | 11 |
| Russell County | 19 |
| Saline County | 397 |
| Scott County | 66 |
| Sedgwick County | 6,102 |
| Seward County | 1,192 |
| Shawnee County | 1,787 |
| Sheridan County | 7 |
| Sherman County | 17 |
| Smith County | 3 |
| Stafford County | 12 |
| Stanton County | 40 |
| Stevens County | 46 |
| Sumner County | 107 |
| Thomas County | 49 |
| Trego County | 7 |
| Wabaunsee County | 45 |
| Washington County | 2 |
| Wichita County | 4 |
| Wilson County | 15 |
| Woodson County | 12 |
| Wyandotte County | 5451 |
| | 35,167 |



Updated 8/14/2020

- There were 33,885 cases from 103 counties with 402 deaths reported as of 9 a.m.
- There have been 2,020 of 21,086 cases that have been hospitalized.
- There have been 309,158 negative diagnostic tests conducted at KDHE and private labs.
- Age range is 0 years to 103 years (median 37 years)
- There have been 9,223 positive tests at KHEL and 23,761 at private labs.
- 16,583 cases are female and 16,757 are male and 545 unknown.

The state has 416 outbreaks (121 active), accounting for 8,284 associated cases and 258 associated deaths.

| County | Case Count |
|-------------------|------------|
| Allen County | 22 |
| Anderson County | 30 |
| Atchison County | 83 |
| Barber County | 4 |
| Barton County | 149 |
| Bourbon County | 78 |
| Brown County | 47 |
| Butler County | 333 |
| Chase County | 46 |
| Chautauqua County | 6 |
| Cherokee County | 157 |
| Cheyenne County | 5 |
| Clark County | 45 |
| Clay County | 22 |
| Cloud County | 41 |
| Coffey County | 70 |
| Comanche County | 9 |
| Cowley County | 182 |
| Crawford County | 415 |
| Decatur County | 5 |
| Dickinson County | 47 |
| Doniphan County | 46 |
| Douglas County | 805 |
| Edwards County | 16 |
| Elk County | 1 |
| Ellis County | 153 |
| Ellsworth County | 21 |
| Finney County | 1730 |
| Ford County | 2206 |



Updated 8/14/2020

| Franklin County | 222 |
|--------------------|------|
| Geary County | 223 |
| Gove County | 5 |
| Graham County | 18 |
| Grant County | 102 |
| Gray County | 77 |
| Greeley County | 4 |
| Greenwood County | 23 |
| Hamilton County | 43 |
| Harper County | 21 |
| Harvey County | 224 |
| Haskell County | 49 |
| Hodgeman County | 11 |
| Jackson County | 164 |
| Jefferson County | 89 |
| Jewell County | 13 |
| Johnson County | 6357 |
| Kearny County | 66 |
| Kingman County | 25 |
| Kiowa County | 8 |
| Labette County | 153 |
| Lane County | 6 |
| Leavenworth County | 1549 |
| Lincoln County | 6 |
| Linn County | 50 |
| Logan County | 2 |
| Lyon County | 703 |
| Marion County | 59 |
| Marshall County | 14 |
| McPherson County | 164 |
| Meade County | 59 |
| Miami County | 152 |
| Mitchell County | 28 |
| Montgomery County | 168 |
| Morris County | 13 |
| Morton County | 10 |
| Nemaha County | 50 |
| Neosho County | 67 |
| Ness County | 7 |
| Norton County | 23 |
| Osage County | 47 |



Updated 8/14/2020

| Osborne County | 4 |
|---------------------|-------|
| Ottawa County | 37 |
| Pawnee County | 63 |
| Phillips County | 48 |
| Pottawatomie County | 119 |
| Pratt County | 35 |
| Reno County | 418 |
| Republic County | 31 |
| Rice County | 39 |
| Riley County | 451 |
| Rooks County | 18 |
| Rush County | 10 |
| Russell County | 19 |
| Saline County | 385 |
| Scott County | 54 |
| Sedgwick County | 5718 |
| Seward County | 1189 |
| Shawnee County | 1720 |
| Sheridan County | 7 |
| Sherman County | 17 |
| Smith County | 3 |
| Stafford County | 7 |
| Stanton County | 40 |
| Stevens County | 46 |
| Sumner County | 104 |
| Thomas County | 45 |
| Trego County | 7 |
| Wabaunsee County | 43 |
| Washington County | 1 |
| Wichita County | 4 |
| Wilson County | 14 |
| Woodson County | 12 |
| Wyandotte County | 5329 |
| | 33885 |



Updated 8/12/2020

- There were 32,547 cases from 103 counties with 395 deaths reported as of 9 a.m.
- There have been 1,975 of 20,351 cases that have been hospitalized.
- There have been 302,016 negative diagnostic tests conducted at KDHE and private labs.
- Age range is 0 years to 103 years (median 37 years)
- There have been 8,709 positive tests at KHEL and 23,019 at private labs.
- 16,025 cases are female and 16,055 are male and 467 unknown.

The state has 408 outbreaks (123 active), accounting for 8,135 associated cases and 257 associated deaths.

| County | Case Count |
|-------------------|------------|
| Allen County | 17 |
| Anderson County | 30 |
| Atchison County | 74 |
| Barber County | 4 |
| Barton County | 128 |
| Bourbon County | 71 |
| Brown County | 45 |
| Butler County | 314 |
| Chase County | 46 |
| Chautauqua County | 6 |
| Cherokee County | 139 |
| Cheyenne County | 4 |
| Clark County | 45 |
| Clay County | 21 |
| Cloud County | 40 |
| Coffey County | 69 |
| Comanche County | 7 |
| Cowley County | 178 |
| Crawford County | 405 |
| Decatur County | 5 |
| Dickinson County | 45 |
| Doniphan County | 45 |
| Douglas County | 758 |
| Edwards County | 11 |
| Elk County | 1 |
| Ellis County | 148 |
| Ellsworth County | 21 |
| Finney County | 1,715 |



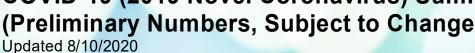
Updated 8/12/2020

| Ford County | 2,191 |
|--------------------|-------|
| Franklin County | 211 |
| Geary County | 202 |
| Gove County | 5 |
| Graham County | 18 |
| Grant County | 98 |
| Gray County | 75 |
| Greeley County | 4 |
| Greenwood County | 23 |
| Hamilton County | 43 |
| Harper County | 16 |
| Harvey County | 218 |
| Haskell County | 45 |
| Hodgeman County | 11 |
| Jackson County | 154 |
| Jefferson County | 86 |
| Jewell County | 12 |
| Johnson County | 6,120 |
| Kearny County | 61 |
| Kingman County | 20 |
| Kiowa County | 8 |
| Labette County | 149 |
| Lane County | 5 |
| Leavenworth County | 1,532 |
| Lincoln County | 6 |
| Linn County | 47 |
| Logan County | 2 |
| Lyon County | 695 |
| Marion County | 58 |
| Marshall County | 15 |
| McPherson County | 159 |
| Meade County | 59 |
| Miami County | 151 |
| Mitchell County | 27 |
| Montgomery County | 163 |
| Morris County | 12 |
| Morton County | 9 |
| Nemaha County | 50 |
| Neosho County | 65 |
| Ness County | 7 |
| Norton County | 22 |



Updated 8/12/2020

| Osage County | 46 |
|---------------------|--------|
| Osborne County | 4 |
| Ottawa County | 35 |
| Pawnee County | 9 |
| Phillips County | 48 |
| Pottawatomie County | 117 |
| Pratt County | 35 |
| Reno County | 360 |
| Republic County | 31 |
| Rice County | 38 |
| Riley County | 446 |
| Rooks County | 18 |
| Rush County | 10 |
| Russell County | 19 |
| Saline County | 373 |
| Scott County | 42 |
| Sedgwick County | 5,334 |
| Seward County | 1,168 |
| Shawnee County | 1,653 |
| Sheridan County | 7 |
| Sherman County | 16 |
| Smith County | 3 |
| Stafford County | 4 |
| Stanton County | 38 |
| Stevens County | 46 |
| Sumner County | 99 |
| Thomas County | 43 |
| Trego County | 6 |
| Wabaunsee County | 43 |
| Washington County | 1 |
| Wichita County | 4 |
| Wilson County | 11 |
| Woodson County | 12 |
| Wyandotte County | 5182 |
| | 32,547 |





- There were 31,730 cases from 103 counties with 387 deaths reported as of 9 a.m.
- There have been 1,911 of 19,844 cases that have been hospitalized.
- There have been 294,939 negative diagnostic tests conducted at KDHE and private labs.
- Age range is 0 years to 103 years (median 37 years)
- There have been 8,531 positive tests at KHEL and 22,444 at private labs.
- 15,645 cases are female and 15,645 are male and 440 unknown.

The state has 397 outbreaks (119 active), accounting for 8,011 associated cases and 253 associated deaths.

| County | Case Count |
|-------------------|------------|
| Allen County | 17 |
| Anderson County | 30 |
| Atchison County | 64 |
| Barber County | 4 |
| Barton County | 117 |
| Bourbon County | 67 |
| Brown County | 44 |
| Butler County | 301 |
| Chase County | 45 |
| Chautauqua County | 6 |
| Cherokee County | 127 |
| Cheyenne County | 3 |
| Clark County | 45 |
| Clay County | 21 |
| Cloud County | 37 |
| Coffey County | 69 |
| Comanche County | 6 |
| Cowley County | 173 |
| Crawford County | 401 |
| Decatur County | 5 |
| Dickinson County | 43 |
| Doniphan County | 45 |
| Douglas County | 746 |
| Edwards County | 11 |
| Elk County | 1 |
| Ellis County | 148 |
| Ellsworth County | 21 |
| Finney County | 1713 |
| Ford County | 2184 |



Updated 8/10/2020

| Franklin County | 199 |
|--------------------|------|
| Geary County | 194 |
| Gove County | 3 |
| Graham County | 18 |
| Grant County | 96 |
| Gray County | 73 |
| Greeley County | 4 |
| Greenwood County | 22 |
| Hamilton County | 42 |
| Harper County | 13 |
| Harvey County | 209 |
| Haskell County | 45 |
| Hodgeman County | 11 |
| Jackson County | 151 |
| Jefferson County | 86 |
| Jewell County | 12 |
| Johnson County | 5913 |
| Kearny County | 61 |
| Kingman County | 21 |
| Kiowa County | 8 |
| Labette County | 142 |
| Lane County | 5 |
| Leavenworth County | 1513 |
| Lincoln County | 6 |
| Linn County | 44 |
| Logan County | 2 |
| Lyon County | 685 |
| Marion County | 58 |
| Marshall County | 10 |
| McPherson County | 153 |
| Meade County | 53 |
| Miami County | 144 |
| Mitchell County | 27 |
| Montgomery County | 162 |
| Morris County | 12 |
| Morton County | 9 |
| Nemaha County | 49 |
| Neosho County | 62 |
| Ness County | 7 |
| Norton County | 22 |
| Osage County | 42 |



Updated 8/10/2020

| Osborne County | 4 |
|---------------------|--------|
| Ottawa County | 35 |
| Pawnee County | 9 |
| Phillips County | 48 |
| Pottawatomie County | 115 |
| Pratt County | 35 |
| Reno County | 291 |
| Republic County | 31 |
| Rice County | 38 |
| Riley County | 445 |
| Rooks County | 19 |
| Rush County | 9 |
| Russell County | 18 |
| Saline County | 370 |
| Scott County | 38 |
| Sedgwick County | 5207 |
| Seward County | 1158 |
| Shawnee County | 1588 |
| Sheridan County | 7 |
| Sherman County | 16 |
| Smith County | 3 |
| Stafford County | 4 |
| Stanton County | 37 |
| Stevens County | 46 |
| Sumner County | 101 |
| Thomas County | 38 |
| Trego County | 6 |
| Wabaunsee County | 43 |
| Washington County | 1 |
| Wichita County | 4 |
| Wilson County | 10 |
| Woodson County | 11 |
| Wyandotte County | 5063 |
| | 31,730 |



Updated 8/7/2020

- There were 30,638 cases from 103 counties with 380 deaths reported as of 9 a.m.
- There have been 1,875 of 19,381 cases that have been hospitalized.
- There have been 285,874 negative diagnostic tests conducted at KDHE and private labs.
- Age range is 0 years to 103 years (median 37 years)
- There have been 8,324 positive tests at KHEL and 21,565 at private labs.
- 15,100 cases are female and 15,106 are male and 432 unknown.

The state has 389 outbreaks (150 active), accounting for 7,944 associated cases and 249 associated deaths.

- o Corrections, 11 clusters (8 active) accounting for 1088 cases and 6 deaths.
- o Daycare or Schools, 15 clusters (5 active) accounting for 63 cases.
- o Gatherings, 59 clusters (21 active), accounting for 653 cases and 17 deaths.
- o Group Homes, 17 clusters (8 active) accounting for 187 cases and 4 deaths.
- Healthcare Facilities, 18 clusters (6 active) accounting for 152 cases and 1 death.
- Long-Term Care Facilities, 102 clusters (43 active) accounting for 1,382 cases and 197 deaths.
- o Meat Packing, 15 clusters (9 active) accounting for 3,275 cases and 17 deaths.
- o Private Business, 143 clusters (47 active), accounting for 1,080 cases and 7 deaths.
- o Sports, 9 clusters (3 active), accounting for 64 cases.

| County | Case Count |
|-------------------|------------|
| Allen County | 17 |
| Anderson County | 28 |
| Atchison County | 62 |
| Barber County | 4 |
| Barton County | 112 |
| Bourbon County | 64 |
| Brown County | 42 |
| Butler County | 278 |
| Chase County | 41 |
| Chautauqua County | 5 |
| Cherokee County | 109 |
| Cheyenne County | 3 |
| Clark County | 45 |
| Clay County | 21 |



Updated 8/7/2020

| Cloud County | 32 |
|--------------------|-------|
| Coffey County | 69 |
| Comanche County | 5 |
| Cowley County | 165 |
| Crawford County | 395 |
| Decatur County | 5 |
| Dickinson County | 42 |
| Doniphan County | 45 |
| Douglas County | 717 |
| Edwards County | 11 |
| Elk County | 1 |
| Ellis County | 144 |
| Ellsworth County | 21 |
| Finney County | 1,706 |
| Ford County | 2,161 |
| Franklin County | 183 |
| Geary County | 193 |
| Gove County | 3 |
| Graham County | 17 |
| Grant County | 90 |
| Gray County | 73 |
| Greeley County | 4 |
| Greenwood County | 20 |
| Hamilton County | 41 |
| Harper County | 11 |
| Harvey County | 198 |
| Haskell County | 44 |
| Hodgeman County | 11 |
| Jackson County | 146 |
| Jefferson County | 80 |
| Jewell County | 11 |
| Johnson County | 5637 |
| Kearny County | 59 |
| Kingman County | 17 |
| Kiowa County | 7 |
| Labette County | 133 |
| Lane County | 5 |
| Leavenworth County | 1487 |
| Lincoln County | 6 |
| Linn County | 39 |
| Logan County | 2 |



Updated 8/7/2020

| Lyon County | 668 |
|---------------------|------|
| Marion County | 58 |
| Marshall County | 9 |
| McPherson County | 147 |
| Meade County | 52 |
| Miami County | 136 |
| Mitchell County | 27 |
| Montgomery County | 157 |
| Morris County | 11 |
| Morton County | 9 |
| Nemaha County | 48 |
| Neosho County | 62 |
| Ness County | 7 |
| Norton County | 22 |
| Osage County | 41 |
| Osborne County | 4 |
| Ottawa County | 34 |
| Pawnee County | 8 |
| Phillips County | 48 |
| Pottawatomie County | 113 |
| Pratt County | 33 |
| Reno County | 269 |
| Republic County | 31 |
| Rice County | 35 |
| Riley County | 438 |
| Rooks County | 18 |
| Rush County | 9 |
| Russell County | 16 |
| Saline County | 354 |
| Scott County | 29 |
| Sedgwick County | 4935 |
| Seward County | 1144 |
| Shawnee County | 1522 |
| Sheridan County | 7 |
| Sherman County | 15 |
| Smith County | 3 |
| Stafford County | 3 |
| Stanton County | 35 |
| Stevens County | 46 |
| Sumner County | 99 |
| Thomas County | 35 |



Updated 8/7/2020

| Trego County | 6 |
|-------------------|--------|
| Wabaunsee County | 42 |
| Washington County | 1 |
| Wichita County | 4 |
| Wilson County | 9 |
| Woodson County | 11 |
| Wyandotte County | 4961 |
| | 30,638 |



Updated 8/5/2020

- There were 29,717 cases from 103 counties with 368 deaths reported as of 9 a.m.
- There have been 1,821 of 18,821 cases that have been hospitalized.
- There have been 279,001 negative diagnostic tests conducted at KDHE and private labs.
- Age range is 0 years to 103 years (median 37 years)
- There have been 8,203 positive tests at KHEL and 20,787 at private labs.
- 14,627 cases are female and 14,669 are male and 421 unknown.

The state has 370 outbreaks (145 active), accounting for 7,853 associated cases and 247 associated deaths.

- o Corrections, 9 clusters (6 active) accounting for 1054 cases and 6 deaths.
- o Daycare or Schools, 14 clusters (6 active) accounting for 62 cases.
- o Gatherings, 55 clusters (18 active), accounting for 628 cases and 16 deaths.
- o Group Homes, 17 clusters (5 active) accounting for 187 cases and 4 deaths.
- Healthcare Facilities, 18 clusters (7 active) accounting for 154 cases and 1 death.
- o Long-Term Care Facilities, 98 clusters (44 active) accounting for 1,377 cases and 196 deaths.
- o Meat Packing, 14 clusters (9 active) accounting for 3,276 cases and 17 deaths.
- o Private Business, 136 clusters (45 active), accounting for 1,050 cases and 7 deaths.
- o Sports, 9 clusters (3 active), accounting for 63 cases.

| County | Case Count |
|-------------------|------------|
| Allen County | 16 |
| Anderson County | 27 |
| Atchison County | 62 |
| Barber County | 4 |
| Barton County | 108 |
| Bourbon County | 61 |
| Brown County | 40 |
| Butler County | 251 |
| Chase County | 37 |
| Chautauqua County | 5 |
| Cherokee County | 83 |
| Cheyenne County | 2 |



Updated 8/5/2020

| Clark County | 46 |
|--------------------|------|
| Clay County | 19 |
| Cloud County | 30 |
| Coffey County | 70 |
| Comanche County | 3 |
| Cowley County | 159 |
| Crawford County | 392 |
| Decatur County | 5 |
| Dickinson County | 41 |
| Doniphan County | 43 |
| Douglas County | 700 |
| Edwards County | 10 |
| Elk County | 1 |
| Ellis County | 138 |
| Ellsworth County | 21 |
| Finney County | 1694 |
| Ford County | 2147 |
| Franklin County | 177 |
| Geary County | 185 |
| Gove County | 3 |
| Graham County | 17 |
| Grant County | 82 |
| Gray County | 70 |
| Greeley County | 3 |
| Greenwood County | 17 |
| Hamilton County | 41 |
| Harper County | 10 |
| Harvey County | 190 |
| Haskell County | 41 |
| Hodgeman County | 11 |
| Jackson County | 148 |
| Jefferson County | 77 |
| Jewell County | 10 |
| Johnson County | 5434 |
| Kearny County | 55 |
| Kingman County | 12 |
| Kiowa County | 7 |
| Labette County | 118 |
| Lane County | 5 |
| Leavenworth County | 1472 |
| Lincoln County | 6 |



Updated 8/5/2020

| Linn County | 39 |
|---------------------|------|
| Logan County | 2 |
| Lyon County | 654 |
| Marion County | 56 |
| Marshall County | 9 |
| McPherson County | 143 |
| Meade County | 50 |
| Miami County | 133 |
| Mitchell County | 27 |
| Montgomery County | 152 |
| Morris County | 11 |
| Morton County | 9 |
| Nemaha County | 48 |
| Neosho County | 60 |
| Ness County | 7 |
| Norton County | 22 |
| Osage County | 38 |
| Osborne County | 4 |
| Ottawa County | 32 |
| Pawnee County | 8 |
| Phillips County | 47 |
| Pottawatomie County | 113 |
| Pratt County | 33 |
| Reno County | 251 |
| Republic County | 31 |
| Rice County | 32 |
| Riley County | 428 |
| Rooks County | 17 |
| Rush County | 9 |
| Russell County | 15 |
| Saline County | 345 |
| Scott County | 29 |
| Sedgwick County | 4723 |
| Seward County | 1138 |
| Shawnee County | 1476 |
| Sheridan County | 7 |
| Sherman County | 15 |
| Smith County | 3 |
| Stafford County | 3 |
| Stanton County | 30 |
| Stevens County | 45 |



Updated 8/5/2020

| Sumner County | 98 |
|-------------------|--------|
| Thomas County | 34 |
| Trego County | 5 |
| Wabaunsee County | 42 |
| Washington County | 3 |
| Wichita County | 4 |
| Wilson County | 9 |
| Woodson County | 11 |
| Wyandotte County | 4811 |
| | 29,717 |



Updated 8/3/2020

- There were 28,876 cases from 103 counties with 365 deaths reported as of 9 a.m.
- There have been 1,782 of 18,247 cases that have been hospitalized.
- There have been 272,963 negative diagnostic tests conducted at KDHE and private labs.
- Age range is 0 years to 103 years (median 37 years)
- There have been 7,981 positive tests at KHEL and 20,254 at private labs.
- 14,211 cases are female and 14,255 are male and 410 unknown.

The state has 360 outbreaks (138 active), accounting for 7,710 associated cases and 243 associated deaths.

- o Corrections, 8 clusters (5 active) accounting for 1048 cases and 6 deaths
- o Daycare or Schools, 15 clusters (7 active) accounting for 64 cases.
- o Gatherings, 54 clusters (19 active), accounting for 628 cases and 16 deaths.
 - Breakdowns of gatherings include:
 - Bars/Restaurants 10 clusters (2 active)
 - Camp 1 cluster (1 active)
 - Private Event 31 clusters (14 active)
 - Religious Gathering 12 clusters (2 active)
- o Group Homes, 17 clusters (8 active) accounting for 182 cases and 3 deaths.
- Healthcare Facilities, 17 clusters (6 active) accounting for 135 cases and 1 death.
- o Long-Term Care Facilities, 86 clusters (42 active) accounting for 1,242 cases and 188 deaths.
- o Meat Packing, 14 clusters (8 active) accounting for 3,243 cases and 17 deaths
- o Private Business, 132 clusters (41 active), accounting for 1,024 cases and 7 deaths.
- o Sports, 8 clusters (2 active), accounting for 59 cases.

| County | Case Count |
|-----------------|------------|
| Allen County | 14 |
| Anderson County | 27 |
| Atchison County | 60 |
| Barber County | 4 |
| Barton County | 101 |
| Bourbon County | 59 |
| Brown County | 36 |
| Butler County | 237 |
| Chase County | 34 |



Updated 8/3/2020

| Chautauqua County | 5 |
|-------------------|------|
| Cherokee County | 74 |
| Cheyenne County | 2 |
| Clark County | 44 |
| Clay County | 19 |
| Cloud County | 30 |
| Coffey County | 68 |
| Comanche County | 3 |
| Cowley County | 158 |
| Crawford County | 391 |
| Decatur County | 5 |
| Dickinson County | 39 |
| Doniphan County | 43 |
| Douglas County | 685 |
| Edwards County | 10 |
| Elk County | 1 |
| Ellis County | 135 |
| Ellsworth County | 18 |
| Finney County | 1655 |
| Ford County | 2121 |
| Franklin County | 159 |
| Geary County | 181 |
| Gove County | 3 |
| Graham County | 17 |
| Grant County | 82 |
| Gray County | 69 |
| Greeley County | 3 |
| Greenwood County | 16 |
| Hamilton County | 41 |
| Harper County | 9 |
| Harvey County | 180 |
| Haskell County | 39 |
| Hodgeman County | 11 |
| Jackson County | 144 |
| Jefferson County | 72 |
| Jewell County | 10 |
| Johnson County | 5252 |
| Kearny County | 55 |
| Kingman County | 10 |
| Kiowa County | 6 |
| Labette County | 110 |



Updated 8/3/2020

| Lane County | 5 |
|---------------------|------|
| Leavenworth County | 1457 |
| Lincoln County | 6 |
| Linn County | 38 |
| Logan County | 2 |
| Lyon County | 650 |
| Marion County | 52 |
| Marshall County | 9 |
| McPherson County | 140 |
| Meade County | 45 |
| Miami County | 130 |
| Mitchell County | 27 |
| Montgomery County | 149 |
| Morris County | 9 |
| Morton County | 9 |
| Nemaha County | 47 |
| Neosho County | 56 |
| Ness County | 6 |
| Norton County | 22 |
| Osage County | 37 |
| Osborne County | 4 |
| Ottawa County | 30 |
| Pawnee County | 8 |
| Phillips County | 46 |
| Pottawatomie County | 112 |
| Pratt County | 33 |
| Reno County | 239 |
| Republic County | 31 |
| Rice County | 28 |
| Riley County | 425 |
| Rooks County | 17 |
| Rush County | 7 |
| Russell County | 12 |
| Saline County | 332 |
| Scott County | 28 |
| Sedgwick County | 4506 |
| Seward County | 1127 |
| Shawnee County | 1443 |
| Sheridan County | 7 |
| Sherman County | 15 |
| Smith County | 3 |



Updated 8/3/2020

| Stafford County | 3 |
|-------------------|-------|
| Stanton County | 24 |
| Stevens County | 44 |
| Sumner County | 98 |
| Thomas County | 29 |
| Trego County | 5 |
| Wabaunsee County | 40 |
| Washington County | 2 |
| Wichita County | 4 |
| Wilson County | 10 |
| Woodson County | 10 |
| Wyandotte County | 4711 |
| | 28876 |



Updated 7/31/2020

- There were 27,812 cases from 103 counties with 358 deaths reported as of 9 a.m.
- There have been 1,751 of 17,804 cases that have been hospitalized.
- There have been 264,695 negative diagnostic tests conducted at KDHE and private labs.
- Age range is 0 years to 103 years (median 37 years)
- There have been 7,762 positive tests at KHEL and 19,409 at private labs.
- 13,653 cases are female and 13,744 are male and 415 unknown.

The state has 349 outbreaks (141 active), accounting for 7,604 associated cases and 241 associated deaths.

o Please review map dashboard for additional cluster information.

| County | Case Count |
|-------------------|------------|
| Allen County | 14 |
| Anderson County | 27 |
| Atchison County | 59 |
| Barber County | 4 |
| Barton County | 92 |
| Bourbon County | 57 |
| Brown County | 36 |
| Butler County | 215 |
| Chase County | 6 |
| Chautauqua County | 5 |
| Cherokee County | 70 |
| Cheyenne County | 2 |
| Clark County | 44 |
| Clay County | 18 |
| Cloud County | 29 |
| Coffey County | 67 |
| Comanche County | 3 |
| Cowley County | 151 |
| Crawford County | 380 |
| Decatur County | 5 |
| Dickinson County | 37 |
| Doniphan County | 42 |
| Douglas County | 663 |
| Edwards County | 10 |
| Elk County | 1 |
| Ellis County | 130 |



Updated 7/31/2020

| Ellsworth County | 18 |
|--------------------|-------|
| Finney County | 1,646 |
| Ford County | 2,106 |
| Franklin County | 150 |
| Geary County | 179 |
| Gove County | 3 |
| Graham County | 17 |
| Grant County | 80 |
| Gray County | 64 |
| Greeley County | 3 |
| Greenwood County | 15 |
| Hamilton County | 41 |
| Harper County | 8 |
| Harvey County | 165 |
| Haskell County | 39 |
| Hodgeman County | 11 |
| Jackson County | 143 |
| Jefferson County | 61 |
| Jewell County | 9 |
| Johnson County | 4,995 |
| Kearny County | 54 |
| Kingman County | 9 |
| Kiowa County | 6 |
| Labette County | 109 |
| Lane County | 5 |
| Leavenworth County | 1,422 |
| Lincoln County | 6 |
| Linn County | 33 |
| Logan County | 2 |
| Lyon County | 636 |
| Marion County | 51 |
| Marshall County | 9 |
| McPherson County | 139 |
| Meade County | 44 |
| Miami County | 122 |
| Mitchell County | 27 |
| Montgomery County | 140 |
| Morris County | 9 |
| Morton County | 9 |
| Nemaha County | 46 |
| Neosho County | 51 |



Updated 7/31/2020

| Ness County | 5 |
|---------------------|--------|
| Norton County | 22 |
| Osage County | 37 |
| Osborne County | 4 |
| Ottawa County | 30 |
| Pawnee County | 7 |
| Phillips County | 43 |
| Pottawatomie County | 108 |
| Pratt County | 33 |
| Reno County | 229 |
| Republic County | 27 |
| Rice County | 26 |
| Riley County | 418 |
| Rooks County | 16 |
| Rush County | 6 |
| Russell County | 11 |
| Saline County | 327 |
| Scott County | 26 |
| Sedgwick County | 4,196 |
| Seward County | 1,119 |
| Shawnee County | 1,398 |
| Sheridan County | 7 |
| Sherman County | 14 |
| Smith County | 3 |
| Stafford County | 3 |
| Stanton County | 23 |
| Stevens County | 43 |
| Sumner County | 97 |
| Thomas County | 29 |
| Trego County | 5 |
| Wabaunsee County | 39 |
| Washington County | 2 |
| Wichita County | 3 |
| Wilson County | 10 |
| Woodson County | 10 |
| Wyandotte County | 4587 |
| | 27,812 |



Updated 7/29/2020

- There were 26,870 cases from 103 counties with 349 deaths reported as of 9 a.m.
- There have been 1,700 of 17,218 cases that have been hospitalized.
- There have been 258,079 negative diagnostic tests conducted at KDHE and private labs.
- Age range is 0 years to 103 years (median 37 years)
- There have been 7,622 positive tests at KHEL and 18,705 at private labs.
- 13,165 cases are female and 13,305 are male and 400 unknown.

The state has 337 outbreaks (138 active), accounting for 7,521 associated cases and 238 associated deaths.

- o Corrections, 7 clusters (3 active) accounting for 1040 cases and 6 deaths
- o Daycare or Schools, 14 clusters (9 active) accounting for 62 cases.
- o Gatherings, 51 clusters (20 active), accounting for 601 cases and 16 deaths.
 - Breakdowns of gatherings include:
 - Bars/Restaurants 11 total (5 active)
 - Camp 1 total (1 active)
 - Private Event 27 total (12 active)
 - Religious Gathering 12 total (2 active)
- o Group Homes, 15 clusters (6 active) accounting for 165 cases and 3 deaths.
- o Healthcare Facilities, 17 clusters (10 active) accounting for 131 cases and 1 death.
- o Long-Term Care Facilities, 86 clusters (35 active) accounting for 1,242 cases and 188 deaths.
- o Meat Packing, 13 clusters (8 active) accounting for 3,233 cases and 17 deaths
- o Private Business, 126 clusters (44 active), accounting for 985 cases and 7 deaths.
- o Sports, 8 clusters (3 active), accounting for 59 cases.

| County | Case Count |
|-----------------|------------|
| Allen County | 13 |
| Anderson County | 25 |
| Atchison County | 56 |
| Barber County | 4 |
| Barton County | 85 |
| Bourbon County | 52 |
| Brown County | 28 |
| Butler County | 195 |



| Chase County | 6 |
|-------------------|------|
| Chautauqua County | 5 |
| Cherokee County | 68 |
| Cheyenne County | 2 |
| Clark County | 42 |
| Clay County | 17 |
| Cloud County | 28 |
| Coffey County | 65 |
| Comanche County | 3 |
| Cowley County | 146 |
| Crawford County | 375 |
| Decatur County | 5 |
| Dickinson County | 37 |
| Doniphan County | 41 |
| Douglas County | 632 |
| Edwards County | 9 |
| Elk County | 1 |
| Ellis County | 127 |
| Ellsworth County | 18 |
| Finney County | 1632 |
| Ford County | 2087 |
| Franklin County | 147 |
| Geary County | 177 |
| Gove County | 3 |
| Graham County | 16 |
| Grant County | 79 |
| Gray County | 57 |
| Greeley County | 3 |
| Greenwood County | 15 |
| Hamilton County | 40 |
| Harper County | 8 |
| Harvey County | 150 |
| Haskell County | 38 |
| Hodgeman County | 11 |
| Jackson County | 138 |
| Jefferson County | 56 |
| Jewell County | 8 |
| Johnson County | 4813 |
| Kearny County | 54 |
| Kingman County | 8 |
| Kiowa County | 6 |



| Labette County | 107 |
|---------------------|------|
| Lane County | 5 |
| Leavenworth County | 1406 |
| Lincoln County | 6 |
| Linn County | 30 |
| Logan County | 2 |
| Lyon County | 619 |
| Marion County | 50 |
| Marshall County | 9 |
| McPherson County | 131 |
| Meade County | 40 |
| Miami County | 113 |
| Mitchell County | 27 |
| Montgomery County | 128 |
| Morris County | 7 |
| Morton County | 9 |
| Nemaha County | 44 |
| Neosho County | 49 |
| Ness County | 5 |
| Norton County | 22 |
| Osage County | 37 |
| Osborne County | 3 |
| Ottawa County | 30 |
| Pawnee County | 7 |
| Phillips County | 42 |
| Pottawatomie County | 107 |
| Pratt County | 33 |
| Reno County | 217 |
| Republic County | 25 |
| Rice County | 23 |
| Riley County | 412 |
| Rooks County | 15 |
| Rush County | 5 |
| Russell County | 8 |
| Saline County | 316 |
| Scott County | 24 |
| Sedgwick County | 3951 |
| Seward County | 1087 |
| Shawnee County | 1374 |
| Sheridan County | 7 |
| Sherman County | 12 |



| Smith County | 3 |
|-------------------|--------|
| Stafford County | 3 |
| Stanton County | 21 |
| Stevens County | 43 |
| Sumner County | 92 |
| Thomas County | 27 |
| Trego County | 5 |
| Wabaunsee County | 39 |
| Washington County | 2 |
| Wichita County | 3 |
| Wilson County | 8 |
| Woodson County | 10 |
| Wyandotte County | 4439 |
| | 26,870 |



Updated 7/27/2020

- There were 26,172 cases from 103 counties with 335 deaths reported as of 9 a.m.
- There have been 1,644 of 16,608 cases that have been hospitalized.
- There have been 252,764 negative diagnostic tests conducted at KDHE and private labs.
- Age range is 0 years to 103 years (median 37 years)
- There have been 7,460 positive tests at KHEL and 18,173 at private labs.
- 12,799 cases are female and 12,970 are male and 403 unknown.

The state has 325 outbreaks (131 active), accounting for 7,448 associated cases and 235 associated deaths.

- o Corrections, 7 clusters (3 active) accounting for 1040 cases and 6 deaths
- o Daycare or Schools, 14 clusters (9 active) accounting for 62 cases.
- o Gatherings, 50 clusters (22 active), accounting for 635 cases and 15 deaths.
- o Group Homes, 14 clusters (5 active) accounting for 110 cases and 3 deaths.
- o Healthcare Facilities, 16 clusters (8 active) accounting for 123 cases and 1 death.
- o Long-Term Care Facilities, 82 clusters (32 active) accounting for 1,226 cases and 186 deaths.
- o Meat Packing, 13 clusters (8 active) accounting for 3,233 cases and 17 deaths.
- o Private Business, 122 clusters (42 active), accounting for 965 cases and 7 deaths.
- o Sports, 7 clusters (2 active), accounting for 55 cases.

| County | Case Count |
|-------------------|------------|
| Allen County | 13 |
| Anderson County | 24 |
| Atchison County | 55 |
| Barber County | 4 |
| Barton County | 84 |
| Bourbon County | 51 |
| Brown County | 27 |
| Butler County | 187 |
| Chase County | 6 |
| Chautauqua County | 5 |
| Cherokee County | 66 |
| Cheyenne County | 2 |
| Clark County | 41 |
| Clay County | 17 |



| Cloud County | 28 |
|--------------------|-------|
| Coffey County | 65 |
| Comanche County | 3 |
| Cowley County | 140 |
| Crawford County | 373 |
| Decatur County | 5 |
| Dickinson County | 36 |
| Doniphan County | 40 |
| Douglas County | 616 |
| Edwards County | 9 |
| Elk County | 1 |
| Ellis County | 115 |
| Ellsworth County | 16 |
| Finney County | 1,626 |
| Ford County | 2,075 |
| Franklin County | 142 |
| Geary County | 176 |
| Gove County | 3 |
| Graham County | 15 |
| Grant County | 78 |
| Gray County | 54 |
| Greeley County | 3 |
| Greenwood County | 14 |
| Hamilton County | 39 |
| Harper County | 8 |
| Harvey County | 143 |
| Haskell County | 38 |
| Hodgeman County | 11 |
| Jackson County | 134 |
| Jefferson County | 51 |
| Jewell County | 8 |
| Johnson County | 4,643 |
| Kearny County | 54 |
| Kingman County | 7 |
| Kiowa County | 6 |
| Labette County | 110 |
| Lane County | 5 |
| Leavenworth County | 1,392 |
| Lincoln County | 6 |
| Linn County | 28 |
| Logan County | 2 |



| Lyon County | 608 |
|---------------------|-------|
| Marion County | 46 |
| Marshall County | 8 |
| McPherson County | 126 |
| Meade County | 40 |
| Miami County | 108 |
| Mitchell County | 26 |
| Montgomery County | 122 |
| Morris County | 7 |
| Morton County | 9 |
| Nemaha County | 44 |
| Neosho County | 49 |
| Ness County | 5 |
| Norton County | 22 |
| Osage County | 32 |
| Osborne County | 3 |
| Ottawa County | 30 |
| Pawnee County | 7 |
| Phillips County | 41 |
| Pottawatomie County | 107 |
| Pratt County | 31 |
| Reno County | 214 |
| Republic County | 25 |
| Rice County | 22 |
| Riley County | 409 |
| Rooks County | 15 |
| Rush County | 5 |
| Russell County | 8 |
| Saline County | 310 |
| Scott County | 23 |
| Sedgwick County | 3,816 |
| Seward County | 1,081 |
| Shawnee County | 1,324 |
| Sheridan County | 7 |
| Sherman County | 9 |
| Smith County | 3 |
| Stafford County | 2 |
| Stanton County | 21 |
| Stevens County | 41 |
| Sumner County | 88 |
| Thomas County | 26 |



| Trego County | 3 |
|-------------------|--------|
| Wabaunsee County | 39 |
| Washington County | 2 |
| Wichita County | 2 |
| Wilson County | 9 |
| Woodson County | 10 |
| Wyandotte County | 4,287 |
| _ | 26,172 |



- There were 25,109 cases from 103 counties with 326 deaths reported as of 9 a.m.
- There have been 1,596 of 16,040 cases that have been hospitalized.
- There have been 252,858 negative tests conducted at KDHE and private labs.
- Age range is 0 years to 103 years (median 37 years)
- There have been 7,135 positive tests at KHEL and 17,379 at private labs.
- 12,239 cases are female and 12,462 are male and 408 unknown.
- The state has 315 clusters, 136 which are active, accounting for a total of 7,258 cases and 230 deaths.
 - o Corrections, 5 clusters (1 active) accounting for 1028 cases and 6 deaths.
 - o Daycare or Schools, 12 clusters (9 active) accounting for 55 cases.
 - o Gatherings, 50 clusters (25 active), accounting for 603 cases and 15 deaths.
 - o Group Homes, 12 clusters (4 active) accounting for 136 cases and 3 deaths.
 - Healthcare Facilities, 15 clusters (7 active) accounting for 119 cases and 1 death.
 - o Long-Term Care Facilities, 82 clusters (36 active) accounting for 1,206 cases and 185 deaths.
 - o Meat Packing, 13 clusters (9 active) accounting for 3,233 cases and 17 deaths.
 - o Private Business, 119 clusters (40 active), accounting for 943 cases and 7 deaths.
 - o Sports, 7 clusters (5 active), accounting for 55 cases.

| county | ALLCase_Count |
|-------------------|---------------|
| Allen County | 11 |
| Anderson County | 23 |
| Atchison County | 50 |
| Barber County | 4 |
| Barton County | 80 |
| Bourbon County | 49 |
| Brown County | 25 |
| Butler County | 172 |
| Chase County | 6 |
| Chautauqua County | 5 |
| Cherokee County | 62 |
| Cheyenne County | 2 |
| Clark County | 40 |
| Clay County | 15 |



| Cloud County | 26 |
|--------------------|------|
| Coffey County | 63 |
| Comanche County | 3 |
| Cowley County | 128 |
| Crawford County | 367 |
| Decatur County | 4 |
| Dickinson County | 33 |
| Doniphan County | 39 |
| Douglas County | 597 |
| Edwards County | 9 |
| Elk County | 1 |
| Ellis County | 107 |
| Ellsworth County | 15 |
| Finney County | 1604 |
| Ford County | 2069 |
| Franklin County | 135 |
| Geary County | 173 |
| Gove County | 3 |
| Graham County | 10 |
| Grant County | 78 |
| Gray County | 47 |
| Greeley County | 3 |
| Greenwood County | 14 |
| Hamilton County | 38 |
| Harper County | 8 |
| Harvey County | 140 |
| Haskell County | 38 |
| Hodgeman County | 10 |
| Jackson County | 131 |
| Jefferson County | 46 |
| Jewell County | 7 |
| Johnson County | 4381 |
| Kearny County | 53 |
| Kingman County | 6 |
| Kiowa County | 6 |
| Labette County | 106 |
| Lane County | 5 |
| Leavenworth County | 1372 |
| Lincoln County | 6 |
| Linn County | 26 |
| Logan County | 2 |



| Lyon County | 586 |
|---------------------|------|
| Marion County | 42 |
| Marshall County | 7 |
| McPherson County | 121 |
| Meade County | 38 |
| Miami County | 96 |
| Mitchell County | 22 |
| Montgomery County | 109 |
| Morris County | 7 |
| Morton County | 9 |
| Nemaha County | 41 |
| Neosho County | 49 |
| Ness County | 5 |
| Norton County | 21 |
| Osage County | 32 |
| Osborne County | 3 |
| Ottawa County | 28 |
| Pawnee County | 8 |
| Phillips County | 37 |
| Pottawatomie County | 105 |
| Pratt County | 30 |
| Reno County | 197 |
| Republic County | 23 |
| Rice County | 22 |
| Riley County | 403 |
| Rooks County | 14 |
| Rush County | 5 |
| Russell County | 5 |
| Saline County | 298 |
| Scott County | 21 |
| Sedgwick County | 3579 |
| Seward County | 1073 |
| Shawnee County | 1268 |
| Sheridan County | 7 |
| Sherman County | 9 |
| Smith County | 3 |
| Stafford County | 2 |
| Stanton County | 18 |
| Stevens County | 40 |
| Sumner County | 78 |
| Thomas County | 25 |



| Trego County | 3 |
|-------------------|--------|
| Wabaunsee County | 39 |
| Washington County | 2 |
| Wichita County | 2 |
| Wilson County | 7 |
| Woodson County | 10 |
| Wyandotte County | 4107 |
| | 25,109 |



- There were 24,104 cases from 103 counties with 308 deaths reported as of 9 a.m.
- There have been 1,545 of 15,206 cases that have been hospitalized.
- There have been 244,582 negative tests conducted at KDHE and private labs.
- Age range is 0 years to 103 years (median 37 years)
- There have been 6,982 positive tests at KHEL and 16,604 at private labs.
- 11,712 cases are female and 11,994 are male and 398 unknown.
- The state has 303 clusters, 136 which are active, accounting for a total of 7,258 cases and 230 deaths.
 - o Corrections, 6 clusters (2 active) accounting for 1031 cases and 7 deaths.
 - o Daycare or Schools, 12 clusters (9 active) accounting for 44 cases.
 - o Gatherings, 47 clusters (24 active), accounting for 587 cases and 15 deaths.
 - o Group Homes, 12 clusters (6 active) accounting for 136 cases and 3 deaths.
 - Healthcare Facilities, 15 clusters (7 active) accounting for 113 cases and 1 death.
 - o Long-Term Care Facilities, 78 clusters (33 active) accounting for 1,145 cases and 180 deaths.
 - o Meat Packing, 12 clusters (10 active) accounting for 3,229 cases and 17 deaths.
 - o Private Business, 115 clusters (40 active), accounting for 920 cases and 6 deaths.
 - o Sports, 6 clusters (5 active), accounting for 539 cases.

| County | Case Count |
|-------------------|------------|
| Allen County | 11 |
| Anderson County | 24 |
| Atchison County | 48 |
| Barber County | 4 |
| Barton County | 74 |
| Bourbon County | 47 |
| Brown County | 25 |
| Butler County | 144 |
| Chase County | 6 |
| Chautauqua County | 5 |
| Cherokee County | 63 |
| Cheyenne County | 2 |
| Clark County | 38 |
| Clay County | 13 |



| Cloud County | 26 |
|--------------------|------|
| Coffey County | 62 |
| Comanche County | 3 |
| Cowley County | 117 |
| Crawford County | 360 |
| Decatur County | 5 |
| Dickinson County | 32 |
| Doniphan County | 34 |
| Douglas County | 552 |
| Edwards County | 9 |
| Elk County | 1 |
| Ellis County | 99 |
| Ellsworth County | 14 |
| Finney County | 1595 |
| Ford County | 2065 |
| Franklin County | 124 |
| Geary County | 160 |
| Gove County | 2 |
| Graham County | 10 |
| Grant County | 71 |
| Gray County | 44 |
| Greeley County | 3 |
| Greenwood County | 13 |
| Hamilton County | 38 |
| Harper County | 6 |
| Harvey County | 127 |
| Haskell County | 35 |
| Hodgeman County | 10 |
| Jackson County | 131 |
| Jefferson County | 44 |
| Jewell County | 5 |
| Johnson County | 4158 |
| Kearny County | 53 |
| Kingman County | 5 |
| Kiowa County | 6 |
| Labette County | 103 |
| Lane County | 5 |
| Leavenworth County | 1333 |
| Lincoln County | 5 |
| Linn County | 25 |
| Logan County | 2 |



| Lyon County | 558 |
|---------------------|------|
| Marion County | 36 |
| Marshall County | 7 |
| McPherson County | 118 |
| Meade County | 37 |
| Miami County | 89 |
| Mitchell County | 21 |
| Montgomery County | 106 |
| Morris County | 6 |
| Morton County | 7 |
| Nemaha County | 41 |
| Neosho County | 49 |
| Ness County | 5 |
| Norton County | 21 |
| Osage County | 32 |
| Osborne County | 3 |
| Ottawa County | 26 |
| Pawnee County | 7 |
| Phillips County | 36 |
| Pottawatomie County | 102 |
| Pratt County | 28 |
| Reno County | 179 |
| Republic County | 21 |
| Rice County | 16 |
| Riley County | 389 |
| Rooks County | 11 |
| Rush County | 5 |
| Russell County | 4 |
| Saline County | 284 |
| Scott County | 21 |
| Sedgwick County | 3368 |
| Seward County | 1067 |
| Shawnee County | 1237 |
| Sheridan County | 7 |
| Sherman County | 9 |
| Smith County | 3 |
| Stafford County | 2 |
| Stanton County | 17 |
| Stevens County | 40 |
| Sumner County | 72 |
| Thomas County | 23 |



| Trego County | 3 |
|-------------------|-------|
| Wabaunsee County | 38 |
| Washington County | 2 |
| Wichita County | 1 |
| Wilson County | 7 |
| Woodson County | 10 |
| Wyandotte County | 3937 |
| | 24104 |



- There were 23,334 cases from 102 counties with 307 deaths reported as of 9 a.m.
- There have been 1,497 of 14,526 cases that have been hospitalized.
- There have been 238,197 negative tests conducted at KDHE and private labs.
- Age range is 0 years to 103 years (median 37 years)
- There have been 6,920 positive tests at KHEL and 15,903 at private labs.
- 11,325 cases are female and 11,629 are male and 380 unknown.
- The state has 292 clusters, 129 which are active, accounting for a total of 7,160 cases and 228 deaths.
 - o Corrections, 5 clusters (1 active) accounting for 1029 cases and 7 deaths.
 - o Daycare or Schools, 10 clusters (7 active) accounting for 40 cases.
 - o Gatherings, 48 clusters (27 active), accounting for 570 cases and 15 deaths.
 - o Group Homes, 12 clusters (6 active) accounting for 131 cases and 3 deaths.
 - o Healthcare Facilities, 13 clusters (5 active) accounting for 89 cases.
 - o Long-Term Care Facilities, 75 clusters (31 active) accounting for 1,120 cases and 180 deaths.
 - o Meat Packing, 12 clusters (10 active) accounting for 3,228 cases and 17 deaths.
 - o Private Business, 112 clusters (38 active), accounting for 904 cases and 6 deaths.
 - o Sports, 5 clusters (4 active), accounting for 49 cases.

| County | Case Count |
|-------------------|------------|
| Allen County | 10 |
| Anderson County | 23 |
| Atchison County | 48 |
| Barber County | 3 |
| Barton County | 72 |
| Bourbon County | 48 |
| Brown County | 25 |
| Butler County | 139 |
| Chase County | 6 |
| Chautauqua County | 5 |
| Cherokee County | 62 |
| Cheyenne County | 2 |
| Clark County | 38 |
| Clay County | 13 |
| Cloud County | 26 |



| Coffey County | 61 |
|--------------------|-------|
| Comanche County | 3 |
| Cowley County | 118 |
| Crawford County | 351 |
| Decatur County | 4 |
| Dickinson County | 32 |
| Doniphan County | 32 |
| Douglas County | 537 |
| Edwards County | 9 |
| Elk County | 1 |
| Ellis County | 90 |
| Ellsworth County | 14 |
| Finney County | 1,591 |
| Ford County | 2,061 |
| Franklin County | 118 |
| Geary County | 145 |
| Gove County | 2 |
| Graham County | 9 |
| Grant County | 69 |
| Gray County | 42 |
| Greeley County | 2 |
| Greenwood County | 11 |
| Hamilton County | 38 |
| Harper County | 6 |
| Harvey County | 119 |
| Haskell County | 35 |
| Hodgeman County | 10 |
| Jackson County | 130 |
| Jefferson County | 43 |
| Jewell County | 5 |
| Johnson County | 3,933 |
| Kearny County | 52 |
| Kingman County | 5 |
| Kiowa County | 5 |
| Labette County | 92 |
| Lane County | 5 |
| Leavenworth County | 1,306 |
| Lincoln County | 5 |
| Linn County | 23 |
| Logan County | 2 |
| Lyon County | 552 |



| Marion County | 34 |
|---------------------|-------|
| Marshall County | 7 |
| McPherson County | 108 |
| Meade County | 36 |
| Miami County | 84 |
| Mitchell County | 21 |
| Montgomery County | 102 |
| Morris County | 6 |
| Morton County | 7 |
| Nemaha County | 38 |
| Neosho County | 51 |
| Ness County | 5 |
| Norton County | 21 |
| Osage County | 34 |
| Osborne County | 3 |
| Ottawa County | 26 |
| Pawnee County | 7 |
| Phillips County | 36 |
| Pottawatomie County | 102 |
| Pratt County | 29 |
| Reno County | 175 |
| Republic County | 21 |
| Rice County | 16 |
| Riley County | 371 |
| Rooks County | 11 |
| Rush County | 4 |
| Russell County | 5 |
| Saline County | 281 |
| Scott County | 20 |
| Sedgwick County | 3,162 |
| Seward County | 1,059 |
| Shawnee County | 1,205 |
| Sheridan County | 7 |
| Sherman County | 9 |
| Smith County | 3 |
| Stafford County | 2 |
| Stanton County | 16 |
| Stevens County | 39 |
| Sumner County | 72 |
| Thomas County | 24 |
| Trego County | 3 |



| Wabaunsee County | 40 |
|-------------------|--------|
| Washington County | 2 |
| Wilson County | 7 |
| Woodson County | 10 |
| Wyandotte County | 3,825 |
| | 23,334 |



- There were 21,965 cases from 102 counties with 299 deaths reported as of 9 a.m.
- There have been 1,453 of 13,954 cases that have been hospitalized.
- There have been 227,388 negative tests conducted at KDHE and private labs.
- Age range is 0 years to 103 years (median 37 years)
- There have been 6,689 positive tests at KHEL and 14,807 at private labs.
- 10,602 cases are female and 11,003 are male and 360 unknown.
- The state has 284 clusters, 129 which are active, accounting for a total of 7,059 cases and 226 deaths.
 - o Corrections, 5 clusters (1 active) accounting for 1029 cases and 7 deaths.
 - o Daycare or Schools, 10 clusters (8 active) accounting for 39 cases.
 - o Gatherings, 49 clusters (30 active), accounting for 563 cases and 15 deaths.
 - o Group Homes, 10 clusters (4 active) accounting for 112 cases and 3 deaths.
 - o Healthcare Facilities, 13 clusters (5 active) accounting for 88 cases.
 - o Long-Term Care Facilities, 71 clusters (30 active) accounting for 1,080 cases and 178 deaths.
 - o Meat Packing, 12 clusters (9 active) accounting for 3,217 cases and 17 deaths.
 - o Private Business, 109 clusters (38 active), accounting for 889 cases and 6 deaths.
 - o Sports, 5 clusters (4 active), accounting for 42 cases.

| County | Case Count |
|-------------------|------------|
| Allen County | 9 |
| Anderson County | 22 |
| Atchison County | 46 |
| Barber County | 3 |
| Barton County | 67 |
| Bourbon County | 45 |
| Brown County | 24 |
| Butler County | 124 |
| Chase County | 6 |
| Chautauqua County | 5 |
| Cherokee County | 59 |
| Cheyenne County | 2 |
| Clark County | 36 |
| Clay County | 12 |
| Cloud County | 26 |
| Coffey County | 59 |



| Comanche County | 3 |
|--------------------|-------|
| Cowley County | 97 |
| Crawford County | 332 |
| Decatur County | 4 |
| Dickinson County | 24 |
| Doniphan County | 28 |
| Douglas County | 504 |
| Edwards County | 9 |
| Elk County | 1 |
| Ellis County | 80 |
| Ellsworth County | 14 |
| Finney County | 1,578 |
| Ford County | 2,053 |
| Franklin County | 102 |
| Geary County | 139 |
| Gove County | 2 |
| Graham County | 8 |
| Grant County | 66 |
| Gray County | 39 |
| Greeley County | 2 |
| Greenwood County | 11 |
| Hamilton County | 38 |
| Harper County | 4 |
| Harvey County | 108 |
| Haskell County | 35 |
| Hodgeman County | 10 |
| Jackson County | 125 |
| Jefferson County | 41 |
| Jewell County | 5 |
| Johnson County | 3,654 |
| Kearny County | 52 |
| Kingman County | 5 |
| Kiowa County | 5 |
| Labette County | 86 |
| Lane County | 5 |
| Leavenworth County | 1,274 |
| Lincoln County | 5 |
| Linn County | 21 |
| Logan County | 2 |
| Lyon County | 540 |
| Marion County | 27 |



| Marshall County | 7 |
|---------------------|-------|
| McPherson County | 101 |
| Meade County | 34 |
| Miami County | 74 |
| Mitchell County | 19 |
| Montgomery County | 74 |
| Morris County | 6 |
| Morton County | 7 |
| Nemaha County | 36 |
| Neosho County | 49 |
| Ness County | 5 |
| Norton County | 22 |
| Osage County | 33 |
| Osborne County | 3 |
| Ottawa County | 22 |
| Pawnee County | 8 |
| Phillips County | 35 |
| Pottawatomie County | 98 |
| Pratt County | 24 |
| Reno County | 155 |
| Republic County | 21 |
| Rice County | 12 |
| Riley County | 360 |
| Rooks County | 10 |
| Rush County | 4 |
| Russell County | 4 |
| Saline County | 247 |
| Scott County | 19 |
| Sedgwick County | 2,790 |
| Seward County | 1,047 |
| Shawnee County | 1,146 |
| Sheridan County | 7 |
| Sherman County | 9 |
| Smith County | 3 |
| Stafford County | 2 |
| Stanton County | 12 |
| Stevens County | 39 |
| Sumner County | 58 |
| Thomas County | 19 |
| Trego County | 3 |
| Wabaunsee County | 39 |



| Washington County | 2 |
|-------------------|--------|
| Wilson County | 5 |
| Woodson County | 9 |
| Wyandotte County | 3,603 |
| | 21,965 |



- There were 20,933 cases from 102 counties with 299 deaths reported as of 9 a.m.
- There have been 1,393 of 13,370 cases that have been hospitalized.
- There have been 218,441 negative tests conducted at KDHE and private labs.
- Age range is 0 years to 103 years (median 37 years)
- There have been 6,489 positive tests at KHEL and 13,390 at private labs.
- 10,052 cases are female and 10,549 are male and 332 unknown.
- The state has 273 clusters, 122 which are active, accounting for a total of 6,950 cases and 224 deaths.
 - o Corrections, 5 clusters (1 active) accounting for 1029 cases and 7 deaths.
 - o Daycare or Schools, 10 clusters (8 active) accounting for 39 cases.
 - o Gatherings, 44 clusters (24 active), accounting for 528 cases and 15 deaths.
 - o Group Homes, 12 clusters (6 active) accounting for 101 cases and 6 deaths.
 - o Healthcare Facilities, 12 clusters (5 active) accounting for 86 cases.
 - o Long-Term Care Facilities, 65 clusters (26 active) accounting for 1,043 cases and 173 deaths.
 - o Meat Packing, 12 clusters (10 active) accounting for 3,206 cases and 17 deaths.
 - o Private Business, 108 clusters (36 active), accounting for 880 cases and 6 deaths.
 - o Sports, 5 clusters (5 active), accounting for 38 cases.

| County | Case Count |
|-------------------|------------|
| Allen County | 8 |
| Anderson County | 18 |
| Atchison County | 45 |
| Barber County | 3 |
| Barton County | 64 |
| Bourbon County | 42 |
| Brown County | 23 |
| Butler County | 114 |
| Chase County | 6 |
| Chautauqua County | 5 |
| Cherokee County | 57 |
| Cheyenne County | 2 |
| Clark County | 34 |
| Clay County | 14 |
| Cloud County | 26 |
| Coffey County | 57 |



| Comanche County | 3 |
|--------------------|-------|
| Cowley County | 90 |
| Crawford County | 328 |
| Decatur County | 3 |
| Dickinson County | 22 |
| Doniphan County | 27 |
| Douglas County | 490 |
| Edwards County | 8 |
| Elk County | 1 |
| Ellis County | 67 |
| Ellsworth County | 14 |
| Finney County | 1,571 |
| Ford County | 2,046 |
| Franklin County | 99 |
| Geary County | 126 |
| Gove County | 2 |
| Graham County | 8 |
| Grant County | 59 |
| Gray County | 36 |
| Greeley County | 3 |
| Greenwood County | 11 |
| Hamilton County | 38 |
| Harper County | 2 |
| Harvey County | 99 |
| Haskell County | 35 |
| Hodgeman County | 10 |
| Jackson County | 124 |
| Jefferson County | 39 |
| Jewell County | 4 |
| Johnson County | 3,370 |
| Kearny County | 50 |
| Kingman County | 5 |
| Kiowa County | 3 |
| Labette County | 76 |
| Lane County | 5 |
| Leavenworth County | 1,264 |
| Lincoln County | 4 |
| Linn County | 19 |
| Logan County | 2 |
| Lyon County | 528 |
| Marion County | 26 |



| Marshall County | 7 |
|---------------------|-------|
| McPherson County | 98 |
| Meade County | 32 |
| Miami County | 67 |
| Mitchell County | 16 |
| Montgomery County | 69 |
| Morris County | 5 |
| Morton County | 7 |
| Nemaha County | 34 |
| Neosho County | 46 |
| Ness County | 5 |
| Norton County | 20 |
| Osage County | 30 |
| Osborne County | 3 |
| Ottawa County | 20 |
| Pawnee County | 8 |
| Phillips County | 34 |
| Pottawatomie County | 95 |
| Pratt County | 22 |
| Reno County | 141 |
| Republic County | 19 |
| Rice County | 10 |
| Riley County | 346 |
| Rooks County | 9 |
| Rush County | 4 |
| Russell County | 2 |
| Saline County | 222 |
| Scott County | 19 |
| Sedgwick County | 2,595 |
| Seward County | 1,038 |
| Shawnee County | 1,092 |
| Sheridan County | 7 |
| Sherman County | 9 |
| Smith County | 3 |
| Stafford County | 2 |
| Stanton County | 12 |
| Stevens County | 36 |
| Sumner County | 49 |
| Thomas County | 19 |
| Trego County | 3 |
| Wabaunsee County | 38 |



| Washington County | 1 |
|-------------------|--------|
| Wilson County | 4 |
| Woodson County | 9 |
| Wyandotte County | 3391 |
| | 20,933 |



- There were 20,058 cases from 101 counties with 288 deaths reported as of 9 a.m.
- There have been 1,343 of 13,167 cases that have been hospitalized.
- There have been 211,117 negative tests conducted at KDHE and private labs.
- Age range is 0 years to 103 years (median 37 years)
- There have been 6,461 positive tests at KHEL and 13,167 at private labs.
- 9,611 cases are female and 10,116 are male and 331 unknown.
- The state has 267 clusters, 118 which are active, accounting for a total of 6,873 cases and 216 deaths.
 - o Corrections, 5 clusters (1 active) accounting for 1029 cases and 7 deaths.
 - o Daycare or Schools, 9 clusters (7 active) accounting for 35 cases.
 - o Gatherings, 44 clusters (25 active), accounting for 506 cases and 15 deaths.
 - o Group Homes, 10 clusters (5 active) accounting for 92 cases and 3 deaths.
 - o Healthcare Facilities, 12 clusters (5 active) accounting for 86 cases.
 - o Long-Term Care Facilities, 65 clusters (27 active) accounting for 1,027 cases and 168 deaths.
 - o Meat Packing, 12 clusters (10 active) accounting for 3,205 cases and 17 deaths.
 - o Private Business, 105 clusters (33 active), accounting for 857 cases and 6 deaths.
 - o Sports, 5 clusters (5 active), accounting for 36 cases.

| County | Case Count |
|-------------------|------------|
| Allen County | 8 |
| Anderson County | 16 |
| Atchison County | 42 |
| Barber County | 3 |
| Barton County | 63 |
| Bourbon County | 43 |
| Brown County | 23 |
| Butler County | 105 |
| Chase County | 5 |
| Chautauqua County | 5 |
| Cherokee County | 54 |
| Cheyenne County | 2 |
| Clark County | 34 |
| Clay County | 13 |
| Cloud County | 26 |
| Coffey County | 55 |



| Comanche County | 3 |
|--------------------|-------|
| Cowley County | 87 |
| Crawford County | 316 |
| Decatur County | 2 |
| Dickinson County | 20 |
| Doniphan County | 27 |
| Douglas County | 456 |
| Edwards County | 8 |
| Elk County | 1 |
| Ellis County | 57 |
| Ellsworth County | 15 |
| Finney County | 1,571 |
| Ford County | 2,039 |
| Franklin County | 93 |
| Geary County | 119 |
| Gove County | 2 |
| Graham County | 7 |
| Grant County | 55 |
| Gray County | 34 |
| Greenwood County | 11 |
| Hamilton County | 36 |
| Harper County | 2 |
| Harvey County | 90 |
| Haskell County | 35 |
| Hodgeman County | 10 |
| Jackson County | 123 |
| Jefferson County | 37 |
| Jewell County | 4 |
| Johnson County | 3,160 |
| Kearny County | 48 |
| Kingman County | 4 |
| Kiowa County | 3 |
| Labette County | 75 |
| Lane County | 5 |
| Leavenworth County | 1,248 |
| Lincoln County | 2 |
| Linn County | 18 |
| Logan County | 1 |
| Lyon County | 523 |
| Marion County | 24 |
| Marshall County | 6 |



| McPherson County | 96 |
|---------------------|-------|
| Meade County | 32 |
| Miami County | 62 |
| Mitchell County | 13 |
| Montgomery County | 67 |
| Morris County | 5 |
| Morton County | 7 |
| Nemaha County | 31 |
| Neosho County | 43 |
| Ness County | 4 |
| Norton County | 21 |
| Osage County | 29 |
| Osborne County | 3 |
| Ottawa County | 20 |
| Pawnee County | 5 |
| Phillips County | 33 |
| Pottawatomie County | 93 |
| Pratt County | 16 |
| Reno County | 141 |
| Republic County | 15 |
| Rice County | 9 |
| Riley County | 331 |
| Rooks County | 9 |
| Rush County | 4 |
| Russell County | 2 |
| Saline County | 220 |
| Scott County | 18 |
| Sedgwick County | 2,422 |
| Seward County | 1,028 |
| Shawnee County | 1,048 |
| Sheridan County | 6 |
| Sherman County | 9 |
| Smith County | 3 |
| Stafford County | 2 |
| Stanton County | 12 |
| Stevens County | 36 |
| Sumner County | 48 |
| Thomas County | 18 |
| Trego County | 2 |
| Wabaunsee County | 38 |
| Washington County | 1 |



| Wilson County | 4 |
|------------------|--------|
| Woodson County | 9 |
| Wyandotte County | 3,169 |
| | 20,058 |



- There were 18,611 cases from 100 counties with 284 deaths reported as of 9 a.m.
- There have been 1,304 of 12,256 cases that have been hospitalized.
- There have been 199,168 negative tests conducted at KDHE and private labs.
- Age range is 0 years to 103 years (median 37 years)
- There have been 6,228 positive tests at KHEL and 11,951 at private labs.
- 8,851 cases are female and 9,452 are male and 308 unknown.
- The state has 257 clusters, 120 which are active, accounting for a total of 6,783 cases and 212 deaths.
 - o Corrections, 5 clusters (1 active) accounting for 1029 cases and 7 deaths.
 - o Daycare or Schools, 9 clusters (8 active) accounting for 32 cases.
 - o Gatherings, 41 clusters (23 active), accounting for 458 cases and 14 deaths.
 - o Group Homes, 10 clusters (5 active) accounting for 87 cases and 3 deaths.
 - o Healthcare Facilities, 12 clusters (6 active) accounting for 85 cases.
 - o Long-Term Care Facilities, 61 clusters (30 active) accounting for 1,013 cases and 165 deaths.
 - o Meat Packing, 12 clusters (11 active) accounting for 3,202 cases and 17 deaths.
 - o Private Business, 102 clusters (38 active), accounting for 842 cases and 6 deaths.
 - o Sports, 5 clusters (5 active), accounting for 35 cases.

| County | Case Count |
|-------------------|------------|
| Allen County | 6 |
| Anderson County | 8 |
| Atchison County | 42 |
| Barber County | 2 |
| Barton County | 61 |
| Bourbon County | 39 |
| Brown County | 19 |
| Butler County | 92 |
| Chase County | 5 |
| Chautauqua County | 5 |
| Cherokee County | 47 |
| Cheyenne County | 2 |
| Clark County | 34 |
| Clay County | 10 |
| Cloud County | 26 |
| Coffey County | 53 |



| Comanche County | 3 |
|--------------------|------|
| Cowley County | 79 |
| Crawford County | 301 |
| Dickinson County | 15 |
| Doniphan County | 27 |
| Douglas County | 415 |
| Edwards County | 8 |
| Elk County | 1 |
| Ellis County | 44 |
| Ellsworth County | 11 |
| Finney County | 1563 |
| Ford County | 2028 |
| Franklin County | 89 |
| Geary County | 115 |
| Gove County | 2 |
| Graham County | 6 |
| Grant County | 51 |
| Gray County | 30 |
| Greenwood County | 11 |
| Hamilton County | 35 |
| Harper County | 2 |
| Harvey County | 66 |
| Haskell County | 34 |
| Hodgeman County | 9 |
| Jackson County | 117 |
| Jefferson County | 37 |
| Jewell County | 4 |
| Johnson County | 2804 |
| Kearny County | 48 |
| Kingman County | 4 |
| Kiowa County | 3 |
| Labette County | 66 |
| Lane County | 5 |
| Leavenworth County | 1232 |
| Lincoln County | 1 |
| Linn County | 17 |
| Logan County | 1 |
| Lyon County | 508 |
| Marion County | 22 |
| Marshall County | 2 |
| McPherson County | 90 |



| Meade County | 32 |
|---------------------|------|
| Miami County | 57 |
| Mitchell County | 11 |
| Montgomery County | 58 |
| Morris County | 5 |
| Morton County | 7 |
| Nemaha County | 31 |
| Neosho County | 39 |
| Ness County | 4 |
| Norton County | 13 |
| Osage County | 28 |
| Osborne County | 3 |
| Ottawa County | 15 |
| Pawnee County | 5 |
| Phillips County | 28 |
| Pottawatomie County | 89 |
| Pratt County | 13 |
| Reno County | 121 |
| Republic County | 12 |
| Rice County | 7 |
| Riley County | 312 |
| Rooks County | 9 |
| Rush County | 3 |
| Russell County | 1 |
| Saline County | 192 |
| Scott County | 17 |
| Sedgwick County | 2074 |
| Seward County | 1016 |
| Shawnee County | 962 |
| Sheridan County | 6 |
| Sherman County | 7 |
| Smith County | 3 |
| Stafford County | 1 |
| Stanton County | 12 |
| Stevens County | 33 |
| Sumner County | 26 |
| Thomas County | 17 |
| Trego County | 2 |
| Wabaunsee County | 38 |
| Washington County | 1 |
| Wilson County | 4 |



| Woodson County | 10 |
|------------------|--------|
| Wyandotte County | 2930 |
| | 18,611 |

Kansas

Department of Health
and Environment

- There were 17,618 cases from 98 counties with 282 deaths reported as of 9 a.m.
- There have been 1,269 of 11,764 cases that have been hospitalized.
- There have been 190,864 negative tests conducted at KDHE and private labs.
- Age range is 0 years to 103 years (median 38 years)
- There have been 6,042 positive tests at KHEL and 11,179 at private labs.
- 8,312 cases are female and 9,007 are male and 299 unknown.
- The state has 250 clusters, 120 which are active, accounting for a total of 6,726 cases and 211 deaths.
 - o Corrections, 4 clusters (0 active) accounting for 1027 cases and 7 deaths.
 - o Daycare or Schools, 7 clusters (6 active) accounting for 26 cases.
 - o Gatherings, 41 clusters (23 active), accounting for 428 cases and 14 deaths.
 - o Group Homes, 11 clusters (5 active) accounting for 88 cases and 3 deaths.
 - o Healthcare Facilities, 12 clusters (6 active) accounting for 84 cases.
 - Long-Term Care Facilities, 59 clusters (28 active) accounting for 1,008 cases and 164 deaths.
 - Meat Packing, 12 clusters (11 active) accounting for 3,199 cases and 17 deaths.
 - o Private Business, 100 clusters (36 active), accounting for 831 cases and 6 deaths.
 - o Sports, 5 clusters (5 active), accounting for 35 cases.

| County | Case Count |
|-------------------|------------|
| Allen County | 5 |
| Anderson County | 6 |
| Atchison County | 42 |
| Barber County | 2 |
| Barton County | 57 |
| Bourbon County | 36 |
| Brown County | 12 |
| Butler County | 78 |
| Chase County | 5 |
| Chautauqua County | 5 |
| Cherokee County | 43 |
| Cheyenne County | 2 |
| Clark County | 34 |
| Clay County | 9 |
| Cloud County | 25 |
| Coffey County | 53 |



| Comanche County | 3 |
|--------------------|-------|
| Cowley County | 77 |
| Crawford County | 294 |
| Dickinson County | 12 |
| Doniphan County | 27 |
| Douglas County | 377 |
| Edwards County | 7 |
| Elk County | 1 |
| Ellis County | 35 |
| Ellsworth County | 11 |
| Finney County | 1,552 |
| Ford County | 2,021 |
| Franklin County | 80 |
| Geary County | 101 |
| Gove County | 2 |
| Graham County | 3 |
| Grant County | 51 |
| Gray County | 28 |
| Greenwood County | 11 |
| Hamilton County | 35 |
| Harper County | 2 |
| Harvey County | 55 |
| Haskell County | 30 |
| Hodgeman County | 9 |
| Jackson County | 117 |
| Jefferson County | 33 |
| Jewell County | 4 |
| Johnson County | 2,565 |
| Kearny County | 48 |
| Kingman County | 1 |
| Kiowa County | 3 |
| Labette County | 64 |
| Lane County | 5 |
| Leavenworth County | 1,200 |
| Linn County | 16 |
| Logan County | 1 |
| Lyon County | 501 |
| Marion County | 15 |
| Marshall County | 2 |
| McPherson County | 86 |
| Meade County | 30 |



| l Minusi Consum | 52 |
|---------------------|-------|
| Miami County | 52 |
| Mitchell County | 5 |
| Montgomery County | 53 |
| Morris County | 5 |
| Morton County | 7 |
| Nemaha County | 29 |
| Neosho County | 34 |
| Ness County | 4 |
| Norton County | 11 |
| Osage County | 22 |
| Osborne County | 3 |
| Ottawa County | 12 |
| Pawnee County | 4 |
| Phillips County | 27 |
| Pottawatomie County | 83 |
| Pratt County | 12 |
| Reno County | 101 |
| Republic County | 11 |
| Rice County | 4 |
| Riley County | 301 |
| Rooks County | 9 |
| Rush County | 2 |
| Saline County | 169 |
| Scott County | 16 |
| Sedgwick County | 1,922 |
| Seward County | 1,005 |
| Shawnee County | 878 |
| Sheridan County | 5 |
| Sherman County | 7 |
| Smith County | 3 |
| Stafford County | 1 |
| Stanton County | 12 |
| Stevens County | 32 |
| Sumner County | 17 |
| Thomas County | 17 |
| Trego County | 2 |
| Wabaunsee County | 38 |
| Washington County | 1 |
| Wilson County | 4 |
| Woodson County | 9 |
| Wyandotte County | 2,760 |
| 11 yandone County | 2,700 |



| | 17,618 |
|--|--------|
|--|--------|



- There were 16,901 cases from 98 counties with 280 deaths reported as of 9 a.m.
- There have been 1,235 of 11,328 cases that have been hospitalized.
- There have been 185,318 negative tests conducted at KDHE and private labs.
- Age range is 0 years to 103 years (median 38 years)
- There have been 5,984 positive tests at KHEL and 10,523 at private labs.
- 7,955 cases are female and 8,680 are male and 266 unknown.
- The state has 235 clusters, 118 which are active, accounting for a total of 6,610 cases and 210 deaths.
 - o Corrections, 4 clusters (3 closed) accounting for 1026 cases and 7 deaths.
 - o Daycare or Schools, 4 clusters (1 closed) accounting for 17 cases.
 - o Gatherings, 34 clusters (17 closed), accounting for 362 cases and 14 deaths.
 - o Group Homes, 10 clusters (5 closed) accounting for 87 cases and 3 deaths.
 - o Healthcare Facilities, 11 clusters (5 closed) accounting for 76 cases.
 - Long-Term Care Facilities, 57 clusters (28 closed) accounting for 986 cases and 164 deaths.
 - Meat Packing, 12 clusters (1 closed) accounting for 3,197 cases and 16 deaths.
 - o Private Business, 98 clusters (57 closed), accounting for 826 cases and 6 deaths.
 - o Sports, 5 clusters, accounting for 33 cases.

| County | Case Count |
|-------------------|------------|
| Allen County | 5 |
| Anderson County | 5 |
| Atchison County | 40 |
| Barber County | 2 |
| Barton County | 55 |
| Bourbon County | 35 |
| Brown County | 12 |
| Butler County | 71 |
| Chase County | 5 |
| Chautauqua County | 4 |
| Cherokee County | 40 |
| Cheyenne County | 2 |
| Clark County | 34 |
| Clay County | 9 |
| Cloud County | 24 |
| Coffey County | 53 |



| Comanche County | 3 |
|--------------------|------|
| Cowley County | 76 |
| Crawford County | 278 |
| Dickinson County | 10 |
| Doniphan County | 27 |
| Douglas County | 354 |
| Edwards County | 7 |
| Elk County | 1 |
| Ellis County | 30 |
| Ellsworth County | 10 |
| Finney County | 1549 |
| Ford County | 2016 |
| Franklin County | 77 |
| Geary County | 95 |
| Gove County | 2 |
| Graham County | 2 |
| Grant County | 51 |
| Gray County | 27 |
| Greenwood County | 11 |
| Hamilton County | 35 |
| Harper County | 2 |
| Harvey County | 52 |
| Haskell County | 30 |
| Hodgeman County | 9 |
| Jackson County | 116 |
| Jefferson County | 31 |
| Jewell County | 4 |
| Johnson County | 2349 |
| Kearny County | 48 |
| Kingman County | 1 |
| Kiowa County | 3 |
| Labette County | 66 |
| Lane County | 5 |
| Leavenworth County | 1194 |
| Linn County | 17 |
| Logan County | 1 |
| Lyon County | 501 |
| Marion County | 12 |
| Marshall County | 2 |
| McPherson County | 83 |
| Meade County | 30 |



| Miami County | 46 |
|---------------------|------|
| Mitchell County | 4 |
| Montgomery County | 49 |
| Morris County | 5 |
| Morton County | 7 |
| Nemaha County | 28 |
| Neosho County | 35 |
| Ness County | 4 |
| Norton County | 10 |
| Osage County | 18 |
| Osborne County | 3 |
| Ottawa County | 10 |
| Pawnee County | 3 |
| Phillips County | 27 |
| Pottawatomie County | 82 |
| Pratt County | 11 |
| Reno County | 96 |
| Republic County | 9 |
| Rice County | 4 |
| Riley County | 286 |
| Rooks County | 8 |
| Rush County | 1 |
| Saline County | 151 |
| Scott County | 16 |
| Sedgwick County | 1750 |
| Seward County | 1002 |
| Shawnee County | 825 |
| Sheridan County | 5 |
| Sherman County | 7 |
| Smith County | 3 |
| Stafford County | 1 |
| Stanton County | 12 |
| Stevens County | 32 |
| Sumner County | 16 |
| Thomas County | 16 |
| Trego County | 1 |
| Wabaunsee County | 36 |
| Washington County | 1 |
| Wilson County | 4 |
| Woodson County | 9 |
| Wyandotte County | 2655 |



16,901



- There were 15,919 cases from 96 counties with 277 deaths reported as of 9 a.m.
- There have been 1,219 of 10,971 cases that have been hospitalized.
- There have been 174,737 negative tests conducted at KDHE and private labs.
- Age range is 0 years to 103 years (median 38 years)
- 7,414 cases are female and 8,254 are male and 251 unknown.
- There are 5,869 confirmed cases at KHEL and 9,669 through private lab.
 - No cluster information available due to July 3 being a stateobserved holiday.

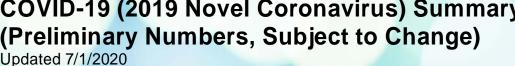
| <u> </u> | T |
|-------------------|------------|
| County | Case Count |
| Allen County | 4 |
| Anderson County | 4 |
| Atchison County | 38 |
| Barber County | 2 |
| Barton County | 55 |
| Bourbon County | 28 |
| Brown County | 12 |
| Butler County | 63 |
| Chase County | 5 |
| Chautauqua County | 4 |
| Cherokee County | 38 |
| Cheyenne County | 2 |
| Clark County | 34 |
| Clay County | 7 |
| Cloud County | 21 |
| Coffey County | 53 |
| Comanche County | 2 |
| Cowley County | 73 |
| Crawford County | 267 |
| Dickinson County | 8 |
| Doniphan County | 26 |
| Douglas County | 251 |
| Edwards County | 7 |
| Elk County | 1 |
| Ellis County | 27 |
| Ellsworth County | 4 |
| Finney County | 1546 |
| Ford County | 2015 |
| Franklin County | 76 |



| Geary County | 85 |
|---------------------|------|
| Gove County | 2 |
| Grant County | 49 |
| Gray County | 27 |
| Greenwood County | 11 |
| Hamilton County | 33 |
| Harper County | 2 |
| Harvey County | 45 |
| Haskell County | 28 |
| Hodgeman County | 9 |
| Jackson County | 115 |
| Jefferson County | 28 |
| Jewell County | 4 |
| Johnson County | 2066 |
| Kearny County | 48 |
| Kiowa County | 3 |
| Labette County | 65 |
| Lane County | 5 |
| Leavenworth County | 1183 |
| Linn County | 16 |
| Logan County | 1 |
| Lyon County | 498 |
| Marion County | 12 |
| Marshall County | 2 |
| McPherson County | 77 |
| Meade County | 30 |
| Miami County | 39 |
| Mitchell County | 4 |
| Montgomery County | 41 |
| Morris County | 5 |
| Morton County | 7 |
| Nemaha County | 27 |
| Neosho County | 33 |
| Ness County | 4 |
| Norton County | 6 |
| Osage County | 15 |
| Osborne County | 2 |
| Ottawa County | 8 |
| Pawnee County | 3 |
| Phillips County | 10 |
| Pottawatomie County | 79 |



| Pratt County | 11 |
|-------------------|--------|
| Reno County | 84 |
| Republic County | 9 |
| Rice County | 4 |
| Riley County | 249 |
| Rooks County | 8 |
| Rush County | 1 |
| Saline County | 130 |
| Scott County | 16 |
| Sedgwick County | 1564 |
| Seward County | 995 |
| Shawnee County | 759 |
| Sheridan County | 5 |
| Sherman County | 7 |
| Smith County | 3 |
| Stafford County | 1 |
| Stanton County | 11 |
| Stevens County | 31 |
| Sumner County | 13 |
| Thomas County | 15 |
| Trego County | 1 1 |
| | 36 |
| Washington County | 1 |
| Washington County | 3 |
| Wilson County | 9 |
| Wyondotto County | |
| Wyandotte County | 2553 |
| | 15,919 |





- There were 14,990 cases from 96 counties with 272 deaths reported as of 9 a.m.
- There have been 1,195 of 10,484 cases that have been hospitalized.
- There have been 168.183 negative tests conducted at KDHE and private labs.
- Age range is 0 years to 103 years (median 39 years)
- There have been 5,756 positive tests at KHEL and 8,858 at private labs.
- 6,905 cases are female and 7,838 are male and 247 unknown.

Cluster Information – 221 clusters (108 active) accounting for 6,484 cases and 205 deaths.

- Corrections: 4 clusters (3 closed), 1,026 cases, 7 deaths
- Daycare or School: 4 clusters (1 closed), 16 cases
- Gatherings: 29 clusters (15 closed), 312 cases, 14 deaths
- Group Living: 10 clusters (5 closed), 89 cases, 3 deaths
- Healthcare: 10 clusters (5 closed), 73 cases
- Long-term Care: 53 clusters (27 closed), 963 cases, 159 deaths
- Meatpacking: 12 clusters (3 closed), 3,182 cases, 16 deaths
- Private Industry: 95 clusters (54 closed), 794 cases, 6 deaths
- Sports: 4 clusters, 29 cases

| County | Case Count |
|-------------------|---------------|
| Allen County | 4 |
| Anderson County | 4 |
| Atchison County | 34 |
| Barber County | 1 |
| Barton County | 55 |
| Bourbon County | 27 |
| Brown County | 11 |
| Butler County | 59 |
| Chase County | 4 |
| Chautauqua County | 4 |
| Cherokee County | 31 |
| Cheyenne County | 2 |
| Clark County | 34 |
| Clay County | 7 |
| Cloud County | 18 |
| Coffey County | 53 |



| Comanche County | 2 |
|-----------------------|------|
| Cowley County | 71 |
| Crawford County | 263 |
| Dickinson County | 8 |
| Doniphan County | 26 |
| Douglas County | 188 |
| Edwards County | 7 |
| Elk County | 1 |
| Ellis County | 25 |
| Ellsworth County | 4 |
| Finney County | 1541 |
| Ford County | 2008 |
| Franklin County | 72 |
| Geary County | 70 |
| Gove County | 1 |
| Grant County | 46 |
| Gray County | 26 |
| Greenwood County | 11 |
| Hamilton County | 33 |
| Harper County | 4 |
| Harvey County | 39 |
| Haskell County | 24 |
| Hodgeman County | 9 |
| Jackson County | 112 |
| Jefferson County | 25 |
| Jewell County | 4 |
| Johnson County | 1870 |
| Kearny County | 48 |
| Kiowa County | 3 |
| Labette County | 61 |
| Lane County | 5 |
| Leavenworth County | 1173 |
| Linn County | 15 |
| Logan County | 1 |

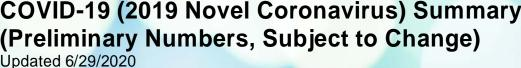


| Lyon County | 492 |
|------------------------|------|
| Marion County | 11 |
| Marshall County | 1 |
| McPherson County | 74 |
| Meade County | 30 |
| Miami County | 34 |
| Mitchell County | 4 |
| Montgomery County | 36 |
| Morris County | 5 |
| Morton County | 7 |
| Nemaha County | 28 |
| Neosho County | 30 |
| Ness County | 4 |
| Norton County | 4 |
| Osage County | 13 |
| Osborne County | 2 |
| Ottawa County | 6 |
| Pawnee County | 3 |
| Phillips County | 3 |
| Pottawatomie County | 74 |
| Pratt County | 12 |
| Reno County | 74 |
| Republic County | 9 |
| Rice County | 4 |
| Riley County | 219 |
| Rooks County | 8 |
| Rush County | 1 |
| Russell County | 0 |
| Saline County | 106 |
| Scott County | 16 |
| Sedgwick County | 1368 |
| Seward County | 973 |
| Shawnee County | 669 |



Updated 7/1/2020

| Sheridan County | 5 |
|-------------------|-------|
| Sherman County | 7 |
| Smith County | 3 |
| Stafford County | 1 |
| Stanton County | 10 |
| Stevens County | 31 |
| Sumner County | 13 |
| Thomas County | 15 |
| Trego County | 1 |
| Wabaunsee County | 35 |
| Washington County | 1 |
| Wilson County | 2 |
| Woodson County | 8 |
| Wyandotte County | 2394 |
| | 14990 |





- There were 14,443 cases from 97 counties with 270 deaths reported as of 9 a.m.
- There have been 1,152 of 10,137 cases that have been hospitalized.
- There have been 162,282 negative tests conducted at KDHE and private labs.
- Age range is 0 years to 103 years (median 39 years)
- There have been 5,676 positive tests at KHEL and 8,390 at private labs.
- 6,616 cases are female and 7,606 are male and 221 unknown.

Cluster Information – 210 clusters (101 active) accounting for 6,406 cases and 201 deaths.

- Corrections: 4 clusters (2 closed), 1,027 cases, 7 deaths
- Daycare or School: 4 clusters (1 closed), 16 cases
- Gatherings: 30 clusters (15 closed), 311 cases, 14 deaths
- Group Living: 9 clusters (5 closed), 85 cases, 3 deaths
- Healthcare: 10 clusters (5 closed), 74 cases
- Long-term Care: 48 clusters (25 closed), 947 cases, 155 deaths
- Meatpacking: 12 clusters (3 closed), 3,160 cases, 16 deaths
- Private Industry: 90 clusters (53 closed), 764 cases, 6 deaths
- Sports: 3 clusters, 22 cases

| County | Case Count |
|-------------------|---------------|
| Allen County | 4 |
| Anderson County | 4 |
| Atchison County | 32 |
| Barber County | 1 |
| Barton County | 55 |
| Bourbon County | 19 |
| Brown County | 11 |
| Butler County | 58 |
| Chase County | 4 |
| Chautauqua County | 4 |
| Cherokee County | 28 |
| Cheyenne County | 2 |
| Clark County | 34 |
| Clay County | 6 |
| Cloud County | 18 |
| Coffey County | 53 |



| Comanche County | 2 |
|------------------|------|
| Cowley County | 70 |
| Crawford County | 256 |
| Dickinson County | 8 |
| Doniphan County | 26 |
| Douglas County | 156 |
| Edwards County | 6 |
| Elk County | 1 |
| Ellis County | 21 |
| Ellsworth County | 3 |
| Finney County | 1540 |
| Ford County | 2006 |
| Franklin County | 69 |
| Geary County | 57 |
| Gove County | 1 |
| Grant County | 46 |
| Gray County | 26 |
| Greenwood County | 11 |
| Hamilton County | 32 |
| Harper County | 2 |
| Harvey County | 39 |
| Haskell County | 23 |
| Hodgeman County | 9 |
| Jackson County | 109 |
| Jefferson County | 25 |
| Jewell County | 4 |
| Johnson County | 1722 |
| Kearny County | 48 |
| Kiowa County | 4 |
| Labette County | 57 |
| Lane County | 5 |
| Leavenworth | 1162 |
| County | 1102 |
| Lincoln County | 1 |
| Linn County | 15 |



Updated 6/29/2020

| Logan County | 1 |
|------------------------|------|
| Lyon County | 489 |
| Marion County | 11 |
| Marshall County | 1 |
| McPherson County | 72 |
| Meade County | 30 |
| Miami County | 31 |
| Mitchell County | 4 |
| Montgomery County | 36 |
| Morris County | 5 |
| Morton County | 7 |
| Nemaha County | 24 |
| Neosho County | 29 |
| Ness County | 4 |
| Norton County | 4 |
| Osage County | 13 |
| Osborne County | 2 |
| Ottawa County | 6 |
| Pawnee County | 3 |
| Phillips County | 3 |
| Pottawatomie County | 68 |
| Pratt County | 11 |
| Reno County | 74 |
| Republic County | 9 |
| Rice County | 4 |
| Riley County | 205 |
| Rooks County | 8 |
| Rush County | 1 |
| Saline County | 94 |
| Scott County | 17 |
| Sedgwick County | 1260 |
| Seward County | 971 |
| Shawnee County | 630 |



| Sheridan County | 4 |
|-------------------|--------|
| Sherman County | 7 |
| Smith County | 3 |
| Stafford County | 1 |
| Stanton County | 10 |
| Stevens County | 31 |
| Sumner County | 11 |
| Thomas County | 15 |
| Trego County | 1 |
| Wabaunsee County | 35 |
| Washington County | 1 |
| Wilson County | 1 |
| Woodson County | 8 |
| Wyandotte County | 2293 |
| | 14,443 |



Updated 6/26/2020

- There were 13,538 cases from 95 counties with 264 deaths reported as of 9 a.m.
- There have been 1,128 of 9,707 cases that have been hospitalized.
- There have been 154,321 negative tests conducted at KDHE and private labs.
- Age range is 0 years to 103 years (median 39 years)
- There have been 5,529 positive tests at KHEL and 7,698 at private labs.
- 6,148 cases are female and 7,203 are male and 187 unknown.

Cluster Information – 206 clusters (109 active) accounting for 6,285 cases and 199 deaths.

- Corrections: 4 clusters (2 closed), 1,027 cases, 7 deaths
- Daycare or School: 4 clusters (1 closed), 15 cases
- Gatherings: 22 clusters (12 closed), 252 cases, 14 deaths
- Group Living: 8 clusters (5 closed), 72 cases, 3 deaths
- Healthcare: 10 clusters (5 closed), 73 cases
- Long-term Care: 51 clusters (23 closed), 924 cases, 153 deaths
- Meatpacking: 12 clusters (1 closed), 3,144 cases, 16 deaths
- Private Industry: 93 clusters (48 closed), 760 cases, 6 deaths
- Sports: 2 clusters, 18 cases

| County | Case Count |
|-------------------|------------|
| Allen County | 4 |
| Anderson County | 3 |
| Atchison County | 27 |
| Barber County | 1 |
| Barton County | 54 |
| Bourbon County | 16 |
| Brown County | 11 |
| Butler County | 54 |
| Chase County | 4 |
| Chautauqua County | 4 |
| Cherokee County | 24 |
| Cheyenne County | 2 |
| Clark County | 34 |
| Clay County | 6 |
| Cloud County | 10 |
| Coffey County | 53 |



Updated 6/26/2020

| Comanche County | 2 |
|------------------|------|
| Cowley County | 66 |
| Crawford County | 246 |
| Dickinson County | 8 |
| Doniphan County | 26 |
| Douglas County | 121 |
| Edwards County | 6 |
| Elk County | 1 |
| Ellis County | 19 |
| Ellsworth County | 3 |
| Finney County | 1536 |
| Ford County | 1983 |
| Franklin County | 65 |
| Geary County | 37 |
| Gove County | 1 |
| Grant County | 39 |
| Gray County | 26 |
| Greenwood County | 11 |
| Hamilton County | 32 |
| Harper County | 2 |
| Harvey County | 31 |
| Haskell County | 23 |
| Hodgeman County | 9 |
| Jackson County | 107 |
| Jefferson County | 26 |
| Jewell County | 4 |
| Johnson County | 1545 |
| Kearny County | 48 |
| Kiowa County | 4 |
| Labette County | 55 |
| Lane County | 5 |
| Leavenworth | 1146 |
| County | |
| Linn County | 14 |
| Logan County | 1 |



Updated 6/26/2020

| Lyon County | 484 |
|------------------------|------|
| Marion County | 10 |
| Marshall County | 1 |
| McPherson County | 58 |
| Meade County | 30 |
| Miami County | 24 |
| Mitchell County | 4 |
| Montgomery County | 29 |
| Morris County | 5 |
| Morton County | 7 |
| Nemaha County | 24 |
| Neosho County | 23 |
| Ness County | 4 |
| Norton County | 3 |
| Osage County | 11 |
| Osborne County | 2 |
| Ottawa County | 5 |
| Pawnee County | 3 |
| Phillips County | 3 |
| Pottawatomie County | 59 |
| Pratt County | 6 |
| Reno County | 69 |
| Republic County | 7 |
| Rice County | 4 |
| Riley County | 178 |
| Rooks County | 7 |
| Saline County | 81 |
| Scott County | 16 |
| Sedgwick County | 1072 |
| Seward County | 956 |
| Shawnee County | 567 |
| Sheridan County | 3 |
| Sherman County | 7 |
| Smith County | 3 |



| Stafford County | 1 |
|-------------------|--------|
| Stanton County | 10 |
| Stevens County | 30 |
| Sumner County | 11 |
| Thomas County | 15 |
| Trego County | 1 |
| Wabaunsee County | 34 |
| Washington County | 1 |
| Wilson County | 1 |
| Woodson County | 6 |
| Wyandotte County | 2108 |
| | 13,538 |



Updated 6/24/2020

- There were 12,970 cases from 94 counties with 261 deaths reported as of 9 a.m.
- There have been 1,082 of 9,279 cases that have been hospitalized.
- There have been 148,735 negative tests conducted at KDHE and private labs.
- Age range is 0 years to 103 years (median 40 years)
- There have been 5,403 positive tests at KHEL and 7,300 at private labs.
- 5,842 cases are female and 6,950 are male and 178 unknown.

Cluster Information – 194 clusters (102 active) accounting for 6,122 cases and 195 deaths.

- Corrections: 4 clusters (2 closed), 1,027 cases, 7 deaths
- Gatherings: 20 clusters (11 closed) 224 cases, 14 deaths
- Group Living: 7 clusters (5 closed) 67 cases, 3 deaths
- Healthcare: 8 clusters (4 closed) 66 cases
- Long-term Care: 48 clusters (23 closed) 900 cases, 149 deaths
- Meatpacking: 12 clusters (1 closed), 3,108cases and 16 deaths
- Private Industry: 95 clusters (46 closed) 730 cases, 6 deaths

| County | Case Count |
|-------------------|------------|
| Allen County | 1 |
| Anderson County | 3 |
| Atchison County | 27 |
| Barber County | 1 |
| Barton County | 53 |
| Bourbon County | 12 |
| Brown County | 11 |
| Butler County | 52 |
| Chase County | 4 |
| Chautauqua County | 4 |
| Cherokee County | 20 |
| Cheyenne County | 2 |
| Clark County | 34 |
| Clay County | 6 |
| Cloud County | 8 |
| Coffey County | 53 |
| Comanche County | 2 |
| Cowley County | 61 |
| Crawford County | 220 |
| Dickinson County | 8 |
| Doniphan County | 25 |
| Douglas County | 106 |



Updated 6/24/2020

| Edwards County | 6 |
|--------------------|------|
| Ellis County | 17 |
| Ellsworth County | 3 |
| Finney County | 1528 |
| Ford County | 1963 |
| Franklin County | 65 |
| Geary County | 34 |
| Gove County | 1 |
| Grant County | 34 |
| Gray County | 24 |
| Greenwood County | 11 |
| Hamilton County | 32 |
| Harper County | 2 |
| Harvey County | 26 |
| Haskell County | 23 |
| Hodgeman County | 9 |
| Jackson County | 105 |
| Jefferson County | 25 |
| Jewell County | 4 |
| Johnson County | 1409 |
| Kearny County | 47 |
| Kiowa County | 3 |
| Labette County | 50 |
| Lane County | 5 |
| Leavenworth County | 1137 |
| Linn County | 13 |
| Logan County | 1 |
| Lyon County | 481 |
| Marion County | 9 |
| Marshall County | 1 |
| McPherson County | 50 |
| Meade County | 30 |
| Miami County | 18 |
| Mitchell County | 4 |
| Montgomery County | 25 |
| Morris County | 5 |
| Morton County | 6 |
| Nemaha County | 23 |
| Neosho County | 17 |
| Ness County | 4 |
| Norton County | 3 |



Updated 6/24/2020

| Osage County | 10 |
|---------------------|--------|
| Osborne County | 2 |
| Ottawa County | 4 |
| Pawnee County | 3 |
| Phillips County | 3 |
| Pottawatomie County | 54 |
| Pratt County | 6 |
| Reno County | 67 |
| Republic County | 4 |
| Rice County | 4 |
| Riley County | 152 |
| Rooks County | 7 |
| Saline County | 66 |
| Scott County | 16 |
| Sedgwick County | 974 |
| Seward County | 939 |
| Shawnee County | 543 |
| Sheridan County | 3 |
| Sherman County | 7 |
| Smith County | 3 |
| Stafford County | 1 |
| Stanton County | 10 |
| Stevens County | 30 |
| Sumner County | 10 |
| Thomas County | 14 |
| Trego County | 1 |
| Wabaunsee County | 33 |
| Washington County | 1 |
| Wilson County | 1 |
| Woodson County | 6 |
| Wyandotte County | 2030 |
| | 12,970 |



Updated 6/22/2020

- There were 12,465 cases from 92 counties with 259 deaths reported as of 9 a.m.
- There have been 1,056 of 8,952 cases that have been hospitalized.
- There have been 142,548 negative tests conducted at KDHE and private labs.
- Age range is 0 years to 103 years (median 40 years)
- There have been 5,325 positive tests at KHEL and 6,897 at private labs.
- 5,577 cases are female and 6,719 are male and 169 unknown.

Cluster Information – 187 clusters (91 closed and 96 active) accounting for 6,033 cases and 192 deaths.

- Corrections: 4 clusters (2 closed), 1,027 cases, 7 deaths
- School/Daycare: 3 clusters, 11 cases
- Gatherings: 20 clusters (11 closed) 210 cases, 14 deaths
- Group Living: 8 clusters (7 closed) 64 cases, 3 deaths
- Healthcare: 7 clusters (6 closed) 59 cases
- Long-term Care: 48 clusters (22 closed) 880 cases, 146 deaths
- Meatpacking: 12 clusters (1 closed), 3,088cases and 16 deaths
- Private Industry: 85 clusters (44 closed) 694 cases, 6 deaths

| County | Case Count |
|-------------------|------------|
| Allen County | 1 |
| Anderson County | 3 |
| Atchison County | 27 |
| Barber County | 1 |
| Barton County | 53 |
| Bourbon County | 10 |
| Brown County | 11 |
| Butler County | 51 |
| Chase County | 4 |
| Chautauqua County | 4 |
| Cherokee County | 18 |
| Cheyenne County | 2 |
| Clark County | 34 |
| Clay County | 7 |
| Cloud County | 7 |
| Coffey County | 53 |
| Comanche County | 2 |
| Cowley County | 59 |
| Crawford County | 192 |
| Dickinson County | 6 |
| Doniphan County | 25 |



Updated 6/22/2020

| Douglas County | 103 |
|--------------------|-------|
| Edwards County | 6 |
| Ellis County | 16 |
| Ellsworth County | 3 |
| Finney County | 1,523 |
| Ford County | 1,926 |
| Franklin County | 63 |
| Geary County | 32 |
| Gove County | 1 |
| Grant County | 24 |
| Gray County | 24 |
| Greenwood County | 11 |
| Hamilton County | 31 |
| Harper County | 2 |
| Harvey County | 19 |
| Haskell County | 23 |
| Hodgeman County | 9 |
| Jackson County | 104 |
| Jefferson County | 23 |
| Jewell County | 4 |
| Johnson County | 1,310 |
| Kearny County | 48 |
| Kiowa County | 3 |
| Labette County | 28 |
| Lane County | 5 |
| Leavenworth County | 1,130 |
| Linn County | 13 |
| Lyon County | 479 |
| Marion County | 9 |
| McPherson County | 50 |
| Meade County | 30 |
| Miami County | 18 |
| Mitchell County | 4 |
| Montgomery County | 25 |
| Morris County | 5 |
| Morton County | 6 |
| Nemaha County | 23 |
| Neosho County | 17 |
| Ness County | 4 |
| Norton County | 3 |
| Osage County | 10 |



Updated 6/22/2020

| Osborne County | 2 |
|---------------------|--------|
| Ottawa County | 4 |
| Pawnee County | 3 |
| Phillips County | 3 |
| Pottawatomie County | 51 |
| Pratt County | 6 |
| Reno County | 63 |
| Republic County | 4 |
| Rice County | 4 |
| Riley County | 124 |
| Rooks County | 7 |
| Saline County | 50 |
| Scott County | 16 |
| Sedgwick County | 892 |
| Seward County | 935 |
| Shawnee County | 515 |
| Sheridan County | 3 |
| Sherman County | 7 |
| Smith County | 3 |
| Stafford County | 1 |
| Stanton County | 10 |
| Stevens County | 30 |
| Sumner County | 10 |
| Thomas County | 10 |
| Trego County | 1 |
| Wabaunsee County | 32 |
| Washington County | 1 |
| Wilson County | 1 |
| Woodson County | 6 |
| Wyandotte County | 1,934 |
| | 12,465 |



Updated 6/19/2020

- There were 12,059 cases from 91 counties with 254 deaths reported as of 9 a.m.
- There have been 1,035 of 8,682 cases that have been hospitalized.
- There have been 135,590 negative tests conducted at KDHE and private labs.
- Age range is 0 years to 103 years (median 40 years)
- There have been 5,243 positive tests at KHEL and 6,580 at private labs.
- 5,376 cases are female and 6,510 are male and 173 unknown.

Cluster Information – 178 clusters (87 closed and 91 active) accounting for 5,964 cases and 191 deaths.

- Corrections: 4 clusters (2 closed), 1,025 cases, 7 deaths
- School/Daycare: 3 clusters, 11 cases
- Gatherings: 19 clusters (11 closed) 214 cases, 14 deaths
- Group Living: 6 clusters (4 closed) 55 cases, 3 deaths
- Healthcare: 7 clusters (5 closed) 59 cases
- Long-term Care: 43 clusters (22 closed) 873 cases, 146 deaths
- Meatpacking: 12 clusters (1 closed), 3,051cases and 15 deaths
- Private Industry: 84 clusters (41 closed) 674 cases, 6 deaths

| County | Case Count |
|-------------------|------------|
| Allen County | 1 |
| Anderson County | 3 |
| Atchison County | 26 |
| Barber County | 1 |
| Barton County | 51 |
| Bourbon County | 9 |
| Brown County | 11 |
| Butler County | 48 |
| Chase County | 4 |
| Chautauqua County | 4 |
| Cherokee County | 18 |
| Cheyenne County | 2 |
| Clark County | 34 |
| Clay County | 7 |
| Cloud County | 7 |
| Coffey County | 52 |
| Comanche County | 2 |
| Cowley County | 52 |
| Crawford County | 167 |
| Dickinson County | 8 |
| Doniphan County | 23 |



Updated 6/19/2020

| Douglas County | 90 |
|------------------------------|-------|
| Edwards County | 6 |
| Ellis County | 16 |
| Ellsworth County | 3 |
| Finney County | 1,515 |
| Ford County | 1,916 |
| Franklin County | 56 |
| Geary County | 31 |
| Gove County | 1 |
| Grant County | 21 |
| Gray County | 24 |
| Greenwood County | 11 |
| Hamilton County | 31 |
| Harper County | 2 |
| Harvey County | 15 |
| Haskell County | 23 |
| Hodgeman County | 8 |
| Jackson County | 104 |
| Jefferson County | 23 |
| | 4 |
| Jewell County Johnson County | 1,229 |
| Kearny County | 46 |
| Kiowa County | 3 |
| Labette County | 28 |
| Lane County | 5 |
| Leavenworth County | 1,122 |
| Linn County | 13 |
| Lyon County | 475 |
| Marion County | 7 |
| McPherson County | 41 |
| Meade County | 30 |
| Miami County | 16 |
| Mitchell County | 4 |
| Montgomery County | 24 |
| Morris County | 5 |
| Morton County | 6 |
| Nemaha County | 22 |
| Neosho County | 15 |
| Ness County | 4 |
| Norton County | 3 |
| Osage County | 10 |



Updated 6/19/2020

| Osborne County | 2 |
|---------------------|--------|
| Ottawa County | 4 |
| Pawnee County | 3 |
| Phillips County | 2 |
| Pottawatomie County | 47 |
| Pratt County | 6 |
| Reno County | 58 |
| Republic County | 4 |
| Rice County | 4 |
| Riley County | 99 |
| Rooks County | 7 |
| Saline County | 44 |
| Scott County | 16 |
| Sedgwick County | 830 |
| Seward County | 935 |
| Shawnee County | 485 |
| Sheridan County | 3 |
| Sherman County | 7 |
| Smith County | 3 |
| Stafford County | 1 |
| Stanton County | 9 |
| Stevens County | 30 |
| Sumner County | 9 |
| Trego County | 1 |
| Wabaunsee County | 32 |
| Washington County | 1 |
| Wilson County | 1 |
| Woodson County | 6 |
| Wyandotte County | 1,872 |
| | 12,059 |



Updated 6/17/2020

- There were 11,681 cases from 91 counties with 247 deaths reported as of 9 a.m.
- There have been 1,011 of 8,404 cases that have been hospitalized.
- There have been 130,443 negative tests conducted at KDHE and private labs.
- Age range is 0 years to 103 years (median 40 years)
- There have been 5,169 positive tests at KHEL and 6,344 at private labs.
- 5,169 cases are female and 6,344 are male and 168 unknown.

Cluster Information – 169 clusters (76 closed and 89 active) accounting for 5,822 cases and 178 deaths.

- Corrections: 4 clusters (2 closed), 1,025 cases, 7 deaths
- School/Daycare: 3 clusters (1 closed), 10 cases
- Gatherings: 19 clusters (11 closed) 214 cases, 14 deaths
- Group Living: 7 clusters (4 closed) 57 cases, 3 deaths
- Healthcare: 7 clusters (4 closed) 57 cases
- Long-term Care: 40 clusters (20 closed) 811 cases, 134 deaths
- Meatpacking: 12 clusters (1 closed), 2,999 cases and 14 deaths
- Private Industry: 77 clusters (36 closed) 649 cases, 6 deaths

| County | Case Count |
|-------------------|------------|
| Allen County | 1 |
| Anderson County | 3 |
| Atchison County | 26 |
| Barber County | 1 |
| Barton County | 50 |
| Bourbon County | 9 |
| Brown County | 10 |
| Butler County | 42 |
| Chase County | 3 |
| Chautauqua County | 4 |
| Cherokee County | 17 |
| Cheyenne County | 2 |
| Clark County | 34 |
| Clay County | 7 |
| Cloud County | 6 |
| Coffey County | 52 |
| Comanche County | 2 |
| Cowley County | 45 |
| Crawford County | 156 |
| Dickinson County | 6 |
| Doniphan County | 24 |



Updated 6/17/2020

| Douglas County | 85 |
|--------------------|-------|
| Edwards County | 5 |
| Ellis County | 15 |
| Ellsworth County | 3 |
| Finney County | 1,507 |
| Ford County | 1,897 |
| Franklin County | 53 |
| Geary County | 30 |
| Gove County | 1 |
| Grant County | 17 |
| Gray County | 23 |
| Greenwood County | 11 |
| Hamilton County | 31 |
| Harper County | 2 |
| Harvey County | 14 |
| Haskell County | 22 |
| Hodgeman County | 7 |
| Jackson County | 103 |
| Jefferson County | 23 |
| Jewell County | 4 |
| Johnson County | 1,139 |
| Kearny County | 46 |
| Kiowa County | 3 |
| Labette County | 27 |
| Lane County | 4 |
| Leavenworth County | 1,118 |
| Linn County | 13 |
| Lyon County | 469 |
| Marion County | 7 |
| McPherson County | 40 |
| Meade County | 30 |
| Miami County | 14 |
| Mitchell County | 4 |
| Montgomery County | 23 |
| Morris County | 5 |
| Morton County | 6 |
| Nemaha County | 21 |
| Neosho County | 10 |
| Ness County | 4 |
| Norton County | 3 |
| Osage County | 10 |



Updated 6/17/2020

| Osborne County | 2 |
|---------------------|--------|
| Ottawa County | 4 |
| Pawnee County | 3 2 |
| Phillips County | 2 |
| Pottawatomie County | 40 |
| Pratt County | 6 |
| Reno County | 58 |
| Republic County | 4 |
| Rice County | 4 |
| Riley County | 88 |
| Rooks County | 7 |
| Saline County | 37 |
| Scott County | 16 |
| Sedgwick County | 790 |
| Seward County | 920 |
| Shawnee County | 465 |
| Sheridan County | 3 |
| Sherman County | 7 |
| Smith County | 3 |
| Stafford County | 1 |
| Stanton County | 9 |
| Stevens County | 30 |
| Sumner County | 9 |
| Trego County | 1 |
| Wabaunsee County | 32 |
| Washington County | 1 |
| Wilson County | 1 |
| Woodson County | 6 |
| Wyandotte County | 1,783 |
| | 11,681 |



Updated 6/15/2020

- There were 11,419 cases from 91 counties with 245 deaths reported as of 9 a.m.
- There have been 988 of 8,171 cases that have been hospitalized.
- There have been 125,543 negative tests conducted at KDHE and private labs.
- Age range is 0 years to 103 years (median 40 years)
- There have been 5,070 positive tests at KHEL and 6,128 at private labs.
- 5,048 cases are female and 6,200 are male and 171 unknown.

Cluster Information – 165 clusters (76 closed and 89 active) accounting for 5,740 cases and 173 deaths.

- Corrections: 4 clusters (1 closed), 1,026 cases, 7 deaths
- School/Daycare: 3 clusters (1 closed), 10 cases
- Gatherings: 17 clusters (10 closed) 201 cases, 13 deaths
- Group Living: 6 clusters (4 closed) 55 cases, 3 deaths
- Healthcare: 7 clusters (4 closed) 57 cases
- Long-term Care: 39 clusters (19 closed) 803 cases, 131 deaths
- Meatpacking: 11 clusters (1 closed), 2,939 cases and 13 deaths
- Private Industry: 78 clusters (36 closed) 649 cases, 6 deaths

| County | Case Count |
|-------------------|------------|
| Allen County | 1 |
| Anderson County | 2 |
| Atchison County | 26 |
| Barber County | 1 |
| Barton County | 48 |
| Bourbon County | 8 |
| Brown County | 10 |
| Butler County | 41 |
| Chase County | 3 |
| Chautauqua County | 4 |
| Cherokee County | 15 |
| Cheyenne County | 2 |
| Clark County | 34 |
| Clay County | 7 |
| Cloud County | 5 |
| Coffey County | 52 |
| Comanche County | 2 |
| Cowley County | 41 |
| Crawford County | 96 |
| Dickinson County | 6 |
| Doniphan County | 20 |
| Douglas County | 85 |



Updated 6/15/2020

| Edwards County | 5 |
|--------------------|-------|
| Ellis County | 15 |
| Ellsworth County | 3 |
| Finney County | 1,508 |
| Ford County | 1,882 |
| Franklin County | 51 |
| Geary County | 24 |
| Gove County | 1 |
| Grant County | 17 |
| Gray County | 23 |
| Greenwood County | 11 |
| Hamilton County | 31 |
| Harper County | 2 |
| Harvey County | 14 |
| Haskell County | 22 |
| Hodgeman County | 6 |
| Jackson County | 103 |
| Jefferson County | 23 |
| Jewell County | 4 |
| Johnson County | 1,106 |
| Kearny County | 46 |
| Kiowa County | 3 |
| Labette County | 27 |
| Lane County | 4 |
| Leavenworth County | 1,109 |
| Linn County | 13 |
| Lyon County | 465 |
| Marion County | 7 |
| McPherson County | 39 |
| Meade County | 30 |
| Miami County | 14 |
| Mitchell County | 4 |
| Montgomery County | 22 |
| Morris County | 5 |
| Morton County | 6 |
| Nemaha County | 21 |
| Neosho County | 8 |
| Ness County | 4 |
| Norton County | 3 |
| Osage County | 10 |
| Osborne County | 2 |



Updated 6/15/2020

| Ottawa County | 4 |
|---------------------|--------|
| Pawnee County | 3 |
| Phillips County | 2 |
| Pottawatomie County | 38 |
| Pratt County | 2 |
| Reno County | 57 |
| Republic County | 4 |
| Rice County | 4 |
| Riley County | 78 |
| Rooks County | 7 |
| Saline County | 37 |
| Scott County | 16 |
| Sedgwick County | 760 |
| Seward County | 907 |
| Shawnee County | 461 |
| Sheridan County | 2 |
| Sherman County | 7 |
| Smith County | 3 |
| Stafford County | 1 |
| Stanton County | 9 |
| Stevens County | 30 |
| Sumner County | 9 |
| Trego County | 1 |
| Wabaunsee County | 31 |
| Washington County | 1 |
| Wilson County | 1 |
| Woodson County | 6 |
| Wyandotte County | 1736 |
| | 11,419 |



Updated 6/12/2020

- There were 11,047 cases from 90 counties with 243 deaths reported as of 9 a.m.
- There have been 973 of 7,996 cases that have been hospitalized.
- There have been 118,105 negative tests conducted at KDHE and private labs.
- Age range is 0 years to 103 years (median 41 years)
- There have been 4,938 positive tests at KHEL and 5,896 at private labs.
- 4,855 cases are female and 6,032 are male and 160 unknown.

Cluster Information – 159 clusters (67 closed and 92 active) accounting for 5,667 cases and 171 deaths.

- Corrections: 4 clusters, 1,023 cases, 7 deaths
- School/Daycare: 3 clusters, 8 cases
- Gatherings: 16 clusters (9 closed) 194 cases, 13 deaths
- Group Living: 7 clusters (5 closed) 57 cases, 3 deaths
- Healthcare: 7 clusters (4 closed) 56 cases
- Long-term Care: 37 clusters (16 closed) 778 cases, 129 deaths
- Meatpacking: 11 clusters, 2,924 cases and 13 deaths
- Private Industry: 74 clusters (33 closed) 621 cases, 6 deaths

| County | Case Count |
|-------------------|------------|
| Anderson County | 1 |
| Atchison County | 25 |
| Barber County | 1 |
| Barton County | 47 |
| Bourbon County | 8 |
| Brown County | 10 |
| Butler County | 41 |
| Chase County | 3 |
| Chautauqua County | 4 |
| Cherokee County | 12 |
| Cheyenne County | 2 |
| Clark County | 33 |
| Clay County | 7 |
| Cloud County | 5 |
| Coffey County | 52 |
| Comanche County | 2 |
| Cowley County | 39 |
| Crawford County | 18 |
| Dickinson County | 6 |
| Doniphan County | 20 |
| Douglas County | 82 |
| Edwards County | 5 |



Updated 6/12/2020

| Ellis County | 14 |
|--------------------|-------|
| Ellsworth County | 3 |
| Finney County | 1,503 |
| Ford County | 1,857 |
| Franklin County | 49 |
| Geary County | 24 |
| Gove County | 1 |
| Grant County | 17 |
| Gray County | 23 |
| Greenwood County | 10 |
| Hamilton County | 31 |
| Harper County | 2 |
| Harvey County | 14 |
| Haskell County | 22 |
| Hodgeman County | 5 |
| Jackson County | 103 |
| Jefferson County | 23 |
| Jewell County | 4 |
| Johnson County | 1045 |
| Kearny County | 46 |
| Kiowa County | 3 |
| Labette County | 27 |
| Lane County | 4 |
| Leavenworth County | 1,106 |
| Linn County | 11 |
| Lyon County | 457 |
| Marion County | 7 |
| McPherson County | 39 |
| Meade County | 30 |
| Miami County | 9 |
| Mitchell County | 4 |
| Montgomery County | 21 |
| Morris County | 5 |
| Morton County | 6 |
| Nemaha County | 20 |
| Neosho County | 6 |
| Ness County | 4 |
| Norton County | 3 |
| Osage County | 10 |
| Osborne County | 2 |
| Ottawa County | 4 |



Updated 6/12/2020

| Pawnee County | 3 |
|---------------------|--------|
| Phillips County | 2 |
| Pottawatomie County | 35 |
| Pratt County | 2 |
| Reno County | 56 |
| Republic County | 4 |
| Rice County | 4 |
| Riley County | 73 |
| Rooks County | 7 |
| Saline County | 32 |
| Scott County | 15 |
| Sedgwick County | 715 |
| Seward County | 899 |
| Shawnee County | 439 |
| Sheridan County | 2 |
| Sherman County | 7 |
| Smith County | 2 |
| Stafford County | 1 |
| Stanton County | 9 |
| Stevens County | 30 |
| Sumner County | 9 |
| Trego County | 1 |
| Wabaunsee County | 31 |
| Washington County | 1 |
| Wilson County | 1 |
| Woodson County | 6 |
| Wyandotte County | 1664 |
| | 11,047 |



Updated 6/10/2020

- There were 10,812 cases from 90 counties with 240 deaths reported as of 9 a.m.
- There have been 954 of 7,705 cases that have been hospitalized.
- There have been 112,930 negative tests conducted at KDHE and private labs.
- Age range is 0 years to 103 years (median 41 years)
- There have been 4,889 positive tests at KHEL and 5,709 at private labs.
- 4,721 cases are female and 5,925 are male and 166 unknown.

Cluster Information – 156 clusters (62 closed and 94 active) accounting for 5,599 cases and 169 deaths.

- Corrections: 4 clusters, 1,023 cases, 7 deaths
- School/Daycare: 2 clusters, 5 cases
- Gatherings: 14 clusters (8 closed) 183 cases, 13 deaths
- Group Living: 7 clusters (5 closed) 57 cases, 3 deaths
- Healthcare: 7 clusters (4 closed) 56 cases
- Long-term Care: 36 clusters (15 closed) 769 cases, 127 deaths
- Meatpacking: 11 clusters, 2,896 cases and 13 deaths
- Private Industry: 77 clusters (29 closed) 615 cases, 6 deaths

| County | Case Count |
|-------------------|------------|
| Anderson County | 1 |
| Atchison County | 24 |
| Barber County | 1 |
| Barton County | 47 |
| Bourbon County | 8 |
| Brown County | 9 |
| Butler County | 40 |
| Chase County | 3 |
| Chautauqua County | 4 |
| Cherokee County | 11 |
| Cheyenne County | 2 |
| Clark County | 33 |
| Clay County | 6 |
| Cloud County | 5 |
| Coffey County | 52 |
| Comanche County | 2 |
| Cowley County | 27 |
| Crawford County | 9 |
| Dickinson County | 6 |
| Doniphan County | 20 |
| Douglas County | 76 |
| Edwards County | 5 |



Updated 6/10/2020

| Ellis County | 14 |
|--------------------|-------|
| Ellsworth County | 3 |
| Finney County | 1,502 |
| Ford County | 1,852 |
| Franklin County | 46 |
| Geary County | 21 |
| Gove County | 1 |
| Grant County | 17 |
| Gray County | 23 |
| Greenwood County | 10 |
| Hamilton County | 27 |
| Harper County | 2 |
| Harvey County | 13 |
| Haskell County | 22 |
| Hodgeman County | 5 |
| Jackson County | 102 |
| Jefferson County | 23 |
| Jewell County | 4 |
| Johnson County | 1,003 |
| Kearny County | 46 |
| Kiowa County | 3 |
| Labette County | 26 |
| Lane County | 4 |
| Leavenworth County | 1,102 |
| Linn County | 11 |
| Lyon County | 452 |
| Marion County | 7 |
| McPherson County | 39 |
| Meade County | 30 |
| Miami County | 7 |
| Mitchell County | 4 |
| Montgomery County | 20 |
| Morris County | 5 |
| Morton County | 6 |
| Nemaha County | 19 |
| Neosho County | 4 |
| Ness County | 4 |
| Norton County | 3 |
| Osage County | 10 |
| Osborne County | 2 |
| Ottawa County | 4 |



Updated 6/10/2020

| Pawnee County | 3 |
|---------------------|------------|
| Phillips County | 2 |
| Pottawatomie County | 34 |
| Pratt County | 2 |
| Reno County | 55 |
| Republic County | 4 |
| Rice County | 4 |
| Riley County | 70 |
| Rooks County | 7 |
| Saline County | 32 |
| Scott County | 15 |
| Sedgwick County | 684 |
| Seward County | 897 |
| Shawnee County | 407 |
| Sheridan County | 2 |
| Sherman County | <u>2</u> 7 |
| Smith County | 2 |
| Stafford County | 1 |
| Stanton County | 9 |
| Stevens County | 29 |
| Sumner County | 10 |
| Trego County | 1 |
| Wabaunsee County | 31 |
| Washington County | 1 |
| Wilson County | 1 |
| Woodson County | 6 |
| Wyandotte County | 1,607 |
| | 10,812 |



Updated 6/8/2020

- There were 10,650 cases from 89 counties with 236 deaths reported as of 9 a.m.
- There have been 936 of 7,449 cases that have been hospitalized.
- There have been 108,859 negative tests conducted at KDHE and private labs.
- Age range is 0 years to 103 years (median 41 years)
- There have been 4,870 positive tests at KHEL and 5,579 at private labs.
- 4,637 cases are female and 5,837 are male and 176 unknown.

Cluster Information – 153 clusters (62 closed and 91 active) accounting for 5,533 cases and 167 deaths.

- Corrections: 3 clusters, 1,019 cases, 7 deaths
- School/Daycare: 2 clusters, 5 cases
- Gatherings: 14 clusters (8 closed) 183 cases, 13 deaths
- Group Living: 7 clusters (5 closed) 57 cases, 3 deaths
- Healthcare: 7 clusters (4 closed) 55 cases
- Long-term Care: 35 clusters (16 closed) 756 cases, 126 deaths
- Meatpacking: 11 clusters, 2,868 cases and 12 deaths
- Private Industry: 74 clusters (29 closed) 590 cases, 6 deaths

| County | Case Count |
|-------------------|------------|
| Anderson County | 1 |
| Atchison County | 23 |
| Barber County | 1 |
| Barton County | 46 |
| Bourbon County | 8 |
| Brown County | 9 |
| Butler County | 40 |
| Chase County | 3 |
| Chautauqua County | 4 |
| Cherokee County | 10 |
| Cheyenne County | 2 |
| Clark County | 33 |
| Clay County | 6 |
| Cloud County | 5 |
| Coffey County | 52 |
| Comanche County | 2 |
| Cowley County | 26 |
| Crawford County | 6 |
| Dickinson County | 5 |
| Doniphan County | 20 |
| Douglas County | 74 |
| Edwards County | 5 |



Updated 6/8/2020

| Ellis County | 12 |
|--------------------|-------|
| Ellsworth County | 2 |
| Finney County | 1,496 |
| Ford County | 1,856 |
| Franklin County | 38 |
| Geary County | 21 |
| Gove County | 1 |
| Grant County | 17 |
| Gray County | 22 |
| Greenwood County | 9 |
| Hamilton County | 25 |
| Harper County | 2 |
| Harvey County | 13 |
| Haskell County | 22 |
| Hodgeman County | 6 |
| Jackson County | 103 |
| Jefferson County | 23 |
| Jewell County | 4 |
| Johnson County | 977 |
| Kearny County | 46 |
| Kiowa County | 3 |
| Labette County | 23 |
| Lane County | 4 |
| Leavenworth County | 1,103 |
| Linn County | 11 |
| Lyon County | 451 |
| Marion County | 7 |
| McPherson County | 33 |
| Meade County | 30 |
| Miami County | 7 |
| Mitchell County | 4 |
| Montgomery County | 20 |
| Morris County | 5 |
| Morton County | 6 |
| Nemaha County | 19 |
| Neosho County | 3 |
| Ness County | 4 |
| Norton County | 2 |
| Osage County | 9 |
| Osborne County | 2 |
| Ottawa County | 4 |



Updated 6/8/2020

| Pawnee County | 4 |
|---------------------|--------|
| Phillips County | 2 |
| Pottawatomie County | 31 |
| Pratt County | 2 |
| Reno County | 54 |
| Republic County | 4 |
| Rice County | 4 |
| Riley County | 70 |
| Rooks County | 7 |
| Saline County | 31 |
| Scott County | 15 |
| Sedgwick County | 660 |
| Seward County | 899 |
| Shawnee County | 384 |
| Sheridan County | 2 |
| Sherman County | 7 |
| Smith County | 2 |
| Stafford County | 1 |
| Stanton County | 9 |
| Stevens County | 29 |
| Sumner County | 8 |
| Trego County | 1 |
| Wabaunsee County | 31 |
| Wilson County | 1 |
| Woodson County | 6 |
| Wyandotte County | 1,560 |
| | 10,650 |



Updated 6/5/2020

- There were 10,393 cases from 89 counties with 232 deaths reported as of 9 a.m.
- There have been 917 of 7,150 cases that have been hospitalized.
- There have been 103,260 negative tests conducted at KDHE and private labs.
- Age range is 0 years to 103 years (median 41 years)
- There have been 4,803 positive tests at KHEL and 5,402 at private labs.
- 4,503 cases are female and 5,714 are male and 176 unknown.

Cluster Information – 145 clusters (44 closed and 101 active) accounting for 5,391 cases and 163 deaths.

- Corrections: 3 clusters, 980 cases, 7 deaths
- School/Daycare: 2 clusters, 4 cases
- Gatherings: 15 clusters (8 closed) 178 cases, 13 deaths
- Group Living: 7 clusters (4 closed) 93 cases, 2 deaths
- Healthcare: 5 clusters (3 closed) 44 cases
- Long-term Care: 37 clusters (12 closed) 748 cases, 123 deaths
- Meatpacking: 10 clusters, 2,833 cases and 12 deaths
- Private Industry: 66 clusters (17 closed) 511 cases, 6 deaths

| County | Case Count |
|-------------------|------------|
| Anderson County | 1 |
| Atchison County | 23 |
| Barber County | 1 |
| Barton County | 44 |
| Bourbon County | 8 |
| Brown County | 7 |
| Butler County | 40 |
| Chase County | 3 |
| Chautauqua County | 4 |
| Cherokee County | 10 |
| Cheyenne County | 2 |
| Clark County | 32 |
| Clay County | 6 |
| Cloud County | 5 |
| Coffey County | 51 |
| Comanche County | 2 |
| Cowley County | 17 |
| Crawford County | 6 |
| Dickinson County | 5 |
| Doniphan County | 18 |
| Douglas County | 69 |
| Edwards County | 5 |



Updated 6/5/2020

| Ellis County | 12 |
|--------------------|-------|
| Ellsworth County | 2 |
| Finney County | 1,488 |
| Ford County | 1,823 |
| Franklin County | 35 |
| Geary County | 18 |
| Gove County | 1 |
| Grant County | 17 |
| Gray County | 22 |
| Greenwood County | 9 |
| Hamilton County | 22 |
| Harper County | 2 |
| Harvey County | 13 |
| Haskell County | 22 |
| Hodgeman County | 5 |
| Jackson County | 103 |
| Jefferson County | 22 |
| Jewell County | 4 |
| Johnson County | 939 |
| Kearny County | 45 |
| Kiowa County | 3 |
| Labette County | 22 |
| Lane County | 4 |
| Leavenworth County | 1,100 |
| Linn County | 10 |
| Lyon County | 438 |
| Marion County | 7 |
| McPherson County | 30 |
| Meade County | 30 |
| Miami County | 7 |
| Mitchell County | 4 |
| Montgomery County | 19 |
| Morris County | 5 |
| Morton County | 6 |
| Nemaha County | 19 |
| Neosho County | 2 |
| Ness County | 4 |
| Norton County | 2 |
| Osage County | 9 |
| Osborne County | 2 |
| Ottawa County | 4 |



Updated 6/5/2020

| Pawnee County | 2 |
|---------------------|--------|
| Phillips County | 2 |
| Pottawatomie County | 30 |
| Pratt County | 2 |
| Reno County | 53 |
| Republic County | 4 |
| Rice County | 4 |
| Riley County | 67 |
| Rooks County | 8 |
| Saline County | 30 |
| Scott County | 14 |
| Sedgwick County | 624 |
| Seward County | 889 |
| Shawnee County | 369 |
| Sheridan County | 2 |
| Sherman County | 7 |
| Smith County | 2 |
| Stafford County | 1 |
| Stanton County | 9 |
| Stevens County | 29 |
| Sumner County | 8 |
| Trego County | 1 |
| Wabaunsee County | 31 |
| Wilson County | 1 |
| Woodson County | 6 |
| Wyandotte County | 1,508 |
| | 10,393 |



Updated 6/3/2020

- There were 10,170 cases from 89 counties with 222 deaths reported as of 9 a.m.
- There have been 890 of 6,865 cases that have been hospitalized.
- There have been 97,883 negative tests conducted at KDHE and private labs.
- Age range is 0 years to 103 years (median 41 years)
- There have been 4,736 positive tests at KHEL and 5,251 at private labs.
- 4,386 cases are female and 5,593 are male and 191 unknown.

Cluster Information – 135 clusters (43 closed and 92 active) accounting for 5,244 cases and 152 deaths.

- Corrections: 3 clusters, 1,018 cases, 6 deaths
- School/Daycare: 1 cluster, 2 cases
- Gatherings: 14 clusters (8 closed) 168 cases, 12 deaths
- Group Living: 6 clusters (4 closed) 54 cases, 2 deaths
- Healthcare: 5 clusters (3 closed) 44 cases
- Long-term Care: 34 clusters (11 closed) 731 cases, 117 deaths
- Meatpacking: 10 clusters, 2,767 cases and 10 deaths
- Private Industry: 62 clusters (17 closed) 460 cases, 5 deaths

| County | Case Count |
|-------------------|------------|
| Anderson County | 1 |
| Atchison County | 22 |
| Barber County | 1 |
| Barton County | 44 |
| Bourbon County | 8 |
| Brown County | 6 |
| Butler County | 39 |
| Chase County | 3 |
| Chautauqua County | 4 |
| Cherokee County | 10 |
| Cheyenne County | 2 |
| Clark County | 32 |
| Clay County | 5 |
| Cloud County | 5 |
| Coffey County | 50 |
| Comanche County | 2 |
| Cowley County | 15 |
| Crawford County | 6 |
| Dickinson County | 5 |
| Doniphan County | 18 |
| Douglas County | 67 |
| Edwards County | 5 |



Updated 6/3/2020

| Ellis County | 11 |
|--------------------|------|
| Ellsworth County | 2 |
| Finney County | 1478 |
| Ford County | 1804 |
| Franklin County | 35 |
| Geary County | 18 |
| Gove County | 1 |
| Grant County | 17 |
| Gray County | 22 |
| Greenwood County | 9 |
| Hamilton County | 22 |
| Harper County | 2 |
| Harvey County | 13 |
| Haskell County | 22 |
| Hodgeman County | 5 |
| Jackson County | 101 |
| Jefferson County | 22 |
| Jewell County | 4 |
| Johnson County | 893 |
| Kearny County | 45 |
| Kiowa County | 3 |
| Labette County | 22 |
| Lane County | 4 |
| Leavenworth County | 1097 |
| Linn County | 10 |
| Lyon County | 425 |
| Marion County | 7 |
| McPherson County | 29 |
| Meade County | 31 |
| Miami County | 8 |
| Mitchell County | 4 |
| Montgomery County | 19 |
| Morris County | 5 |
| Morton County | 6 |
| Nemaha County | 19 |
| Neosho County | 2 |
| Ness County | 3 |
| Norton County | 2 |
| Osage County | 8 |
| Osborne County | 2 |
| Ottawa County | 4 |



Updated 6/3/2020

| Pawnee County | 2 |
|---------------------|-------|
| Phillips County | 2 |
| Pottawatomie County | 29 |
| Pratt County | 2 |
| Reno County | 51 |
| Republic County | 4 |
| Rice County | 4 |
| Riley County | 66 |
| Rooks County | 7 |
| Saline County | 30 |
| Scott County | 14 |
| Sedgwick County | 598 |
| Seward County | 885 |
| Shawnee County | 336 |
| Sheridan County | 2 |
| Sherman County | 7 |
| Smith County | 2 |
| Stafford County | 1 |
| Stanton County | 9 |
| Stevens County | 29 |
| Sumner County | 8 |
| Trego County | 1 |
| Wabaunsee County | 31 |
| Wilson County | 1 |
| Woodson County | 6 |
| Wyandotte County | 1457 |
| | 10170 |





- There were 10,011 cases from 88 counties with 217 deaths reported as of 9 a.m.
- There have been 862 of 6,635 cases that have been hospitalized.
- There have been 93,301 negative tests conducted at KDHE and private labs.
- Age range is 0 years to 103 years (median 41 years)
- There have been 4,702 positive tests at KHEL and 5,136 at private labs.
- 4,308 cases are female and 5,519 are male and 184 unknown.

Cluster Information – 128 clusters (43 closed and 85 active) accounting for 5,138 cases and 145 deaths.

- Corrections: 3 clusters, 999 cases, 6 deaths
- School/Daycare: 2 cases
- Gatherings: 11 clusters (7 closed) 148 cases, 12 deaths
- Group Living: 6 clusters (4 closed) 53 cases, 2 deaths
- Healthcare: 5 clusters (3 closed) 44 cases
- Long-term Care: 33 clusters (11 closed) 722 cases, 111 deaths
- Meatpacking: 10 clusters, 2,729 cases and 9 deaths
- Private Industry: 59 clusters (18 closed) 441 cases, 5 deaths

| County | Case Count |
|-------------------|------------|
| Anderson County | 1 |
| Atchison County | 22 |
| Barber County | 1 |
| Barton County | 44 |
| Bourbon County | 8 |
| Brown County | 6 |
| Butler County | 37 |
| Chase County | 4 |
| Chautauqua County | 4 |
| Cherokee County | 10 |
| Cheyenne County | 2 |
| Clark County | 33 |
| Clay County | 5 |
| Cloud County | 5 |
| Coffey County | 50 |
| Comanche County | 2 |
| Cowley County | 10 |
| Crawford County | 6 |
| Dickinson County | 4 |
| Doniphan County | 17 |
| Douglas County | 67 |



Updated 6/1/2020

| Edwards County | 5 |
|--------------------|------|
| Ellis County | 10 |
| Ellsworth County | 2 |
| Finney County | 1470 |
| Ford County | 1790 |
| Franklin County | 39 |
| Geary County | 18 |
| Gove County | 1 |
| Grant County | 17 |
| Gray County | 22 |
| Greenwood County | 8 |
| Hamilton County | 20 |
| Harper County | 2 |
| Harvey County | 13 |
| Haskell County | 21 |
| Hodgeman County | 5 |
| Jackson County | 98 |
| Jefferson County | 22 |
| Jewell County | 4 |
| Johnson County | 877 |
| Kearny County | 45 |
| Kiowa County | 2 |
| Labette County | 23 |
| Lane County | 3 |
| Leavenworth County | 1093 |
| Linn County | 10 |
| Lyon County | 419 |
| Marion County | 7 |
| McPherson County | 28 |
| Meade County | 31 |
| Miami County | 7 |
| Mitchell County | 4 |
| Montgomery County | 20 |
| Morris County | 5 |
| Morton County | 6 |
| Nemaha County | 16 |
| Neosho County | 2 |
| Ness County | 3 |
| Norton County | 2 |
| Osage County | 7 |
| Osborne County | 2 |



Updated 6/1/2020

| Ottawa County | 4 |
|---------------------|-------|
| Phillips County | 2 |
| Pottawatomie County | 27 |
| Pratt County | 2 |
| Reno County | 51 |
| Republic County | 4 |
| Rice County | 4 |
| Riley County | 64 |
| Rooks County | 7 |
| Saline County | 28 |
| Scott County | 14 |
| Sedgwick County | 582 |
| Seward County | 872 |
| Shawnee County | 328 |
| Sheridan County | 2 |
| Sherman County | 7 |
| Smith County | 2 |
| Stafford County | 1 |
| Stanton County | 10 |
| Stevens County | 29 |
| Sumner County | 8 |
| Trego County | 1 |
| Wabaunsee County | 31 |
| Wilson County | 1 |
| Woodson County | 6 |
| Wyandotte County | 1407 |
| | 10011 |



Updated 5/29/2020

- There were 9,719 cases from 88 counties with 208 deaths reported as of 9 a.m.
- There have been 842 of 6,471 cases that have been hospitalized.
- There have been 85,230 negative tests conducted at KDHE and private labs.
- Age range is 0 years to 103 years (median 41 years)
- There have been 4,623 positive tests at KHEL and 4,927 at private labs.
- 4,180 cases are female and 5,357 are male and 182 unknown.

Cluster Information – 122 clusters (47 closed and 75 active) accounting for 4,981 cases and 141 deaths.

- Corrections: 3 clusters, 991 cases, 6 deaths
- Gatherings: 12 clusters (7 closed) 143 cases, 11 deaths
- Group Living: 6 clusters (4 closed) 52 cases, 2 deaths
- Healthcare: 5 clusters (4 closed) 44 cases
- Long-term Care: 30 clusters (13 closed) 690 cases, 109 deaths
- Meatpacking: 10 clusters, 2,647 cases and 9 deaths
- Private Industry: 56 clusters (19 closed) 414 cases, 4 deaths

| County | Case Count |
|-------------------|------------|
| Anderson County | 1 |
| Atchison County | 20 |
| Barber County | 1 |
| Barton County | 42 |
| Bourbon County | 8 |
| Brown County | 6 |
| Butler County | 34 |
| Chase County | 4 |
| Chautauqua County | 4 |
| Cherokee County | 9 |
| Cheyenne County | 2 |
| Clark County | 33 |
| Clay County | 5 |
| Cloud County | 5 |
| Coffey County | 50 |
| Comanche County | 2 |
| Cowley County | 5 |
| Crawford County | 6 |
| Dickinson County | 3 |
| Doniphan County | 13 |
| Douglas County | 66 |
| Edwards County | 5 |



Updated 5/29/2020

| Ellis County | 10 |
|--------------------|-------|
| Ellsworth County | 2 |
| Finney County | 1,454 |
| Ford County | 1,738 |
| Franklin County | 34 |
| Geary County | 17 |
| Gove County | 1 |
| Grant County | 17 |
| Gray County | 22 |
| Greenwood County | 8 |
| Hamilton County | 18 |
| Harper County | 2 |
| Harvey County | 13 |
| Haskell County | 21 |
| Hodgeman County | 4 |
| Jackson County | 94 |
| Jefferson County | 22 |
| Jewell County | 4 |
| Johnson County | 829 |
| Kearny County | 45 |
| Kiowa County | 2 |
| Labette County | 22 |
| Lane County | 3 |
| Leavenworth County | 1,079 |
| Linn County | 10 |
| Lyon County | 403 |
| Marion County | 7 |
| McPherson County | 27 |
| Meade County | 29 |
| Miami County | 7 |
| Mitchell County | 4 |
| Montgomery County | 19 |
| Morris County | 5 |
| Morton County | 5 |
| Nemaha County | 15 |
| Neosho County | 2 |
| Ness County | 1 |
| Norton County | 2 |
| Osage County | 7 |
| Osborne County | 2 |
| Ottawa County | 4 |



Updated 5/29/2020

| Phillips County | 2 |
|---------------------|-------|
| Pottawatomie County | 27 |
| Pratt County | 2 |
| Reno County | 51 |
| Republic County | 4 |
| Rice County | 4 |
| Riley County | 63 |
| Rooks County | 7 |
| Saline County | 28 |
| Scott County | 13 |
| Sedgwick County | 556 |
| Seward County | 866 |
| Shawnee County | 291 |
| Sheridan County | 2 |
| Sherman County | 7 |
| Smith County | 2 |
| Stafford County | 1 |
| Stanton County | 9 |
| Stevens County | 29 |
| Sumner County | 8 |
| Trego County | 1 |
| Wabaunsee County | 31 |
| Wilson County | 1 |
| Woodson County | 6 |
| Wyandotte County | 1,374 |
| | 9,719 |



Updated 5/27/2020

- There were 9,337 cases from 88 counties with 205 deaths reported as of 9 a.m.
- There have been 822 of 6,222 cases that have been hospitalized.
- There have been 75,151 negative tests conducted at KDHE and private labs.
- Age range is 0 years to 103 years (median 41 years)
- There have been 4,511 positive tests at KHEL and 4,671 at private labs.
- 3,985 cases are female and 5,167 are male and 185 unknown.

Cluster Information – 113 clusters (46 closed and 67 active) accounting for 4,883 cases and 138 deaths.

- Corrections: 3 clusters, 986 cases, 6 deaths
- Gatherings: 13 clusters (8 closed) 145 cases, 11 deaths
- Group Living: 6 clusters (5 closed) 53 cases, 2 deaths
- Healthcare: 5 clusters (4 closed) 44 cases
- Long-term Care: 30 clusters (14 closed) 685 cases, 107 deaths
- Meatpacking: 10 clusters, 2,603 cases and 9 deaths
- Private Industry: 46 clusters (16 closed) 367 cases, 3 deaths

| County | Case Count |
|-------------------|------------|
| Anderson County | 1 |
| Atchison County | 20 |
| Barber County | 1 |
| Barton County | 37 |
| Bourbon County | 8 |
| Brown County | 6 |
| Butler County | 30 |
| Chase County | 4 |
| Chautauqua County | 4 |
| Cherokee County | 9 |
| Cheyenne County | 2 |
| Clark County | 31 |
| Clay County | 5 |
| Cloud County | 4 |
| Coffey County | 50 |
| Comanche County | 1 |
| Cowley County | 4 |
| Crawford County | 6 |
| Dickinson County | 3 |
| Doniphan County | 12 |
| Douglas County | 63 |
| Edwards County | 5 |
| Ellis County | 9 |



Updated 5/27/2020

| Ellsworth County | 2 |
|--------------------|------|
| Finney County | 1417 |
| Ford County | 1628 |
| Franklin County | 34 |
| Geary County | 16 |
| Gove County | 1 |
| Grant County | 17 |
| Gray County | 22 |
| Greenwood County | 3 |
| Hamilton County | 18 |
| Harper County | 2 |
| Harvey County | 13 |
| Haskell County | 18 |
| Hodgeman County | 1 |
| Jackson County | 91 |
| Jefferson County | 22 |
| Jewell County | 4 |
| Johnson County | 788 |
| Kearny County | 44 |
| Kiowa County | 2 |
| Labette County | 22 |
| Lane County | 3 |
| Leavenworth County | 1073 |
| Linn County | 8 |
| Lyon County | 386 |
| Marion County | 7 |
| McPherson County | 27 |
| Meade County | 26 |
| Miami County | 7 |
| Mitchell County | 3 |
| Montgomery County | 19 |
| Morris County | 5 |
| Morton County | 4 |
| Nemaha County | 14 |
| Neosho County | 2 |
| Ness County | 1 |
| Norton County | 2 |
| Osage County | 7 |
| Osborne County | 2 |
| Ottawa County | 4 |
| Phillips County | 2 |



Updated 5/27/2020

| Pottawatomie County | 25 |
|---------------------|------|
| Pratt County | 1 |
| Reno County | 51 |
| Republic County | 4 |
| Rice County | 4 |
| Riley County | 62 |
| Rooks County | 7 |
| Saline County | 28 |
| Scott County | 13 |
| Sedgwick County | 543 |
| Seward County | 838 |
| Shawnee County | 272 |
| Sheridan County | 2 |
| Sherman County | 6 |
| Smith County | 2 |
| Stafford County | 1 |
| Stanton County | 9 |
| Stevens County | 27 |
| Sumner County | 6 |
| Trego County | 1 |
| Wabaunsee County | 31 |
| Wilson County | 1 |
| Woodson County | 6 |
| Wyandotte County | 1315 |
| | 9337 |



Updated 5/25/2020

- There were 9,218 cases from 88 counties with 188 deaths reported as of 9 a.m.
- There have been 800 of 6,084 cases that have been hospitalized.
- There have been 72,181 negative tests conducted at KDHE and private labs.
- Age range is 0 years to 100 years (median 41 years)
- There have been 4,471 positive tests at KHEL and 4,593 at private labs.
- 3,931 cases are female and 5,100 are male and 187 unknown.

No cluster updates are available today.

| County | Case Count |
|-------------------|------------|
| Anderson County | 1 |
| Atchison County | 20 |
| Barber County | 1 |
| Barton County | 37 |
| Bourbon County | 7 |
| Brown County | 6 |
| Butler County | 29 |
| Chase County | 4 |
| Chautauqua County | 4 |
| Cherokee County | 9 |
| Cheyenne County | 2 |
| Clark County | 31 |
| Clay County | 5 |
| Cloud County | 4 |
| Coffey County | 50 |
| Comanche County | 1 |
| Cowley County | 4 |
| Crawford County | 6 |
| Dickinson County | 3 |
| Doniphan County | 12 |
| Douglas County | 63 |
| Edwards County | 5 |
| Ellis County | 9 |
| Ellsworth County | 2 |
| Finney County | 1413 |
| Ford County | 1607 |
| Franklin County | 33 |
| Geary County | 16 |
| Gove County | 1 |
| Grant County | 17 |



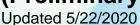
Updated 5/25/2020

| Gray County | 22 |
|---------------------|------|
| Greenwood County | 3 |
| Hamilton County | 12 |
| Harper County | 1 |
| Harvey County | 13 |
| Haskell County | 18 |
| Hodgeman County | 10 |
| Jackson County | 89 |
| Jefferson County | 22 |
| Jewell County | 4 |
| Johnson County | 765 |
| Kearny County | 40 |
| Kiowa County | 2 |
| Labette County | 22 |
| Lane County | 3 |
| Leavenworth County | 1065 |
| Linn County | 7 |
| Lyon County | 379 |
| Marion County | 7 |
| McPherson County | 27 |
| Meade County | 24 |
| Miami County | 7 |
| Mitchell County | 3 |
| Montgomery County | 19 |
| Morris County | 4 |
| Morton County | 4 |
| Nemaha County | 13 |
| Neosho County | 2 |
| Ness County | 1 |
| Norton County | 2 |
| Osage County | 7 |
| Osborne County | 2 |
| Ottawa County | 4 |
| Phillips County | 2 |
| Pottawatomie County | 25 |
| Pratt County | 1 |
| Reno County | 52 |
| Republic County | 4 |
| Rice County | 4 |
| Riley County | 62 |
| Rooks County | 7 |



Updated 5/25/2020

| Saline County | 28 |
|------------------|------|
| Scott County | 13 |
| Sedgwick County | 537 |
| Seward County | 822 |
| Shawnee County | 265 |
| Sheridan County | 2 |
| Sherman County | 6 |
| Smith County | 2 |
| Stafford County | 1 |
| Stanton County | 8 |
| Stevens County | 27 |
| Sumner County | 6 |
| Trego County | 1 |
| Wabaunsee County | 30 |
| Wilson County | 1 |
| Woodson County | 6 |
| Wyandotte County | 1310 |
| | 9218 |





- There were 8,958 cases from 88 counties with 185 deaths reported as of 9 a.m.
- There have been 787 of 5,894 cases that have been hospitalized.
- There have been 66,362 negative tests conducted at KDHE and private labs.
- Age range is 0 years to 100 years (median 41 years)
- There have been 4,355 positive tests at KHEL and 4,449 at private labs.
- 3,801 cases are female and 4,969 are male and 188 unknown.

Cluster Information – 99 clusters (48 closed and 51 active) accounting for 4,560 cases and 133 deaths.

- Corrections: 3 clusters, 971 cases, 6 deaths
- Gatherings: 10 clusters (8 closed) 126 cases, 11 deaths
- Group Living: 7 clusters (5 closed) 68 cases, 2 deaths
- Healthcare: 3 clusters (3 closed) 22 cases
- Long-term Care: 26 clusters (13 closed) 632 cases, 104 deaths
- Meatpacking: 10 clusters, 2,398 cases and 7 deaths
- Private Industry: 40 clusters (21 closed) 343 cases, 3 deaths

| County | Case Count |
|-------------------|------------|
| Anderson County | 1 |
| Atchison County | 17 |
| Barber County | 1 |
| Barton County | 36 |
| Bourbon County | 7 |
| Brown County | 5 |
| Butler County | 26 |
| Chase County | 3 |
| Chautauqua County | 4 |
| Cherokee County | 9 |
| Cheyenne County | 2 |
| Clark County | 31 |
| Clay County | 5 |
| Cloud County | 4 |
| Coffey County | 50 |
| Comanche County | 1 |
| Cowley County | 4 |
| Crawford County | 6 |
| Dickinson County | 4 |
| Doniphan County | 11 |
| Douglas County | 62 |
| Edwards County | 5 |
| Ellis County | 9 |



Updated 5/22/2020

| Ellsworth County | 1 2 |
|------------------------------|-------|
| Finney County | 1,367 |
| Ford County | 1,558 |
| Franklin County | 32 |
| Geary County | 16 |
| Gove County | 1 |
| Grant County | 17 |
| Gray County | 21 |
| Greenwood County | 3 |
| Hamilton County | 12 |
| Harper County | 1 |
| Harvey County | 13 |
| Haskell County | 17 |
| Hodgeman County | 1 |
| Jackson County | 82 |
| Jefferson County | 21 |
| Jewell County | 4 |
| Johnson County | 711 |
| | 39 |
| Kearny County Kiowa County | 2 |
| Labette County | 22 |
| Lane County | 1 |
| Leavenworth County | 1,069 |
| Linn County | 7 |
| Lyon County | 377 |
| Marion County | 7 |
| McPherson County | 27 |
| Meade County | 24 |
| Miami County | 6 |
| Mitchell County | 3 |
| Montgomery County | 19 |
| | |
| Morris County Morton County | 3 4 |
| Morton County | |
| Nemaha County | 3 |
| Neosho County | 1 |
| Ness County | |
| Norton County | 2 |
| Osage County | 7 |
| Osborne County | 2 |
| Ottawa County | 4 |
| Phillips County | 2 |



Updated 5/22/2020

| Pottawatomie County | 24 |
|---------------------|-------|
| Pratt County | 1 |
| Reno County | 51 |
| Republic County | 4 |
| Rice County | 4 |
| Riley County | 60 |
| Rooks County | 7 |
| Saline County | 28 |
| Scott County | 13 |
| Sedgwick County | 523 |
| Seward County | 815 |
| Shawnee County | 249 |
| Sheridan County | 2 |
| Sherman County | 6 |
| Smith County | 2 |
| Stafford County | 1 |
| Stanton County | 8 |
| Stevens County | 26 |
| Sumner County | 6 |
| Trego County | 1 |
| Wabaunsee County | 29 |
| Wilson County | 1 |
| Woodson County | 6 |
| Wyandotte County | 1,269 |
| Total | 8,958 |



Updated 5/20/2020

- There were 8,539 cases from 84 counties with 178 deaths reported as of 9 a.m.
- There have been 760 of 5,562 cases that have been hospitalized.
- There have been 62,664 negative tests conducted at KDHE and private labs.
- Age range is 0 years to 100 years (median 42 years)
- There have been 4,062 positive tests at KHEL and 4,322 at private labs.
- 3,597 cases are female and 4,748 are male and 194 unknown.

Cluster Information – 96 clusters (48 closed and 48 active) accounting for 4,315 cases and 136 deaths.

- Corrections: 3 clusters, 965 cases, 6 deaths
- Gatherings: 9 clusters (7 closed) 121 cases, 11 deaths
- Group Living: 6 clusters (5 closed) 59 cases, 2 deaths
- Healthcare: 3 clusters (3 closed) 22 cases
- Long-term Care: 25 clusters (12 closed) 611 cases, 102 deaths
- Meatpacking: 10 clusters, 2,196 cases and 7 deaths
- Private Industry: 40 clusters (21 closed) 341 cases, 8 deaths

| County | Case Count |
|-------------------|------------|
| Anderson County | 1 |
| Atchison County | 15 |
| Barber County | 1 |
| Barton County | 32 |
| Bourbon County | 6 |
| Brown County | 5 |
| Butler County | 23 |
| Chase County | 3 |
| Chautauqua County | 4 |
| Cherokee County | 8 |
| Cheyenne County | 2 |
| Clark County | 21 |
| Clay County | 5 |
| Cloud County | 4 |
| Coffey County | 50 |
| Cowley County | 4 |
| Crawford County | 7 |
| Dickinson County | 2 |
| Doniphan County | 9 |
| Douglas County | 62 |
| Edwards County | 5 |
| Ellis County | 9 |
| Ellsworth County | 2 |



Updated 5/20/2020

| Finney County | 1307 |
|---------------------|-------|
| Ford County | 1440 |
| Franklin County | 32 |
| Geary County | 16 |
| Gove County | 1 |
| Grant County | 16 |
| Gray County | 16 |
| Greenwood County | 3 |
| Hamilton County | 11 |
| Harper County | 1 |
| Harvey County | 13 |
| Haskell County | 16 |
| Jackson County | 31 |
| Jefferson County | 21 |
| Jewell County | 4 |
| Johnson County | 696 |
| Kearny County | 40 |
| Kiowa County | 2 |
| Labette County | 24 |
| Leavenworth County | 1,057 |
| Linn County | 7 |
| Lyon County | 366 |
| Marion County | 8 |
| McPherson County | 27 |
| Meade County | 22 |
| Miami County | 6 |
| Mitchell County | 3 |
| Montgomery County | 19 |
| Morris County | 3 |
| Morton County | 4 |
| Nemaha County | 5 |
| Neosho County | 2 |
| Ness County | 1 |
| Norton County | 2 |
| Osage County | 7 |
| Osborne County | 2 |
| Ottawa County | 4 |
| Phillips County | 2 |
| Pottawatomie County | 24 |
| Pratt County | 1 |
| Reno County | 51 |



Updated 5/20/2020

| Republic County | 4 |
|------------------|-------|
| Rice County | 4 |
| Riley County | 60 |
| Rooks County | 7 |
| Saline County | 28 |
| Scott County | 12 |
| Sedgwick County | 517 |
| Seward County | 799 |
| Shawnee County | 211 |
| Sheridan County | 2 |
| Sherman County | 6 |
| Smith County | 2 |
| Stafford County | 1 |
| Stanton County | 8 |
| Stevens County | 26 |
| Sumner County | 6 |
| Wabaunsee County | 29 |
| Wilson County | 1 |
| Woodson County | 6 |
| Wyandotte County | 1,217 |
| | 8,539 |

Kansas
Department of Health
and Environment

Updated 5/18/2020

- There were 8,340 cases from 84 counties with 173 deaths reported as of 9 a.m.
- There have been 740 of 5,251 cases that have been hospitalized.
- There have been 58,650 negative tests conducted at KDHE and private labs.
- Age range is 0 years to 100 years (median 42 years)
- There have been 4,003 positive tests at KHEL and 4,229 at private labs.
- 3,482 cases are female and 4,651 are male and 207 unknown.

| County | Case Count |
|-------------------|------------|
| Anderson County | 1 |
| Atchison County | 15 |
| Barber County | 1 |
| Barton County | 31 |
| Bourbon County | 6 |
| Brown County | 5 |
| Butler County | 23 |
| Chase County | 3 |
| Chautauqua County | 4 |
| Cherokee County | 8 |
| Cheyenne County | 2 |
| Clark County | 21 |
| Clay County | 5 |
| Cloud County | 4 |
| Coffey County | 50 |
| Cowley County | 4 |
| Crawford County | 6 |
| Dickinson County | 2 |
| Doniphan County | 9 |
| Douglas County | 61 |
| Edwards County | 5 |
| Ellis County | 9 |
| Ellsworth County | 2 |
| Finney County | 1,281 |
| Ford County | 1,403 |
| Franklin County | 32 |
| Geary County | 16 |
| Gove County | 1 |
| Grant County | 14 |
| Gray County | 14 |
| Greenwood County | 3 |
| Hamilton County | 11 |

Kansas
Department of Health
and Environment

Updated 5/18/2020

| Harner County | 1 |
|-----------------------------|-------|
| Harper County Harvey County | 14 |
| Haskell County | 16 |
| Jackson County | 28 |
| | 20 |
| Jefferson County | 4 |
| Jewell County | 666 |
| Johnson County | 38 |
| Kearny County | 2 |
| Kiowa County | |
| Labette County | 1 051 |
| Leavenworth County | 1,051 |
| Linn County | 7 |
| Lyon County | 359 |
| Marion County | 7 |
| McPherson County | 26 |
| Meade County | 22 |
| Miami County | 6 |
| Mitchell County | 3 |
| Montgomery County | 19 |
| Morris County | 3 |
| Morton County | 4 |
| Nemaha County | 3 |
| Neosho County | 2 |
| Ness County | 1 |
| Norton County | 2 |
| Osage County | 7 |
| Osborne County | 2 |
| Ottawa County | 4 |
| Phillips County | 2 |
| Pottawatomie County | 23 |
| Pratt County | 1 |
| Reno County | 51 |
| Republic County | 4 |
| Rice County | 4 |
| Riley County | 62 |
| Rooks County | 7 |
| Saline County | 28 |
| Scott County | 12 |
| Sedgwick County | 512 |
| Seward County | 780 |
| Shawnee County | 198 |



Updated 5/18/2020

| Sheridan County | 2 |
|------------------|-------|
| Sherman County | 6 |
| Smith County | 2 |
| Stafford County | 1 |
| Stanton County | 8 |
| Stevens County | 26 |
| Sumner County | 6 |
| Wabaunsee County | 28 |
| Wilson County | 1 |
| Woodson County | 6 |
| Wyandotte County | 1,178 |
| | 8,340 |

Updated 5/15/2020



- There were 7,886 cases from 84 counties with 172 deaths reported as of 9 a.m.
- There have been 724 of 5,041 cases that have been hospitalized.
- There have been 53,706 negative tests conducted at KDHE and private labs.
- Age range is 0 years to 100 years (median 42 years)
- There have been 3,705 positive tests at KHEL and 4,076 at private labs.
- 3,287 cases are female and 4,392 are male and 207 unknown.

Cluster Information – 94 clusters (39 closed and 55 active) accounting for 3,852 cases and 120 deaths.

- Corrections: 3 clusters, 917 cases, 5 deaths
- Gatherings: 9 clusters (8 closed) 117 cases, 11 deaths
- Group Living: 6 outbreaks (4 closed) 54 cases, 2 deaths
- Healthcare: 3 clusters (2 closed) 22 cases
- Long-term Care: 24 clusters (10 closed) 591 cases, 96 deaths
- Meatpacking: 9 clusters, 1,791 cases and 4 deaths
- Private Industry: 40 clusters (15 closed) 360 cases, 2 deaths

| County | Case Count |
|-------------------|------------|
| Anderson County | 1 |
| Atchison County | 15 |
| Barber County | 13 |
| Barton County | 28 |
| Bourbon County | 6 |
| | 3 |
| Brown County | |
| Butler County | 22 |
| Chase County | 3 |
| Chautauqua County | 4 |
| Cherokee County | 8 |
| Cheyenne County | 2 |
| Clark County | 20 |
| Clay County | 4 |
| Cloud County | 4 |
| Coffey County | 50 |
| Cowley County | 3 |
| Crawford County | 6 |
| Dickinson County | 2 |
| Doniphan County | 9 |
| Douglas County | 58 |
| Edwards County | 4 |
| Ellis County | 9 |
| Ellsworth County | 2 |

Kansas
Department of Health
and Environment

Updated 5/15/2020

| Finney County | 1170 |
|---------------------|------|
| Ford County | 1299 |
| Franklin County | 32 |
| Geary County | 16 |
| Gove County | 1 |
| Grant County | 12 |
| Gray County | 12 |
| Greenwood County | 3 |
| Hamilton County | 10 |
| Harper County | 1 |
| Harvey County | 12 |
| Haskell County | 16 |
| Jackson County | 23 |
| Jefferson County | 18 |
| Jewell County | 4 |
| Johnson County | 648 |
| Kearny County | 36 |
| Kiowa County | 2 |
| Labette County | 22 |
| Leavenworth County | 957 |
| Linn County | 6 |
| Lyon County | 355 |
| Marion County | 7 |
| McPherson County | 26 |
| Meade County | 22 |
| Miami County | 6 |
| Mitchell County | 3 |
| Montgomery County | 19 |
| Morris County | 3 |
| Morton County | 4 |
| Nemaha County | 1 |
| Neosho County | 2 |
| Norton County | 2 |
| Osage County | 6 |
| Osborne County | 2 |
| Ottawa County | 4 |
| Phillips County | 2 |
| Pottawatomie County | 22 |
| Pratt County | 1 |
| Reno County | 51 |
| Republic County | 4 |



Updated 5/15/2020

| 1 | 1 |
|------------------|-------|
| Rice County | 4 |
| Riley County | 61 |
| Rooks County | 7 |
| Saline County | 27 |
| Scott County | 7 |
| Sedgwick County | 512 |
| Seward County | 753 |
| Shawnee County | 183 |
| Sheridan County | 2 |
| Sherman County | 5 |
| Smith County | 2 |
| Stafford County | 1 |
| Stanton County | 8 |
| Stevens County | 25 |
| Sumner County | 6 |
| Wabaunsee County | 28 |
| Wichita County | 1 |
| Wilson County | 1 |
| Woodson County | 6 |
| Wyandotte County | 1141 |
| Total | 7,886 |

Α



Updated 5/13/2020

- There were 7,468 cases from 84 counties with 164 deaths reported as of 9 a.m.
- There have been 704 of 4,765 cases that have been hospitalized.
- There have been 50,160 negative tests conducted at KDHE and private labs.
- Age range is 0 years to 100 years (median 42 years)
- There have been 3,401 positive tests at KHEL and 3,983 at private labs.
- 3,107 cases are female and 4,162 are male and 199 unknown.

Cluster Information – 88 clusters (40 closed and 44 active) accounting for 3,500 cases and 116 deaths.

- 36 in private companies (19 closed)
 - o 329 cases, 4 deaths
- 26 Long-term care facilities (9 closed)
 - o 593 cases, including 95 deaths
- 9 Church or other gatherings (8 closed)
 - o 114 cases, 9 deaths
- 8 Meatpacking (*includes one Missouri plant impacting Kansas residents)
 - o 1,536 cases, 4 deaths
- 3 Group living (2 closed)
 - o 41 cases, 0 deaths
- 3 Correctional facilities
 - o 864 cases, 4 deaths
- 3 Healthcare facilities (2 closed)
 - o 22 cases, 0 deaths

| County | Case Count |
|-------------------|------------|
| Anderson County | 1 |
| Atchison County | 15 |
| Barber County | 1 |
| Barton County | 23 |
| Bourbon County | 6 |
| Brown County | 1 |
| Butler County | 19 |
| Chase County | 3 |
| Chautauqua County | 4 |
| Cherokee County | 8 |
| Cheyenne County | 2 |
| Clark County | 19 |
| Clay County | 4 |
| Cloud County | 4 |

Kansas
Department of Health
and Environment

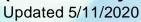
Updated 5/13/2020

| Coffey County | 50 |
|--------------------|------|
| Cowley County | 3 |
| Crawford County | 6 |
| Dickinson County | 2 |
| Doniphan County | 9 |
| Douglas County | 58 |
| Edwards County | 4 |
| Ellis County | 9 |
| Ellsworth County | 2 |
| Finney County | 1007 |
| Ford County | 1232 |
| Franklin County | 30 |
| Geary County | 16 |
| Gove County | 1 |
| Grant County | 12 |
| Gray County | 9 |
| Greenwood County | 3 |
| Hamilton County | 10 |
| Harper County | 1 |
| Harvey County | 11 |
| Haskell County | 16 |
| Jackson County | 12 |
| Jefferson County | 16 |
| Jewell County | 4 |
| Johnson County | 618 |
| Kearny County | 34 |
| Kiowa County | 2 |
| Labette County | 22 |
| Leavenworth County | 952 |
| Linn County | 6 |
| Lyon County | 336 |
| Marion County | 7 |
| McPherson County | 26 |
| Meade County | 22 |
| Miami County | 6 |
| Mitchell County | 3 |
| Montgomery County | 19 |
| Morris County | 3 |
| Morton County | 4 |
| Nemaha County | 1 |
| Neosho County | 2 |



Updated 5/13/2020

| Norton County | 2 |
|---------------------|------|
| Osage County | 6 |
| Osborne County | 2 |
| Ottawa County | 4 |
| Phillips County | 1 |
| Pottawatomie County | 21 |
| Pratt County | 1 |
| Reno County | 51 |
| Republic County | 4 |
| Rice County | 4 |
| Riley County | 60 |
| Rooks County | 7 |
| Saline County | 27 |
| Scott County | 6 |
| Sedgwick County | 484 |
| Seward County | 732 |
| Shawnee County | 178 |
| Sheridan County | 2 |
| Sherman County | 5 |
| Smith County | 2 |
| Stafford County | 1 |
| Stanton County | 8 |
| Stevens County | 18 |
| Sumner County | 5 |
| Wabaunsee County | 27 |
| Wilson County | 1 |
| Woodson County | 6 |
| Wyandotte County | 1107 |
| | 7468 |





- There were 7,116 cases from 83 counties with 158 deaths reported as of 9 a.m.
- There have been 660 of 4,473 cases that have been hospitalized.
- There have been 46,993 negative tests conducted at KDHE and private labs.
- Age range is 0 years to 100 years (median 42 years)
- There have been 2,958 positive tests at KHEL and 3,962 at private labs.
- 2,958 cases are female and 3,962 are male and 196 unknown.

| County | Case Count |
|-------------------|------------|
| Anderson County | 1 |
| Atchison County | 14 |
| Barber County | 1 |
| Barton County | 22 |
| Bourbon County | 6 |
| Brown County | 1 |
| Butler County | 18 |
| Chase County | 3 |
| Chautauqua County | 4 |
| Cherokee County | 8 |
| Cheyenne County | 2 |
| Clark County | 19 |
| Clay County | 4 |
| Cloud County | 4 |
| Coffey County | 50 |
| Cowley County | 3 |
| Crawford County | 6 |
| Dickinson County | 2 |
| Doniphan County | 8 |
| Douglas County | 57 |
| Edwards County | 4 |
| Ellis County | 9 |
| Ellsworth County | 2 |
| Finney County | 905 |
| Ford County | 1135 |
| Franklin County | 26 |
| Geary County | 16 |
| Gove County | 1 |
| Grant County | 11 |
| Gray County | 8 |
| Greenwood County | 3 |
| Hamilton County | 9 |

Kansas
Department of Health
and Environment

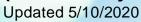
Updated 5/11/2020

| Harner County | 1 |
|---------------------|-----|
| Harper County | 10 |
| Harvey County | |
| Haskell County | 16 |
| Jackson County | 4 |
| Jefferson County | 13 |
| Jewell County | 4 |
| Johnson County | 611 |
| Kearny County | 30 |
| Kiowa County | 2 |
| Labette County | 22 |
| Leavenworth County | 939 |
| Linn County | 6 |
| Lyon County | 334 |
| Marion County | 7 |
| McPherson County | 26 |
| Meade County | 22 |
| Miami County | 6 |
| Mitchell County | 3 |
| Montgomery County | 21 |
| Morris County | 3 |
| Morton County | 4 |
| Nemaha County | 1 |
| Neosho County | 2 |
| Norton County | 2 |
| Osage County | 6 |
| Osborne County | 2 |
| Ottawa County | 4 |
| Phillips County | 1 |
| Pottawatomie County | 21 |
| Pratt County | 1 |
| Reno County | 52 |
| Republic County | 4 |
| Rice County | 3 |
| Riley County | 58 |
| Rooks County | 7 |
| Saline County | 25 |
| Scott County | 4 |
| Sedgwick County | 451 |
| Seward County | 693 |
| Shawnee County | 165 |
| Sheridan County | 2 |
| onerwan County | |



Updated 5/11/2020

| Sherman County | 5 |
|------------------|------|
| Smith County | 2 |
| Stafford County | 1 |
| Stanton County | 7 |
| Stevens County | 18 |
| Sumner County | 4 |
| Wabaunsee County | 27 |
| Wilson County | 1 |
| Woodson County | 6 |
| Wyandotte County | 1095 |
| | 7116 |





- There were 6,984 cases from 83 counties with 157 deaths reported as of 9 a.m.
- There have been 657 of 4,393 cases that have been hospitalized.
- There have been 45,557 negative tests conducted at KDHE and private labs.
- Age range is 0 years to 100 years (median 42 years)
- There have been 3,075 positive tests at KHEL and 3,835 at private labs.
- 2,903 cases are female and 3,881 are male and 200 unknown.

| County | Total Case Count |
|-------------------|------------------|
| Anderson County | 1 |
| Atchison County | 13 |
| Barber County | 1 |
| Barton County | 21 |
| Bourbon County | 6 |
| Brown County | 1 |
| Butler County | 17 |
| Chase County | 3 |
| Chautauqua County | 4 |
| Cherokee County | 8 |
| Cheyenne County | 2 |
| Clark County | 17 |
| Clay County | 4 |
| Cloud County | 4 |
| Coffey County | 50 |
| Cowley County | 2 |
| Crawford County | 6 |
| Dickinson County | 2 |
| Doniphan County | 8 |
| Douglas County | 56 |
| Edwards County | 4 |
| Ellis County | 9 |
| Ellsworth County | 2 |
| Finney County | 883 |
| Ford County | 1102 |
| Franklin County | 23 |
| Geary County | 16 |
| Gove County | 1 |
| Grant County | 11 |
| Gray County | 7 |
| Greenwood County | 3 |
| Hamilton County | 10 |
| Harper County | 1 |

Kansas

Department of Health
and Environment

Updated 5/10/2020

| Harvey County | 10 |
|---------------------|-----|
| Haskell County | 16 |
| Jackson County | 4 |
| Jefferson County | 12 |
| Jewell County | 4 |
| Johnson County | 598 |
| Kearny County | 30 |
| Kiowa County | 2 |
| Labette County | 22 |
| Leavenworth County | 920 |
| Linn County | 5 |
| Lyon County | 330 |
| Marion County | 6 |
| McPherson County | 25 |
| Meade County | 21 |
| Miami County | 6 |
| Mitchell County | 3 |
| Montgomery County | 21 |
| Morris County | 3 |
| Morton County | 3 |
| Nemaha County | 1 |
| Neosho County | 2 |
| Norton County | 2 |
| Osage County | 5 |
| Osborne County | 2 |
| Ottawa County | 4 |
| Phillips County | 1 |
| Pottawatomie County | 21 |
| Pratt County | 1 |
| Reno County | 53 |
| Republic County | 4 |
| Rice County | 3 |
| Riley County | 58 |
| Rooks County | 6 |
| Saline County | 23 |
| Scott County | 3 |
| Sedgwick County | 451 |
| Seward County | 686 |
| Shawnee County | 160 |
| Sheridan County | 2 |
| Sherman County | 5 |



Updated 5/10/2020

| Smith County | 2 |
|------------------|------|
| Stafford County | 1 |
| Stanton County | 7 |
| Stevens County | 17 |
| Sumner County | 4 |
| Wabaunsee County | 27 |
| Wilson County | 1 |
| Woodson County | 6 |
| Wyandotte County | 1087 |
| | 6984 |

Updated 5/9/2020



- There were 6,751 cases from 83 counties with 157 deaths reported as of 9 a.m.
- There have been 635 of 4,281 cases that have been hospitalized.
- There have been 43,182 negative tests conducted at KDHE and private labs.
- Age range is 0 years to 100 years (median 42 years)
- There have been 2,931 positive tests at KHEL and 3,749 at private labs.
- 2,821 cases are female and 3,764 are male and 166 unknown.

| County | Total Case Count |
|-------------------|------------------|
| Anderson County | 1 |
| Atchison County | 12 |
| Barber County | 1 |
| Barton County | 19 |
| Bourbon County | 6 |
| Brown County | 1 |
| Butler County | 15 |
| Chase County | 3 |
| Chautauqua County | 4 |
| Cherokee County | 8 |
| Cheyenne County | 2 |
| Clark County | 17 |
| Clay County | 4 |
| Cloud County | 4 |
| Coffey County | 50 |
| Cowley County | 2 |
| Crawford County | 6 |
| Dickinson County | 2 |
| Doniphan County | 7 |
| Douglas County | 56 |
| Edwards County | 4 |
| Ellis County | 9 |
| Ellsworth County | 2 |
| Finney County | 783 |
| Ford County | 1064 |
| Franklin County | 20 |
| Geary County | 16 |
| Gove County | 1 |
| Grant County | 11 |
| Gray County | 7 |
| Greenwood County | 3 |
| Hamilton County | 10 |



Updated 5/9/2020

| Harper County | 1 |
|---------------------|-----|
| Harvey County | 9 |
| Haskell County | 15 |
| Jackson County | 3 |
| Jefferson County | 12 |
| Jewell County | 4 |
| Johnson County | 590 |
| Kearny County | 30 |
| Kiowa County | 2 |
| Labette County | 22 |
| Leavenworth County | 910 |
| Linn County | 5 |
| Lyon County | 326 |
| Marion County | 6 |
| McPherson County | 25 |
| Meade County | 21 |
| Miami County | 6 |
| Mitchell County | 3 |
| Montgomery County | 21 |
| Morris County | 3 |
| Morton County | 3 |
| Nemaha County | 1 |
| Neosho County | 2 |
| Norton County | 2 |
| Osage County | 5 |
| Osborne County | 2 |
| Ottawa County | 4 |
| Phillips County | 1 |
| Pottawatomie County | 18 |
| Pratt County | 1 |
| Reno County | 52 |
| Republic County | 4 |
| Rice County | 3 |
| Riley County | 57 |
| Rooks County | 6 |
| Saline County | 23 |
| Scott County | 3 |
| Sedgwick County | 439 |
| Seward County | 681 |
| Shawnee County | 154 |
| Sheridan County | 2 |



Updated 5/9/2020

| Sherman County | 5 |
|------------------|------|
| Smith County | 2 |
| Stafford County | 1 |
| Stanton County | 7 |
| Stevens County | 17 |
| Sumner County | 4 |
| Wabaunsee County | 27 |
| Wilson County | 1 |
| Woodson County | 6 |
| Wyandotte County | 1054 |
| Totals | 6751 |

Updated 5/8/2020



- There were 6,501 (6,431 confirmed and 70 probable) cases from 82 counties with 152 deaths reported as of 9 a.m.
- There have been 608 of 4,104 cases that have been hospitalized.
- There have been 40,276 negative tests conducted at KDHE and private labs.
- Age range is 0 years to 100 years (median 42 years)
- There have been 2,802 positive tests at KHEL and 3,629 at private labs.
- 2,747 cases are female and 3,635 are male and 119 unknown.

| County | Total Case Count |
|-------------------|------------------|
| Atchison County | 12 |
| Barber County | 1 |
| Barton County | 14 |
| Bourbon County | 6 |
| Brown County | 1 |
| Butler County | 15 |
| Chase County | 3 |
| Chautauqua County | 4 |
| Cherokee County | 8 |
| Cheyenne County | 2 |
| Clark County | 17 |
| Clay County | 4 |
| Cloud County | 4 |
| Coffey County | 50 |
| Cowley County | 2 |
| Crawford County | 6 |
| Dickinson County | 2 |
| Doniphan County | 7 |
| Douglas County | 56 |
| Edwards County | 4 |
| Ellis County | 9 |
| Ellsworth County | 2 |
| Finney County | 677 |
| Ford County | 1027 |
| Franklin County | 20 |
| Geary County | 16 |
| Gove County | 1 |
| Grant County | 11 |
| Gray County | 6 |
| Greenwood County | 3 |
| Hamilton County | 8 |
| Harper County | 1 |



Updated 5/8/2020

| Harvey County | 9 |
|---------------------|-----|
| Haskell County | 14 |
| Jackson County | 2 |
| Jefferson County | 12 |
| Jewell County | 4 |
| Johnson County | 583 |
| Kearny County | 28 |
| Kiowa County | 2 |
| Labette County | 22 |
| Leavenworth County | 907 |
| Linn County | 5 |
| Lyon County | 323 |
| Marion County | 6 |
| McPherson County | 25 |
| Meade County | 21 |
| Miami County | 5 |
| Mitchell County | 3 |
| Montgomery County | 21 |
| Morris County | 3 |
| Morton County | 3 |
| Nemaha County | 1 |
| Neosho County | 2 |
| Norton County | 2 |
| Osage County | 5 |
| Osborne County | 2 |
| Ottawa County | 4 |
| Phillips County | 1 |
| Pottawatomie County | 17 |
| Pratt County | 1 |
| Reno County | 52 |
| Republic County | 4 |
| Rice County | 3 |
| Riley County | 56 |
| Rooks County | 6 |
| Saline County | 23 |
| Scott County | 3 |
| Sedgwick County | 438 |
| Seward County | 668 |
| Shawnee County | 146 |
| Sheridan County | 2 |
| Sherman County | 5 |



Updated 5/8/2020

| Smith County | 2 |
|------------------|------|
| Stafford County | 1 |
| Stanton County | 7 |
| Stevens County | 14 |
| Sumner County | 4 |
| Wabaunsee County | 27 |
| Wilson County | 1 |
| Woodson County | 6 |
| Wyandotte County | 1001 |
| | 6501 |

Updated 5/7/2020



- There were 6,144 (6,082 confirmed and 62 probable) cases from 82 counties with 147 deaths reported as of 9 a.m.
- There have been 587 of 3,939 cases that have been hospitalized.
- There have been 38,678 negative tests conducted at KDHE and private labs.
- Age range is 0 years to 100 years (median 42 years)
- There have been 2,590 positive tests at KHEL and 3,492 at private labs.
- 2,608 cases are female and 3,438 are male and 98 unknown.

Please note, today we are beginning to include probable cases. Probable cases are determined through local health departments' investigations of confirmed cases and are defined as:

- Presumptive laboratory evidence (serology) with compatible symptoms or epi-linked to confirmed case, **OR**
- No laboratory testing for COVID-19 in a person with COVID-19 compatible symptoms and epi-linked to a confirmed case

| | Confirmed | Duchabla | Casa Carret |
|-------------------|-----------|----------|-------------|
| county | Confirmed | Probable | Case Count |
| Atchison County | 12 | 0 | 12 |
| Barber County | 1 | 0 | 1 |
| Barton County | 10 | 0 | 10 |
| Bourbon County | 6 | 0 | 6 |
| Brown County | 1 | 0 | 1 |
| Butler County | 15 | 0 | 15 |
| Chase County | 3 | 0 | 3 |
| Chautauqua County | 4 | 0 | 4 |
| Cherokee County | 8 | 0 | 8 |
| Cheyenne County | 2 | 0 | 2 |
| Clark County | 17 | 0 | 17 |
| Clay County | 4 | 0 | 4 |
| Cloud County | 4 | 0 | 4 |
| Coffey County | 50 | 0 | 50 |
| Cowley County | 2 | 0 | 2 |
| Crawford County | 6 | 0 | 6 |
| Dickinson County | 2 | 0 | 2 |
| Doniphan County | 7 | 0 | 7 |
| Douglas County | 56 | 0 | 56 |
| Edwards County | 4 | 0 | 4 |
| Ellis County | 8 | 1 | 9 |
| Ellsworth County | 1 | 0 | 1 |
| Finney County | 589 | 0 | 589 |
| Ford County | 930 | 3 | 933 |
| Franklin County | 20 | 0 | 20 |
| Geary County | 15 | 0 | 15 |

Kansas

Department of Health
and Environment

Updated 5/7/2020

| Gove County | 1 | 0 | 1 |
|---------------------|-----|----|-----|
| Grant County | 8 | 0 | 8 |
| Gray County | 6 | 0 | 6 |
| Greenwood County | 3 | 0 | 3 |
| Hamilton County | 5 | 1 | 6 |
| Harper County | 1 | 0 | 1 |
| Harvey County | 9 | 0 | 9 |
| Haskell County | 9 | 0 | 9 |
| Jackson County | 2 | 0 | 2 |
| Jefferson County | 12 | 0 | 12 |
| Jewell County | 4 | 0 | 4 |
| Johnson County | 553 | 7 | 560 |
| Kearny County | 26 | 0 | 26 |
| Kiowa County | 2 | 0 | 2 |
| Labette County | 22 | 0 | 22 |
| Leavenworth County | 885 | 2 | 887 |
| Linn County | 5 | 0 | 5 |
| Lyon County | 282 | 29 | 311 |
| Marion County | 5 | 1 | 6 |
| McPherson County | 25 | 0 | 25 |
| Meade County | 16 | 0 | 16 |
| Miami County | 5 | 0 | 5 |
| Mitchell County | 3 | 0 | 3 |
| Montgomery County | 19 | 0 | 19 |
| Morris County | 3 | 0 | 3 |
| Morton County | 3 | 0 | 3 |
| Nemaha County | 1 | 0 | 1 |
| Neosho County | 2 | 0 | 2 |
| Norton County | 2 | 0 | 2 |
| Osage County | 5 | 0 | 5 |
| Osborne County | 2 | 0 | 2 |
| Ottawa County | 4 | 0 | 4 |
| Phillips County | 1 | 0 | 1 |
| Pottawatomie County | 15 | 1 | 16 |
| Pratt County | 1 | 0 | 1 |
| Reno County | 41 | 3 | 44 |
| Republic County | 4 | 0 | 4 |
| Rice County | 3 | 0 | 3 |
| Riley County | 56 | 0 | 56 |
| Rooks County | 6 | 0 | 6 |
| Saline County | 21 | 2 | 23 |



Updated 5/7/2020

| Scott County | 2 | 0 | 2 |
|------------------|-------|----|-------|
| Sedgwick County | 427 | 3 | 430 |
| Seward County | 647 | 0 | 647 |
| Shawnee County | 140 | 0 | 140 |
| Sheridan County | 2 | 0 | 2 |
| Sherman County | 5 | 0 | 5 |
| Smith County | 2 | 0 | 2 |
| Stafford County | 1 | 0 | 1 |
| Stanton County | 7 | 0 | 7 |
| Stevens County | 14 | 0 | 14 |
| Sumner County | 4 | 0 | 4 |
| Wabaunsee County | 27 | 0 | 27 |
| Wilson County | 1 | 0 | 1 |
| Woodson County | 6 | 0 | 6 |
| Wyandotte County | 942 | 9 | 951 |
| | 6,082 | 62 | 6,144 |

Updated 5/6/2020



- There were 5,734 cases from 82 counties with 144 deaths reported as of 9 a.m.
- There have been 571 of 3,766 cases that have been hospitalized.
- There have been 36,380 negative tests conducted at KDHE and private labs.
- Age range is 0 years to 100 years (median 43 years)
- There have been 2,364 positive tests at KHEL and 3,370 at private labs.
- 2,454 cases are female and 3,201 are male and 79 unknown.

| County | Case Count |
|-------------------|------------|
| Atchison County | 12 |
| Barber County | 1 |
| Barton County | 9 |
| Bourbon County | 6 |
| Brown County | 1 |
| Butler County | 15 |
| Chase County | 3 |
| Chautauqua County | 4 |
| Cherokee County | 8 |
| Cheyenne County | 2 |
| Clark County | 9 |
| Clay County | 4 |
| Cloud County | 4 |
| Coffey County | 50 |
| Cowley County | 2 |
| Crawford County | 6 |
| Dickinson County | 2 |
| Doniphan County | 4 |
| Douglas County | 56 |
| Edwards County | 4 |
| Ellis County | 8 |
| Ellsworth County | 1 |
| Finney County | 532 |
| Ford County | 880 |
| Franklin County | 20 |
| Geary County | 14 |
| Gove County | 1 |
| Grant County | 7 |
| Gray County | 6 |
| Greenwood County | 3 |
| Hamilton County | 4 |

Kansas
Department of Health
and Environment

Updated 5/6/2020

| Harper County | 1 |
|---------------------|-----|
| Harvey County | 9 |
| Haskell County | 8 |
| Jackson County | 2 |
| Jefferson County | 11 |
| Jewell County | 4 |
| Johnson County | 519 |
| Kearny County | 24 |
| Kiowa County | 2 |
| Labette County | 22 |
| Leavenworth County | 783 |
| Linn County | 5 |
| Lyon County | 271 |
| Marion County | 5 |
| McPherson County | 25 |
| Meade County | 13 |
| Miami County | 5 |
| Mitchell County | 3 |
| Montgomery County | 19 |
| Morris County | 3 |
| Morton County | 3 |
| Nemaha County | 1 |
| Neosho County | 2 |
| Norton County | 2 |
| Osage County | 5 |
| Osborne County | 2 |
| Ottawa County | 4 |
| Phillips County | 1 |
| Pottawatomie County | 15 |
| Pratt County | 1 |
| Reno County | 40 |
| Republic County | 4 |
| Rice County | 3 |
| Riley County | 55 |
| Rooks County | 6 |
| Saline County | 21 |
| Scott County | 2 |
| Sedgwick County | 416 |
| Seward County | 626 |
| Shawnee County | 136 |
| Sheridan County | 2 |



Updated 5/6/2020

| Sherman County | 5 |
|------------------|-------|
| Smith County | 2 |
| Stafford County | 1 |
| Stanton County | 7 |
| Stevens County | 12 |
| Sumner County | 4 |
| Wabaunsee County | 27 |
| Wilson County | 1 |
| Woodson County | 6 |
| Wyandotte County | 910 |
| | 5,734 |

Updated 5/5/2020



- There were 5,458 cases from 82 counties with 137 deaths reported as of 9 a.m.
- There have been 566 of 3,655 cases that have been hospitalized.
- There have been 34,634 negative tests conducted at KDHE and private labs.
- Age range is 0 years to 99 years (median 43 years)
- There have been 2,133 positive tests at KHEL and 3,325 at private labs.
- 2,401 cases are female and 2,971 are male and 86 unknown.

| County | Case Count |
|-------------------|------------|
| Atchison County | 12 |
| Barber County | 1 |
| Barton County | 9 |
| Bourbon County | 6 |
| Brown County | 1 |
| Butler County | 16 |
| Chase County | 1 |
| Chautauqua County | 4 |
| Cherokee County | 8 |
| Cheyenne County | 2 |
| Clark County | 8 |
| Clay County | 5 |
| Cloud County | 4 |
| Coffey County | 49 |
| Cowley County | 2 |
| Crawford County | 6 |
| Dickinson County | 2 |
| Doniphan County | 4 |
| Douglas County | 51 |
| Edwards County | 4 |
| Ellis County | 8 |
| Ellsworth County | 1 |
| Finney County | 518 |
| Ford County | 869 |
| Franklin County | 19 |
| Geary County | 13 |
| Gove County | 1 |
| Grant County | 7 |
| Gray County | 6 |
| Greenwood County | 3 |
| Hamilton County | 4 |
| Harper County | 1 |
| Harvey County | 8 |



Updated 5/5/2020

| Haskell County | 8 |
|---------------------|-----|
| Jackson County | 2 |
| Jefferson County | 10 |
| Jewell County | 4 |
| Johnson County | 513 |
| Kearny County | 23 |
| Kiowa County | 2 |
| Labette County | 22 |
| Leavenworth County | 602 |
| Linn County | 5 |
| Lyon County | 265 |
| Marion County | 5 |
| McPherson County | 23 |
| Meade County | 12 |
| Miami County | 5 |
| Mitchell County | 3 |
| Montgomery County | 19 |
| Morris County | 3 |
| Morton County | 3 |
| Nemaha County | 1 |
| Neosho County | 2 |
| Norton County | 2 |
| Osage County | 5 |
| Osborne County | 2 |
| Ottawa County | 4 |
| Phillips County | 1 |
| Pottawatomie County | 15 |
| Pratt County | 1 |
| Reno County | 40 |
| Republic County | 4 |
| Rice County | 3 |
| Riley County | 55 |
| Rooks County | 6 |
| Saline County | 21 |
| Scott County | 2 |
| Sedgwick County | 411 |
| Seward County | 606 |
| Shawnee County | 133 |
| Sheridan County | 2 |
| Sherman County | 5 |
| Smith County | 2 |



Updated 5/5/2020

| Stafford County | 1 |
|------------------|-------|
| Stanton County | 7 |
| Stevens County | 12 |
| Sumner County | 4 |
| Wabaunsee County | 26 |
| Wilson County | 1 |
| Woodson County | 6 |
| Wyandotte County | 896 |
| | 5,458 |

Updated 5/4/2020



- There were 5,245 cases from 82 counties with 136 deaths reported as of 9 a.m.
- There have been 553 of 3,550 cases that have been hospitalized.
- There have been 33,358 negative tests conducted at KDHE and private labs.
- Age range is 0 years to 99 years (median 43 years)
- There have been 2,002 positive tests at KHEL and 3,243 at private labs.
- 2,341 cases are female and 2,827 are male and 82 unknown.

| County | Case Count |
|-------------------|------------|
| Atchison County | 11 |
| Barber County | 1 |
| Barton County | 9 |
| Bourbon County | 6 |
| Brown County | 1 |
| Butler County | 16 |
| Chase County | 1 |
| Chautauqua County | 4 |
| Cherokee County | 8 |
| Cheyenne County | 2 |
| Clark County | 2 |
| Clay County | 4 |
| Cloud County | 4 |
| Coffey County | 49 |
| Cowley County | 2 |
| Crawford County | 6 |
| Dickinson County | 2 |
| Doniphan County | 4 |
| Douglas County | 51 |
| Edwards County | 4 |
| Ellis County | 8 |
| Ellsworth County | 1 |
| Finney County | 498 |
| Ford County | 832 |
| Franklin County | 19 |
| Geary County | 13 |
| Gove County | 1 |
| Grant County | 7 |
| Gray County | 5 |
| Greenwood County | 3 |
| Hamilton County | 4 |
| Harper County | 1 |
| Harvey County | 8 |



Updated 5/4/2020

| Haskell County | 8 |
|--------------------------------|-----|
| Jackson County | 2 |
| Jefferson County | 10 |
| Jewell County | 4 |
| Johnson County | 504 |
| Kearny County | 21 |
| Kiowa County | 2 |
| Labette County | 22 |
| Leavenworth County | 529 |
| Linn County | 5 |
| Lyon County | 255 |
| Marion County | 5 |
| McPherson County | 23 |
| Meade County | 11 |
| Miami County | 5 |
| Mitchell County | 3 |
| Montgomery County | 19 |
| Morris County | 3 |
| Morton County | 3 |
| Nemaha County | 1 |
| Neosho County | 2 |
| Norton County | 2 |
| Osage County | 5 |
| Osborne County | 2 |
| Ottawa County | 4 |
| Phillips County | 1 |
| Pottawatomie County | 15 |
| Pratt County | 1 |
| Reno County | 40 |
| Republic County | 40 |
| Rice County | 3 |
| Riley County | 55 |
| Rooks County | 6 |
| Saline County | 21 |
| Scott County | 1 |
| Sedgwick County | 409 |
| Seward County | 580 |
| Shawnee County | 128 |
| Shawhee County Sheridan County | 2 |
| - | 5 |
| Sherman County | 2 |
| Smith County | |



Updated 5/4/2020

| Stafford County | 1 |
|------------------|-------|
| Stanton County | 7 |
| Stevens County | 12 |
| Sumner County | 4 |
| Wabaunsee County | 25 |
| Wilson County | 1 |
| Woodson County | 6 |
| Wyandotte County | 879 |
| | 5,245 |

Updated 5/3/2020



- There were 5,030 cases from 80 counties with 134 deaths reported as of 9 a.m.
- There have been 547 of 3,425 cases that have been hospitalized.
- There have been 30,872 negative tests conducted at KDHE and private labs.
- Age range is 0 years to 99 years (median 43 years)
- There have been 1,896 positive tests at KHEL and 3,134 at private labs.
- 2,238 cases are female and 2,710 are male and 82 unknown.

| County | Case Count |
|-------------------|------------|
| Atchison County | 11 |
| Barber County | 1 |
| Barton County | 9 |
| Bourbon County | 6 |
| Butler County | 16 |
| Chase County | 1 |
| Chautauqua County | 4 |
| Cherokee County | 8 |
| Cheyenne County | 2 |
| Clark County | 1 |
| Clay County | 4 |
| Cloud County | 4 |
| Coffey County | 49 |
| Cowley County | 2 |
| Crawford County | 6 |
| Dickinson County | 2 |
| Doniphan County | 4 |
| Douglas County | 51 |
| Edwards County | 4 |
| Ellis County | 8 |
| Finney County | 457 |
| Ford County | 815 |
| Franklin County | 17 |
| Geary County | 13 |
| Gove County | 1 |
| Grant County | 7 |
| Gray County | 5 |
| Greenwood County | 3 |
| Hamilton County | 4 |
| Harper County | 1 |
| Harvey County | 8 |
| Haskell County | 7 |
| Jackson County | 2 |



Updated 5/3/2020

| Jefferson County | 10 |
|---------------------|-----|
| Jewell County | 4 |
| Johnson County | 498 |
| Kearny County | 19 |
| Kiowa County | 2 |
| Labette County | 22 |
| Leavenworth County | 498 |
| Linn County | 5 |
| Lyon County | 248 |
| Marion County | 5 |
| McPherson County | 23 |
| Meade County | 10 |
| Miami County | 5 |
| Mitchell County | 3 |
| Montgomery County | 18 |
| Morris County | 3 |
| Morton County | 3 |
| Nemaha County | 1 |
| Neosho County | 2 |
| Norton County | 2 |
| Osage County | 5 |
| Osborne County | 2 |
| Ottawa County | 4 |
| Phillips County | 1 |
| Pottawatomie County | 15 |
| Pratt County | 1 |
| Reno County | 40 |
| Republic County | 4 |
| Rice County | 3 |
| Riley County | 54 |
| Rooks County | 6 |
| Saline County | 21 |
| Scott County | 1 |
| Sedgwick County | 399 |
| Seward County | 547 |
| Shawnee County | 127 |
| Sheridan County | 2 |
| Sherman County | 5 |
| Smith County | 2 |
| Stafford County | 1 |
| Stanton County | 4 |



Updated 5/3/2020

| Stevens County | 11 |
|------------------|-------|
| Sumner County | 4 |
| Wabaunsee County | 24 |
| Wilson County | 1 |
| Woodson County | 6 |
| Wyandotte County | 826 |
| | 5,030 |

Kansas
Department of Health
and Environment

Updated 5/2/2020

- There were 4,746 cases from 80 counties with 131 deaths reported as of 9:30 a.m.
- There have been 541 of 3,330 cases that have been hospitalized.
- There have been 30,196 negative tests conducted at KDHE and private labs.
- Age range is 0 years to 99 years (median 44 years)
- There have been 1,741 positive tests at KHEL and 3,005 at private labs.
- 2,163 cases are female and 2,526 are male and 57 unknown.

| county | Case_Count |
|------------------------|------------|
| County Atchison County | 10 |
| Barber County | 10 |
| Barton County | 9 |
| Bourbon County | 6 |
| Butler County | 16 |
| | 10 |
| Chartenana County | 4 |
| Charatras County | 8 |
| Cherokee County | |
| Cheyenne County | 2 |
| Clark County | 1 |
| Clay County | 4 |
| Cloud County | 4 |
| Coffey County | 48 |
| Cowley County | 2 |
| Crawford County | 6 |
| Dickinson County | 2 |
| Doniphan County | 4 |
| Douglas County | 51 |
| Edwards County | 4 |
| Ellis County | 8 |
| Finney County | 451 |
| Ford County | 770 |
| Franklin County | 16 |
| Geary County | 13 |
| Gove County | 1 |
| Grant County | 5 |
| Gray County | 5 |
| Greenwood County | 3 |
| Hamilton County | 4 |
| Harper County | 1 |
| Harvey County | 8 |
| Haskell County | 7 |



Updated 5/2/2020

| Jackson County | 2 |
|------------------------------|-----|
| Jefferson County | 10 |
| Jewell County | 4 |
| Johnson County | 486 |
| Kearny County | 19 |
| Kiowa County | 1 |
| Labette County | 22 |
| Leavenworth County | 386 |
| Linn County | 5 |
| Lyon County | 245 |
| Marion County | 5 |
| McPherson County | 22 |
| Meade County | 10 |
| Miami County | 5 |
| Mitchell County | 3 |
| Montgomery County | 17 |
| Morris County | 3 |
| Morton County | 3 |
| Nemaha County | 1 |
| Neosho County | 2 |
| Norton County | 1 |
| Osage County | 5 |
| Osborne County | 2 |
| Ottawa County | 4 |
| Phillips County | 1 |
| Pottawatomie County | 13 |
| Pratt County | 13 |
| Reno County | 38 |
| Republic County | 4 |
| Rice County | 3 |
| Riley County | 52 |
| Rooks County | 6 |
| Saline County | 21 |
| Scott County | 1 |
| Sedgwick County | 391 |
| Seward County | 539 |
| Shawnee County | 126 |
| Sheridan County | |
| · · | 5 |
| Sherman County | 2 |
| Smith County Stafford County | 1 |
| Stafford County | 1 |



Updated 5/2/2020

| Stanton County | 4 |
|------------------|-------|
| Stevens County | 10 |
| Sumner County | 3 |
| Wabaunsee County | 23 |
| Wilson County | 1 |
| Woodson County | 6 |
| Wyandotte County | 755 |
| | 4,746 |

Kansas
Department of Health
and Environment

Updated 5/1/2020

- There were 4,449 cases from 81 counties with 130 deaths reported as of 9 a.m.
- There have been 534 of 3,204 cases that have been hospitalized.
- There have been 28,585 negative tests conducted at KDHE and private labs.
- Age range is 0 years to 99 years (median 44 years)
- There have been 1,587 positive tests at KHEL and 2,862 at private labs.
- 2,045 cases are female and 2,359 are male and 45 unknown.

| County | Case Count |
|-------------------|------------|
| Atchison County | 10 |
| Barber County | 1 |
| Barton County | 9 |
| Bourbon County | 6 |
| Butler County | 16 |
| Chase County | 1 |
| Chautauqua County | 4 |
| Cherokee County | 8 |
| Cheyenne County | 2 |
| Clark County | 1 |
| Clay County | 4 |
| Cloud County | 4 |
| Coffey County | 48 |
| Cowley County | 2 |
| Crawford County | 6 |
| Dickinson County | 2 |
| Doniphan County | 3 |
| Douglas County | 51 |
| Edwards County | 4 |
| Elk County | 1 |
| Ellis County | 8 |
| Finney County | 386 |
| Ford County | 702 |
| Franklin County | 14 |
| Geary County | 14 |
| Gove County | 1 |
| Grant County | 5 |
| Gray County | 5 |
| Greenwood County | 3 |
| Hamilton County | 2 |
| Harper County | 1 |
| Harvey County | 7 |
| Haskell County | 7 |
| Jackson County | 2 |
| Jefferson County | 9 |
| Jewell County | 4 |



Updated 5/1/2020

| 1 | |
|---------------------|-----|
| Johnson County | 471 |
| Kearny County | 19 |
| Kiowa County | 1 |
| Labette County | 22 |
| Leavenworth County | 372 |
| Linn County | 5 |
| Lyon County | 210 |
| Marion County | 5 |
| McPherson County | 22 |
| Meade County | 6 |
| Miami County | 5 |
| Mitchell County | 3 |
| Montgomery County | 17 |
| Morris County | 3 |
| Morton County | 3 |
| Nemaha County | 1 |
| Neosho County | 2 |
| Norton County | 1 |
| Osage County | 5 |
| Osborne County | 2 |
| Ottawa County | 4 |
| Phillips County | 1 |
| Pottawatomie County | 13 |
| Pratt County | 1 |
| Reno County | 36 |
| Republic County | 4 |
| Rice County | 3 |
| Riley County | 48 |
| Rooks County | 6 |
| Saline County | 21 |
| Scott County | 1 |
| Sedgwick County | 384 |
| Seward County | 514 |
| Shawnee County | 121 |
| Sheridan County | 2 |
| Sherman County | 4 |
| Smith County | 2 |
| Stafford County | 1 |
| Stanton County | 4 |
| Stevens County | 9 |
| Sumner County | 3 |
| Wabaunsee County | 22 |
| Wilson County | 1 |
| Woodson County | 6 |
| Wyandotte County | 710 |
| vv yandone County | /10 |



Updated 5/1/2020

| | 4,449 |
|--|-------|
|--|-------|

Updated 4/30/2020



- There were 4,238 cases from 80 counties with 129 deaths reported as of 9 a.m.
- There have been 523 of 3,034 cases that have been hospitalized.
- There have been 27,388 negative tests conducted at KDHE and private labs.
- Age range is 0 years to 99 years (median 46 years)
- There have been 1,475 positive tests at KHEL and 2,763 at private labs.
- 1,962 cases are female and 2,234 are male and 42 unknown.

Today's increase is due to delays in report entry from some communities and positives found at Lansing Correctional Facility. For more information on LCF, please refer to the Kansas Department of Corrections.

| County | Case Count |
|-------------------|------------|
| Atchison County | 9 |
| Barber County | 1 |
| Barton County | 9 |
| Bourbon County | 6 |
| Butler County | 16 |
| Chase County | 1 |
| Chautauqua County | 4 |
| Cherokee County | 8 |
| Cheyenne County | 2 |
| Clark County | 1 |
| Clay County | 4 |
| Cloud County | 4 |
| Coffey County | 48 |
| Cowley County | 2 |
| Crawford County | 5 |
| Dickinson County | 2 |
| Doniphan County | 3 |
| Douglas County | 50 |
| Edwards County | 3 |
| Elk County | 1 |
| Ellis County | 8 |
| Finney County | 317 |
| Ford County | 675 |
| Franklin County | 14 |
| Geary County | 12 |
| Gove County | 1 |
| Grant County | 4 |
| Gray County | 4 |
| Greenwood County | 3 |



Updated 4/30/2020

| Hamilton County | 2 |
|---------------------|-----|
| Harper County | 1 |
| Harvey County | 7 |
| Haskell County | 7 |
| Jackson County | 2 |
| Jefferson County | 9 |
| Jewell County | 4 |
| Johnson County | 464 |
| Kearny County | 16 |
| Kiowa County | 1 |
| Labette County | 22 |
| Leavenworth County | 356 |
| Linn County | 5 |
| Lyon County | 200 |
| Marion County | 5 |
| McPherson County | 22 |
| Meade County | 5 |
| Miami County | 5 |
| Mitchell County | 3 |
| Montgomery County | 17 |
| Morris County | 3 |
| Morton County | 3 |
| Nemaha County | 1 |
| Neosho County | 2 |
| Osage County | 5 |
| Osborne County | 2 |
| Ottawa County | 4 |
| Phillips County | 1 |
| Pottawatomie County | 13 |
| Pratt County | 1 |
| Reno County | 34 |
| Republic County | 4 |
| Rice County | 3 |
| Riley County | 46 |
| Rooks County | 6 |
| Saline County | 21 |
| Sedgwick County | 372 |
| Seward County | 500 |
| Shawnee County | 117 |
| Sheridan County | 2 |
| Sherman County | 4 |



Updated 4/30/2020

| Smith County | 2 |
|-------------------|-------|
| Stafford County | 1 |
| Stanton County | 4 |
| Stevens County | 9 |
| Sumner County | 3 |
| Wabaunsee County | 21 |
| Washington County | 1 |
| Wilson County | 1 |
| Woodson County | 5 |
| Wyandotte County | 677 |
| | 4,238 |

Kansa Department of Health and Environment

Updated 4/29/2020

- There were 3,738 cases from 78 counties with 125 deaths reported as of 9 a.m.
- There have been 515 of 2,877 cases that have been hospitalized.
- There have been 25,720 negative tests conducted at KDHE and private labs.
- Age range is 0 years to 99 years (median 46 years)
- There have been 1,144 positive tests at KHEL and 2,594 at private labs.
- 1,831 cases are female and 1,875 are male and 32 unknown.

| County | Case Count |
|-------------------|------------|
| Atchison County | 9 |
| Barber County | 1 |
| Barton County | 9 |
| Bourbon County | 6 |
| Butler County | 16 |
| Chase County | 1 |
| Chautauqua County | 4 |
| Cherokee County | 8 |
| Cheyenne County | 1 |
| Clark County | 1 |
| Clay County | 4 |
| Cloud County | 4 |
| Coffey County | 48 |
| Cowley County | 2 |
| Crawford County | 5 |
| Dickinson County | 2 |
| Doniphan County | 3 |
| Douglas County | 49 |
| Edwards County | 3 |
| Elk County | 1 |
| Ellis County | 8 |
| Finney County | 215 |
| Ford County | 600 |
| Franklin County | 13 |
| Geary County | 12 |
| Gove County | 1 |
| Grant County | 2 |
| Gray County | 4 |
| Greenwood County | 3 |
| Hamilton County | 2 |
| Harvey County | 6 |
| Haskell County | 7 |



Updated 4/29/2020

| Jackson County | 2 |
|---------------------|-----|
| Jefferson County | 9 |
| Jewell County | 4 |
| Johnson County | 454 |
| Kearny County | 13 |
| Kiowa County | 1 |
| Labette County | 22 |
| Leavenworth County | 196 |
| Linn County | 5 |
| Lyon County | 184 |
| Marion County | 5 |
| McPherson County | 20 |
| Meade County | 3 |
| Miami County | 5 |
| Mitchell County | 3 |
| Montgomery County | 16 |
| Morris County | 3 |
| Morton County | 3 |
| Nemaha County | 1 |
| Neosho County | 3 |
| Osage County | 5 |
| Osborne County | 2 |
| Ottawa County | 4 |
| Phillips County | 1 |
| Pottawatomie County | 9 |
| Pratt County | 1 |
| Reno County | 32 |
| Republic County | 4 |
| Rice County | 3 |
| Riley County | 46 |
| Rooks County | 6 |
| Saline County | 20 |
| Sedgwick County | 364 |
| Seward County | 460 |
| Shawnee County | 112 |
| Sheridan County | 2 |
| Sherman County | 3 |
| Smith County | 2 |
| Stafford County | 1 |
| Stanton County | 5 |
| Stevens County | 8 |



Updated 4/29/2020

| Sumner County | 3 |
|------------------|-------|
| Wabaunsee County | 18 |
| Wilson County | 1 |
| Woodson County | 5 |
| Wyandotte County | 619 |
| | 3,738 |

Updated 4/28/2020



- There were 3,491 cases from 76 counties with 124 deaths reported as of 9 a.m.
- There have been 504 of 2,691 cases that have been hospitalized.
- There have been 24,599 negative tests conducted at KDHE and private labs.
- Age range is 0 years to 99 years (median 46 years)
- There have been 991 positive tests at KHEL and 2,500 at private labs.
- 1,707 cases are female and 1,761 are male and 23 unknown.

| County | Case Count |
|-------------------|------------|
| Atchison County | 9 |
| Barber County | 1 |
| Barton County | 9 |
| Bourbon County | 6 |
| Butler County | 15 |
| Chase County | 1 |
| Chautauqua County | 4 |
| Cherokee County | 7 |
| Clark County | 1 |
| Clay County | 5 |
| Cloud County | 3 |
| Coffey County | 48 |
| Cowley County | 2 |
| Crawford County | 5 |
| Dickinson County | 2 |
| Doniphan County | 3 |
| Douglas County | 49 |
| Edwards County | 2 |
| Ellis County | 8 |
| Finney County | 175 |
| Ford County | 544 |
| Franklin County | 13 |
| Geary County | 11 |
| Gove County | 1 |
| Grant County | 1 |
| Gray County | 4 |
| Greenwood County | 3 |
| Hamilton County | 2 |
| Harvey County | 6 |
| Haskell County | 7 |
| Jackson County | 2 |
| Jefferson County | 8 |



Updated 4/28/2020

| Jewell County | 4 |
|---------------------|-----|
| Johnson County | 446 |
| Kearny County | 12 |
| Kiowa County | 1 |
| Labette County | 21 |
| Leavenworth County | 183 |
| Linn County | 5 |
| Lyon County | 171 |
| Marion County | 5 |
| McPherson County | 20 |
| Meade County | 20 |
| Miami County | 5 |
| Mitchell County | 2 |
| Montgomery County | 16 |
| Morris County | 3 |
| Morton County | 3 |
| | 1 |
| Nemaha County | |
| Neosho County | 2 |
| Osage County | 5 |
| Osborne County | 2 |
| Ottawa County | 3 |
| Phillips County | 1 |
| Pottawatomie County | 9 |
| Pratt County | 1 |
| Reno County | 26 |
| Republic County | 4 |
| Rice County | 3 |
| Riley County | 46 |
| Rooks County | 6 |
| Saline County | 20 |
| Sedgwick County | 351 |
| Seward County | 422 |
| Shawnee County | 106 |
| Sheridan County | 2 |
| Sherman County | 3 |
| Smith County | 2 |
| Stafford County | 1 |
| Stanton County | 4 |
| Stevens County | 8 |
| Sumner County | 3 |
| Wabaunsee County | 15 |

Kansas

Department of Health
and Environment

Updated 4/28/2020

| Wilson County | 1 |
|------------------|-------|
| Woodson County | 5 |
| Wyandotte County | 583 |
| | 3,491 |



Updated 4/27/2020

- There were 3,328 cases from 75 counties* with 120 deaths reported as of 8 a.m.
- There have been 496 of 2,541 cases that have been hospitalized.
- There have been 23,839 negative tests conducted at KDHE and private labs.
- Age range is 0 years to 99 years (median 46 years)
- There have been 895 positive tests at KHEL and 2,433 at private labs.
- 1,638 cases are female and 1,670 are male and 20 unknown.

*Case in Scott County was determined to be a resident of Colorado, so Scott County no longer has a case, causing a drop from 76 counties to 75.

| County | Case Count |
|-------------------|------------|
| Atchison County | 9 |
| Barber County | 1 |
| Barton County | 9 |
| Bourbon County | 6 |
| Butler County | 14 |
| Chase County | 1 |
| Chautauqua County | 3 |
| Cherokee County | 7 |
| Clark County | 1 |
| Clay County | 4 |
| Cloud County | 3 |
| Coffey County | 48 |
| Cowley County | 2 |
| Crawford County | 5 |
| Dickinson County | 2 |
| Doniphan County | 3 |
| Douglas County | 48 |
| Edwards County | 2 |
| Ellis County | 8 |
| Finney County | 175 |
| Ford County | 516 |
| Franklin County | 12 |
| Geary County | 11 |
| Gove County | 1 |
| Grant County | 1 |
| Gray County | 3 |
| Greenwood County | 3 |
| Hamilton County | 2 |
| Harvey County | 6 |



Updated 4/27/2020

| Haskell County | 7 |
|---------------------|-----|
| Jackson County | 2 |
| Jefferson County | 8 |
| Jewell County | 4 |
| Johnson County | 440 |
| Kearny County | 12 |
| Kiowa County | 1 |
| Labette County | 21 |
| Leavenworth County | 184 |
| Linn County | 5 |
| Lyon County | 147 |
| Marion County | 5 |
| McPherson County | 20 |
| Meade County | 2 |
| Miami County | 5 |
| Mitchell County | 2 |
| Montgomery County | 16 |
| Morris County | 3 |
| Morton County | 3 |
| Neosho County | 2 |
| Osage County | 5 |
| Osborne County | 2 |
| Ottawa County | 3 |
| Phillips County | 1 |
| Pottawatomie County | 9 |
| Pratt County | 1 |
| Reno County | 26 |
| Republic County | 4 |
| Rice County | 3 |
| Riley County | 45 |
| Rooks County | 6 |
| Saline County | 19 |
| Sedgwick County | 339 |
| Seward County | 349 |
| Shawnee County | 105 |
| Sheridan County | 2 |
| Sherman County | 3 |
| Smith County | 2 |
| Stafford County | 1 |
| Stanton County | 4 |
| Stevens County | 7 |



Updated 4/27/2020

| Sumner County | 3 |
|------------------|-------|
| Wabaunsee County | 15 |
| Wilson County | 1 |
| Woodson County | 5 |
| Wyandotte County | 573 |
| | 3,328 |



Updated 4/26/2020

- There were 3,174 cases from 76 counties with 118 deaths reported as of 10 a.m.
- There have been 485 of 2,439 cases that have been hospitalized.
- There have been 23,053 negative tests conducted at KDHE and private labs.
- Age range is 0 years to 99 years (median 47 years)
- There have been 828 positive tests at KHEL and 2,344 at private labs.
- 1,559 cases are female and 1,593 are male and 22 unknown.

| County | Case Count |
|--------------------------|--------------|
| Atchison County | O Case Count |
| Barber County | 1 |
| Barton County | 9 |
| Bourbon County | 6 |
| Butler County | 13 |
| Chase County | 13 |
| • | 3 |
| Charatras County | 7 |
| Cherokee County | 1 |
| Clark County | 4 |
| Clay County Cloud County | 3 |
| • | + |
| Coffey County | 48 |
| Cowley County | 2 |
| Crawford County | 5 2 |
| Dickinson County | |
| Doniphan County | 3 |
| Douglas County | 48 |
| Edwards County | 1 |
| Ellis County | 8 |
| Finney County | 140 |
| Ford County | 459 |
| Franklin County | 12 |
| Geary County | 11 |
| Gove County | 1 |
| Grant County | 1 |
| Gray County | 2 |
| Greenwood County | 3 |
| Hamilton County | 5 |
| Harvey County | |
| Haskell County | 7 |
| Jackson County | 2 |



Updated 4/26/2020

| Jefferson County | 8 |
|---------------------|-------------|
| Jewell County | 4 |
| Johnson County | 430 |
| Kearny County | 10 |
| Kiowa County | 1 |
| Labette County | 21 |
| Leavenworth County | 172 |
| Linn County | 5 |
| Lyon County | 146 |
| Marion County | 5 |
| McPherson County | 20 |
| Meade County | 2 |
| Miami County | 5 |
| Mitchell County | 2 |
| Montgomery County | 16 |
| Morris County | 3 |
| Morton County | |
| Neosho County | 2 2 5 |
| Osage County | 5 |
| Osborne County | 2 |
| Ottawa County | 3 |
| Phillips County | 1 |
| Pottawatomie County | 9 |
| Pratt County | 1 |
| Reno County | 23 |
| Republic County | 4 |
| Rice County | 3 |
| Riley County | 44 |
| Rooks County | 6 |
| Saline County | 19 |
| Scott County | 1 |
| Sedgwick County | 338 |
| Seward County | 336 |
| Shawnee County | 101 |
| Sheridan County | 2 |
| Sherman County | 3 |
| Smith County | 2 |
| Stafford County | 1 |
| Stanton County | 4 |
| Stevens County | 6 |
| Sumner County | 3 |



Updated 4/26/2020

| Wabaunsee County | 13 |
|------------------|-------|
| Wilson County | 1 |
| Woodson County | 5 |
| Wyandotte County | 565 |
| | 3,174 |

Kansas
Department of Health
and Environment

Updated 4/25/2020

- There were 3,056 cases from 76 counties with 117 deaths reported as of 10 a.m.
- There have been 474 of 2,292 cases that have been hospitalized.
- There have been 22,143 negative tests conducted at KDHE and private labs.
- Age range is 0 years to 99 years (median 47 years)
- There have been 809 positive tests at KHEL and 2,247 at private labs.
- 1,502 cases are female and 1,532 are male and 22 unknown.

We also anticipate seeing an increase in the next several days for areas in Western Kansas due to the new testing strategies implemented. There may be delays with those county numbers being reflected in KDHE's total due to the additional time it's taking to enter the lab reports.

| County | Case Count |
|-------------------|------------|
| Atchison County | 8 |
| Barber County | 1 |
| Barton County | 9 |
| Bourbon County | 6 |
| Butler County | 13 |
| Chase County | 1 |
| Chautauqua County | 3 |
| Cherokee County | 7 |
| Clark County | 1 |
| Clay County | 4 |
| Cloud County | 3 |
| Coffey County | 48 |
| Cowley County | 1 |
| Crawford County | 4 |
| Dickinson County | 1 |
| Doniphan County | 3 |
| Douglas County | 48 |
| Edwards County | 1 |
| Ellis County | 8 |
| Finney County | 139 |
| Ford County | 419 |
| Franklin County | 12 |
| Geary County | 11 |
| Gove County | 1 |
| Grant County | 1 |
| Gray County | 2 |
| Greenwood County | 3 |
| Hamilton County | 2 |



Updated 4/25/2020

| Harvey County | 5 |
|--------------------|-----|
| Haskell County | 7 |
| Jackson County | 1 |
| Jefferson County | 8 |
| Jewell County | 4 |
| Johnson County | 423 |
| Kearny County | 10 |
| Kiowa County | 10 |
| Labette County | 21 |
| Leavenworth County | 167 |
| Linn County | 5 |
| Lyon County | 140 |
| Marion County | 5 |
| McPherson County | 20 |
| Meade County | 1 |
| Miami County | 5 |
| Mitchell County | 2 |
| | 14 |
| Montgomery County | |
| Morris County | 3 2 |
| Morton County | 2 |
| Neosho County | 5 |
| Osage County | 2 |
| Osborne County | |
| Ottawa County | 3 |
| Phillips County | |
| Prott County | 9 |
| Pratt County | |
| Reno County | 21 |
| Republic County | 4 |
| Rice County | 3 |
| Riley County | 43 |
| Rooks County | 5 |
| Saline County | 19 |
| Scott County | 1 |
| Sedgwick County | 334 |
| Seward County | 307 |
| Shawnee County | 100 |
| Sheridan County | 2 |
| Sherman County | 3 |
| Smith County | 2 |
| Stafford County | 1 |



Updated 4/25/2020

| Stanton County | 4 |
|------------------|-------|
| Stevens County | 6 |
| Sumner County | 3 |
| Wabaunsee County | 10 |
| Wilson County | 1 |
| Woodson County | 5 |
| Wyandotte County | 555 |
| _ | 3,056 |

Kansas

Department of Health
and Environment

Updated 4/24/2020

- There were 2,777 cases from 76 counties with 111 deaths reported as of 11 a.m.
- There have been 457 of 2,173 cases that have been hospitalized.
- There have been 20,806 negative tests conducted at KDHE and private labs.
- Age range is 0 years to 99 years (median 50 years)
- There have been 699 positive tests at KHEL and 2,078 at private labs.
- 1,377 cases are female and 1,387 are male and 13 unknown.

We also anticipate seeing an increase in the next several days for areas in Western Kansas due to the new testing strategies implemented. There may be delays with those county numbers being reflected in KDHE's total due to the additional time it's taking to enter the lab reports.

| County | Case Count |
|-------------------|------------|
| Atchison County | 8 |
| Barber County | 1 |
| Barton County | 9 |
| Bourbon County | 6 |
| Butler County | 13 |
| Chase County | 1 |
| Chautauqua County | 3 |
| Cherokee County | 7 |
| Clark County | 1 |
| Clay County | 4 |
| Cloud County | 3 |
| Coffey County | 48 |
| Cowley County | 1 |
| Crawford County | 4 |
| Dickinson County | 1 |
| Doniphan County | 3 |
| Douglas County | 46 |
| Edwards County | 1 |
| Ellis County | 8 |
| Finney County | 107 |
| Ford County | 350 |
| Franklin County | 12 |
| Geary County | 10 |
| Gove County | 1 |
| Grant County | 1 |
| Gray County | 2 |
| Greenwood County | 3 |
| Hamilton County | 1 |



Updated 4/24/2020

| Harvey County | 5 |
|---------------------|-----|
| Haskell County | 6 |
| Jackson County | 1 |
| Jefferson County | 8 |
| Jewell County | 4 |
| Johnson County | 417 |
| Kearny County | 10 |
| Kiowa County | 1 |
| Labette County | 21 |
| Leavenworth County | 154 |
| Linn County | 5 |
| Lyon County | 126 |
| Marion County | 5 |
| McPherson County | 20 |
| Meade County | 1 |
| Miami County | 4 |
| Mitchell County | 2 |
| Montgomery County | 13 |
| Morris County | 3 |
| Morton County | 2 |
| Neosho County | 2 |
| Osage County | 5 |
| Osborne County | 2 |
| Ottawa County | 3 |
| Phillips County | 1 |
| Pottawatomie County | 8 |
| Pratt County | 1 |
| Reno County | 16 |
| Republic County | 4 |
| Rice County | 2 |
| Riley County | 40 |
| Rooks County | 4 |
| Saline County | 18 |
| Scott County | 1 |
| Sedgwick County | 323 |
| Seward County | 232 |
| Shawnee County | 99 |
| Sheridan County | 2 |
| Sherman County | 3 |
| Smith County | 2 |
| Stafford County | 1 |



Updated 4/24/2020

| Stanton County | 4 |
|------------------|-------|
| Stevens County | 6 |
| Sumner County | 3 |
| Wabaunsee County | 6 |
| Wilson County | 1 |
| Woodson County | 5 |
| Wyandotte County | 520 |
| Total | 2,777 |



Updated 4/23/2020

- There were 2,482 cases from 74 counties with 112 deaths reported as of 9:45 a.m.
- There have been 442 of 2,007 cases that have been hospitalized.
- There have been 18,836 negative tests conducted at KDHE and private labs.
- Age range is 0 years to 99 years (median 50 years)
- There have been 569 positive tests at KHEL and 1,913 at private labs.
- 1,246 cases are female and 1,277 are male and 9 unknown.

We also anticipate seeing an increase in the next several days for areas in Western Kansas due to the new testing strategies implemented. There may be delays with those county numbers being reflected in KDHE's total due to the additional time it's taking to enter the lab reports.

| county | Case_Count |
|-------------------|------------|
| Atchison County | 8 |
| Barber County | 1 |
| Barton County | 9 |
| Bourbon County | 6 |
| Butler County | 13 |
| Chase County | 1 |
| Chautauqua County | 3 |
| Cherokee County | 7 |
| Clark County | 1 |
| Clay County | 3 |
| Cloud County | 3 |
| Coffey County | 48 |
| Cowley County | 1 |
| Crawford County | 4 |
| Dickinson County | 1 |
| Doniphan County | 3 |
| Douglas County | 44 |
| Edwards County | 1 |



Updated 4/23/2020

| Ellis County | 8 |
|--------------------|-----|
| Finney County | 87 |
| Ford County | 288 |
| Franklin County | 12 |
| Geary County | 10 |
| Gove County | 1 |
| Gray County | 1 |
| Greenwood County | 2 |
| Hamilton County | 1 |
| Harvey County | 5 |
| Haskell County | 6 |
| Jackson County | 1 |
| Jefferson County | 7 |
| Jewell County | 4 |
| Johnson County | 403 |
| Kearny County | 8 |
| Kiowa County | 1 |
| Labette County | 20 |
| Leavenworth County | 154 |
| Linn County | 5 |
| Lyon County | 105 |
| Marion County | 5 |
| McPherson County | 19 |
| Miami County | 4 |
| Mitchell County | 2 |
| Montgomery County | 13 |
| Morris County | 3 |
| Morton County | 2 |



Updated 4/23/2020

| Neosho County | 2 |
|---------------------|-----|
| Osage County | 5 |
| Osborne County | 2 |
| Ottawa County | 3 |
| Phillips County | 1 |
| Pottawatomie County | 7 |
| Pratt County | 1 |
| Reno County | 16 |
| Republic County | 4 |
| Rice County | 1 |
| Riley County | 33 |
| Rooks County | 4 |
| Saline County | 17 |
| Scott County | 1 |
| Sedgwick County | 314 |
| Seward County | 125 |
| Shawnee County | 98 |
| Sheridan County | 2 |
| Sherman County | 1 |
| Smith County | 2 |
| Stafford County | 1 |
| Stanton County | 3 |
| Stevens County | 6 |
| Sumner County | 3 |
| Wabaunsee County | 6 |
| Wilson County | 1 |
| Woodson County | 5 |
| Wyandotte County | 484 |



Updated 4/23/2020

| | 2,482 |
|--|-------|
|--|-------|

Kansas

Department of Health
and Environment

Updated 4/22/2020

- There were 2,211 cases from 70 counties with 110 deaths reported as of 11 a.m.
- There have been 432 of 1,816 cases that have been hospitalized.
- There have been 17,992 negative tests conducted at KDHE and private labs.
- Age range is 0 years to 99 years (median 50 years)
- There have been 496 positive tests at KHEL and 1,715 at private labs.
- 1,116 cases are female and 1,088 are male and 7 unknown.

Please note, there has been a significant increase today due to KDHE not receiving lab reports from a private lab, which affected Lyon County numbers, along with several other counties. We also anticipate seeing an increase in the next several days for areas in Western Kansas due to the new testing strategies implemented. There may be delays with those county numbers being reflected in KDHE's total due to the additional time it's taking to enter the lab reports.

| County | Case Count |
|-------------------|------------|
| Atchison County | 6 |
| Barber County | 1 |
| Barton County | 8 |
| Bourbon County | 6 |
| Butler County | 13 |
| Chase County | 1 |
| Chautauqua County | 3 |
| Cherokee County | 7 |
| Clay County | 3 |
| Cloud County | 3 |
| Coffey County | 47 |
| Cowley County | 1 |
| Crawford County | 4 |
| Dickinson County | 1 |
| Doniphan County | 3 |
| Douglas County | 43 |
| Edwards County | 1 |
| Ellis County | 8 |
| Finney County | 56 |
| Ford County | 208 |
| Franklin County | 12 |
| Geary County | 10 |
| Gove County | 1 |
| Greenwood County | 2 |
| Hamilton County | 1 |
| Harvey County | 5 |



Updated 4/22/2020

| Haskell County | 1 |
|---------------------|-----|
| Jackson County | 1 |
| Jefferson County | 6 |
| Jewell County | 4 |
| Johnson County | 396 |
| Kearny County | 4 |
| Labette County | 20 |
| Leavenworth County | 150 |
| Linn County | 5 |
| Lyon County | 92 |
| Marion County | 5 |
| McPherson County | 19 |
| Miami County | 4 |
| Mitchell County | 2 |
| Montgomery County | 13 |
| Morris County | 2 |
| Morton County | |
| Neosho County | 2 2 |
| Osage County | 5 |
| Osborne County | 2 |
| Ottawa County | 3 |
| Phillips County | 1 |
| Pottawatomie County | 6 |
| Pratt County | 1 |
| Reno County | 15 |
| Republic County | 4 |
| Riley County | 31 |
| Rooks County | 4 |
| Saline County | 17 |
| Scott County | 1 |
| Sedgwick County | 265 |
| Seward County | 84 |
| Shawnee County | 95 |
| Sheridan County | 1 |
| Sherman County | 1 |
| Smith County | 2 |
| Stafford County | 1 |
| Stanton County | 3 |
| Stevens County | 4 |
| Sumner County | 3 |
| Wabaunsee County | 3 |



Updated 4/22/2020

| Wilson County | 1 |
|------------------|-------|
| Woodson County | 5 |
| Wyandotte County | 471 |
| Total | 2,211 |



Updated 4/21//2020

- There were 2,025 cases from 69 counties with 107 deaths reported as of 11 a.m.
- There have been 419 of 1,684 cases that have been hospitalized.
- There have been 17,076 negative tests conducted at KDHE and private labs.
- Age range is 0 years to 99 years (median 51 years)
- There have been 456 positive tests at KHEL and 1,569 at private labs.
- 1,042 cases are female and 979 are male and 4 unknown.

^{*} Please note KDHE was not receiving lab reports from a private lab which has caused our numbers for Lyon County to be inconsistent with what Lyon County is reporting. This is being corrected and numbers should be consistent beginning April 22.

| County | Case Count |
|-------------------|------------|
| Atchison County | 6 |
| Barber County | 1 |
| Barton County | 8 |
| Bourbon County | 6 |
| Butler County | 12 |
| Chase County | 1 |
| Chautauqua County | 3 |
| Cherokee County | 7 |
| Clay County | 3 |
| Cloud County | 3 |
| Coffey County | 47 |
| Cowley County | 1 |
| Crawford County | 4 |
| Dickinson County | 1 |
| Doniphan County | 3 |
| Douglas County | 43 |
| Edwards County | 1 |
| Ellis County | 5 |
| Finney County | 41 |
| Ford County | 187 |
| Franklin County | 12 |
| Geary County | 10 |
| Gove County | 1 |
| Greenwood County | 2 |
| Hamilton County | 1 |
| Harvey County | 5 |



Updated 4/21//2020

| Haskell County | 1 |
|---------------------|-----|
| Jackson County | 1 |
| Jefferson County | 6 |
| Jewell County | 4 |
| Johnson County | 384 |
| Kearny County | 4 |
| Labette County | 20 |
| Leavenworth County | 136 |
| Linn County | 5 |
| Lyon County | 38* |
| Marion County | 5 |
| McPherson County | 19 |
| Miami County | 4 |
| Mitchell County | 2 |
| Montgomery County | 12 |
| Morris County | 2 |
| Morton County | 2 |
| Neosho County | 2 |
| Osage County | 4 |
| Osborne County | 2 |
| Ottawa County | 3 |
| Phillips County | 1 |
| Pottawatomie County | 6 |
| Pratt County | 1 |
| Reno County | 14 |
| Republic County | 4 |
| Riley County | 28 |
| Rooks County | 4 |
| Saline County | 17 |
| Scott County | 1 |
| Sedgwick County | 251 |
| Seward County | 80 |
| Shawnee County | 93 |
| Sherman County | 1 |
| Smith County | 2 |
| Stafford County | 1 |
| Stanton County | 3 |
| Stevens County | 4 |
| Sumner County | 3 |
| Wabaunsee County | 2 |
| Wilson County | 1 |



Updated 4/21//2020

| Woodson County | 5 |
|------------------|-------|
| Wyandotte County | 433 |
| | 2,025 |



Updated 4/20//2020

- There were 1,986 cases from 69 counties with 100 deaths reported as of 11 a.m.
- There have been 405 of 1,627 cases that have been hospitalized.
- There have been 16,775 negative tests conducted at KDHE and private labs.
- Age range is 0 years to 99 years (median 51 years)
- There have been 455 positive tests at KHEL and 1,531 at private labs.
- 1,025 cases are female and 956 are male and 5 unknown.

| County | Case Count |
|-------------------|------------|
| Atchison County | 6 |
| Barber County | 1 |
| Barton County | 6 |
| Bourbon County | 6 |
| Butler County | 12 |
| Chase County | 1 |
| Chautauqua County | 3 |
| Cherokee County | 7 |
| Clay County | 3 |
| Cloud County | 3 |
| Coffey County | 47 |
| Cowley County | 1 |
| Crawford County | 4 |
| Dickinson County | 1 |
| Doniphan County | 1 |
| Douglas County | 43 |
| Edwards County | 1 |
| Ellis County | 4 |
| Finney County | 38 |
| Ford County | 180 |
| Franklin County | 12 |
| Geary County | 10 |
| Gove County | 1 |
| Greenwood County | 2 |
| Hamilton County | 1 |
| Harvey County | 5 |
| Haskell County | 1 |
| Jackson County | 1 |
| Jefferson County | 6 |
| Jewell County | 4 |
| Johnson County | 377 |



Updated 4/20//2020

| Kearny County | 2 |
|---------------------|-------|
| Labette County | 20 |
| Leavenworth County | 135 |
| Linn County | 5 |
| Lyon County | 39 |
| Marion County | 5 |
| McPherson County | 17 |
| Miami County | 4 |
| Mitchell County | 2 |
| Montgomery County | 12 |
| Morris County | 2 |
| Morton County | 2 |
| Neosho County | 2 |
| Osage County | 4 |
| Osborne County | 2 |
| Ottawa County | 3 |
| Phillips County | 1 |
| Pottawatomie County | 6 |
| Pratt County | 1 |
| Reno County | 14 |
| Republic County | 4 |
| Riley County | 26 |
| Rooks County | 4 |
| Saline County | 17 |
| Scott County | 1 |
| Sedgwick County | 248 |
| Seward County | 79 |
| Shawnee County | 92 |
| Sherman County | 1 |
| Smith County | 2 |
| Stafford County | 1 |
| Stanton County | 3 |
| Stevens County | 4 |
| Sumner County | 3 |
| Wabaunsee County | 2 |
| Wilson County | 1 |
| Woodson County | 5 |
| Wyandotte County | 427 |
| Total | 1,986 |

Kansas
Department of Health
and Environment

Updated 4/19//2020

- There were 1,849 cases from 68 counties with 92 deaths reported as of 11 a.m.
- There have been 390 of 1,531 cases that have been hospitalized.
- There have been 16,280 negative tests conducted at KDHE and private labs.
- Age range is 0 years to 99 years (median 51 years)
- There have been 441 positive tests at KHEL and 1,408 at private labs.
- 971 cases are female and 875 are male and 3 unknown.

| County | Case Count |
|-------------------|------------|
| Atchison County | 5 |
| Barber County | 1 |
| Barton County | 6 |
| Bourbon County | 6 |
| Butler County | 12 |
| Chase County | 1 |
| Chautauqua County | 3 |
| Cherokee County | 7 |
| Clay County | 3 |
| Cloud County | 3 |
| Coffey County | 47 |
| Cowley County | 1 |
| Crawford County | 4 |
| Dickinson County | 1 |
| Doniphan County | 1 |
| Douglas County | 43 |
| Ellis County | 4 |
| Finney County | 35 |
| Ford County | 127 |
| Franklin County | 12 |
| Geary County | 10 |
| Gove County | 1 |
| Gray County | 1 |
| Greenwood County | 2 |
| Hamilton County | 1 |
| Harvey County | 5 |
| Jackson County | 1 |
| Jefferson County | 5 |
| Jewell County | 4 |
| Johnson County | 372 |
| Kearny County | 1 |
| Labette County | 20 |



Updated 4/19//2020

| Leavenworth County | 128 |
|---------------------|-------|
| Linn County | 5 |
| Lyon County | 38 |
| Marion County | 5 |
| McPherson County | 16 |
| Miami County | 4 |
| Mitchell County | 2 |
| Montgomery County | 12 |
| Morris County | 2 |
| Morton County | 2 |
| Neosho County | 2 |
| Osage County | 4 |
| Osborne County | 2 |
| Ottawa County | 3 |
| Phillips County | 1 |
| Pottawatomie County | 6 |
| Pratt County | 1 |
| Reno County | 13 |
| Republic County | 4 |
| Riley County | 26 |
| Rooks County | 4 |
| Saline County | 15 |
| Scott County | 1 |
| Sedgwick County | 234 |
| Seward County | 47 |
| Shawnee County | 90 |
| Sherman County | 1 |
| Smith County | 2 |
| Stafford County | 1 |
| Stanton County | 3 |
| Stevens County | 3 |
| Sumner County | 3 |
| Wabaunsee County | 1 |
| Wilson County | 1 |
| Woodson County | 5 |
| Wyandotte County | 417 |
| Total | 1,849 |



Updated 4/18//2020

- There were 1,790 cases from 66 counties with 86 deaths reported as of 11 a.m.
- There have been 383 of 1,472 cases that have been hospitalized.
- There have been 15,886 negative tests conducted at KDHE and private labs.
- Age range is 0 years to 99 years (median 52 years)
- There have been 422 positive tests at KHEL and 1,368 at private labs.
- 944 cases are female and 839 are male and 7 unknown.

| Country | Case Count |
|------------------------|------------|
| County Atchison County | |
| • | 4 |
| Barber County | 1 |
| Barton County | 5 |
| Bourbon County | 6 |
| Butler County | 12 |
| Chase County | 1 |
| Chautauqua County | 3 |
| Cherokee County | 7 |
| Clay County | 2 |
| Cloud County | 3 |
| Coffey County | 46 |
| Cowley County | 1 |
| Crawford County | 4 |
| Dickinson County | 1 |
| Doniphan County | 1 |
| Douglas County | 43 |
| Ellis County | 4 |
| Finney County | 30 |
| Ford County | 107 |
| Franklin County | 12 |
| Geary County | 10 |
| Gove County | 1 |
| Greenwood County | 2 |
| Hamilton County | 1 |
| Harvey County | 5 |
| Jackson County | 1 |
| Jefferson County | 5 |
| Jewell County | 3 |
| Johnson County | 369 |
| Labette County | 20 |
| Leavenworth County | 123 |
| Linn County | 5 |
| Lim County | <u> </u> |



Updated 4/18//2020

| Lyon County | 39 |
|---------------------|-------|
| Marion County | 5 |
| McPherson County | 15 |
| Miami County | 4 |
| Mitchell County | 2 |
| Montgomery County | 12 |
| Morris County | 2 |
| Morton County | 2 |
| Neosho County | 2 |
| Osage County | 4 |
| Osborne County | 2 |
| Ottawa County | 3 |
| Phillips County | 1 |
| Pottawatomie County | 6 |
| Pratt County | 1 |
| Reno County | 13 |
| Republic County | 4 |
| Riley County | 26 |
| Rooks County | 4 |
| Saline County | 15 |
| Scott County | 1 |
| Sedgwick County | 232 |
| Seward County | 35 |
| Shawnee County | 90 |
| Sherman County | 1 |
| Smith County | 2 |
| Stafford County | 1 |
| Stanton County | 3 |
| Stevens County | 3 |
| Sumner County | 3 |
| Wabaunsee County | 1 |
| Wilson County | 1 |
| Woodson County | 5 |
| Wyandotte County | 412 |
| Total | 1,790 |

Kansas

Department of Health
and Environment

Updated 4/17//2020

- There were 1,705 cases from 66 counties with 84 deaths reported as of 11 a.m.
- There have been 375 of 1,377 cases that have been hospitalized.
- There have been 15,196 negative tests conducted at KDHE and private labs.
- Age range is 0 years to 99 years (median 52 years)
- There have been 398 positive tests at KHEL and 1,307 at private labs.
- 901 cases are female and 794 are male and 10 unknown.

| Country | Casa Caunt |
|--------------------|------------|
| County | Case Count |
| Atchison County | 4 |
| Barber County | 1 |
| Barton County | 5 |
| Bourbon County | 7 |
| Butler County | 11 |
| Chase County | 1 |
| Chautauqua County | 3 |
| Cherokee County | 7 |
| Clay County | 2 |
| Cloud County | 3 |
| Coffey County | 45 |
| Cowley County | 1 |
| Crawford County | 4 |
| Dickinson County | 1 |
| Doniphan County | 1 |
| Douglas County | 42 |
| Ellis County | 4 |
| Finney County | 25 |
| Ford County | 84 |
| Franklin County | 12 |
| Geary County | 10 |
| Gove County | 1 |
| Greenwood County | 1 |
| Hamilton County | 1 |
| Harvey County | 5 |
| Jackson County | 1 |
| Jefferson County | 6 |
| Jewell County | 3 |
| Johnson County | 358 |
| Labette County | 20 |
| Leavenworth County | 115 |
| Linn County | 5 |
| Lim County | 1 |



Updated 4/17//2020

| Lyon County | 37 |
|---------------------|-------|
| Marion County | 5 |
| McPherson County | 15 |
| Miami County | 4 |
| Mitchell County | 2 |
| Montgomery County | 12 |
| Morris County | 2 |
| Morton County | 2 |
| Neosho County | 2 |
| Osage County | 4 |
| Osborne County | 2 |
| Ottawa County | 3 |
| Phillips County | 1 |
| Pottawatomie County | 5 |
| Pratt County | 1 |
| Reno County | 13 |
| Republic County | 4 |
| Riley County | 26 |
| Rooks County | 3 |
| Saline County | 15 |
| Scott County | 1 |
| Sedgwick County | 226 |
| Seward County | 24 |
| Shawnee County | 88 |
| Sherman County | 1 |
| Smith County | 2 |
| Stafford County | 1 |
| Stanton County | 3 |
| Stevens County | 3 |
| Sumner County | 3 |
| Wabaunsee County | 1 |
| Wilson County | 1 |
| Woodson County | 4 |
| Wyandotte County | 400 |
| Total | 1,705 |



Updated 4/16//2020

- There were 1,588 cases from 63 counties with 80 deaths reported as of 11 a.m.
- There have been 359 of 1,288 cases that have been hospitalized.
- There have been 14,534 negative tests conducted at KDHE and private labs.
- Age range is 0 years to 99 years (median 52 years)
- There have been 383 positive tests at KHEL and 1,205 at private labs.
- 847 cases are female and 736 are male and 5 unknown.

| County | Case Count |
|--------------------|------------|
| Atchison County | 3 |
| Barber County | 1 |
| Barton County | 5 |
| Bourbon County | 7 |
| Butler County | 10 |
| Chautauqua County | 3 |
| Cherokee County | 7 |
| Clay County | 1 |
| Cloud County | 3 |
| Coffey County | 45 |
| Cowley County | 1 |
| Crawford County | 4 |
| Dickinson County | 1 |
| Doniphan County | 1 |
| Douglas County | 42 |
| Ellis County | 4 |
| Finney County | 19 |
| Ford County | 51 |
| Franklin County | 12 |
| Geary County | 10 |
| Gove County | 1 |
| Greenwood County | 1 |
| Hamilton County | 1 |
| Harvey County | 5 |
| Jackson County | 1 |
| Jefferson County | 5 |
| Jewell County | 3 |
| Johnson County | 343 |
| Labette County | 20 |
| Leavenworth County | 114 |
| Linn County | 5 |
| Lyon County | 37 |
| Marion County | 5 |



Updated 4/16//2020

| McPherson County | 15 |
|---------------------|-------|
| Miami County | 4 |
| Mitchell County | 2 |
| Montgomery County | 11 |
| Morris County | 2 |
| Morton County | 2 |
| Neosho County | 2 |
| Osage County | 4 |
| Osborne County | 2 |
| Ottawa County | 3 |
| Phillips County | 1 |
| Pottawatomie County | 5 |
| Pratt County | 1 |
| Reno County | 13 |
| Republic County | 4 |
| Riley County | 24 |
| Rooks County | 3 |
| Saline County | 15 |
| Scott County | 1 |
| Sedgwick County | 217 |
| Seward County | 10 |
| Shawnee County | 82 |
| Smith County | 1 |
| Stafford County | 1 |
| Stanton County | 2 |
| Stevens County | 3 |
| Sumner County | 3 |
| Wabaunsee County | 1 |
| Woodson County | 4 |
| Wyandotte County | 379 |
| Total | 1,588 |



Updated 4/15/2020

- There were 1,494 cases from 63 counties with 76 deaths reported as of 10:30 a.m.
- There have been 342 of 1,201 cases that have been hospitalized.
- There have been 13,174 negative tests conducted at KDHE and private labs.
- Age range is 0 years to 99 years (median 53 years)
- There have been 356 tests at KHEL and 1,138 at private labs.
- 810 cases are female and 683 are male and 1 unknown.

| Country | Casa Carret |
|------------------------|-------------|
| County Atchison County | Case Count |
| - | 3 |
| Barber County | 1 |
| Barton County | 5 |
| Bourbon County | 7 |
| Butler County | 10 |
| Chautauqua County | 3 |
| Cherokee County | 7 |
| Clay County | 1 |
| Cloud County | 3 |
| Coffey County | 45 |
| Cowley County | 1 |
| Crawford County | 4 |
| Dickinson County | 1 |
| Doniphan County | 1 |
| Douglas County | 41 |
| Ellis County | 4 |
| Finney County | 17 |
| Ford County | 32 |
| Franklin County | 12 |
| Geary County | 10 |
| Gove County | 1 |
| Greenwood County | 1 |
| Hamilton County | 1 |
| Harvey County | 5 |
| Jackson County | 1 |
| Jefferson County | 5 |
| Jewell County | 3 |
| Johnson County | 334 |
| Labette County | 20 |
| Leavenworth County | 93 |
| Linn County | 5 |
| Lyon County | 32 |



Updated 4/15/2020

| Marion County | 5 |
|---------------------|-------|
| McPherson County | 14 |
| Miami County | 4 |
| Mitchell County | 2 |
| Montgomery County | 11 |
| Morris County | 2 |
| Morton County | 1 |
| Neosho County | 2 |
| Osage County | 4 |
| Osborne County | 2 |
| Ottawa County | 3 |
| Phillips County | 1 |
| Pottawatomie County | 5 |
| Pratt County | 1 |
| Reno County | 13 |
| Republic County | 4 |
| Riley County | 22 |
| Rooks County | 2 |
| Saline County | 13 |
| Scott County | 1 |
| Sedgwick County | 209 |
| Seward County | 7 |
| Shawnee County | 81 |
| Smith County | 1 |
| Stafford County | 1 |
| Stanton County | 2 |
| Stevens County | 2 |
| Sumner County | 2 |
| Wabaunsee County | 1 |
| Woodson County | 4 |
| Wyandotte County | 363 |
| Total | 1,494 |



Updated 4/14/2020

- There were 1,426 cases from 62 counties with 69 deaths reported as of 11 a.m.
- There have been 327 of 1,145 cases that have been hospitalized.
- There have been 12,721 negative tests conducted at KDHE and private labs.
- Age range is 0 years to 99 years (median 53 years)
- There have been 334 tests at KHEL and 1,092 at private labs.
- 772 cases are female and 648 are male and 6 unknown.

| Country | Casa Carret |
|------------------------|-------------|
| County Atchison County | Case Count |
| • | 3 |
| Barber County | 1 |
| Barton County | 4 |
| Bourbon County | 7 |
| Butler County | 9 |
| Chautauqua County | 3 |
| Cherokee County | 6 |
| Clay County | 1 |
| Cloud County | 3 |
| Coffey County | 41 |
| Cowley County | 1 |
| Crawford County | 4 |
| Dickinson County | 1 |
| Doniphan County | 1 |
| Douglas County | 40 |
| Ellis County | 4 |
| Finney County | 16 |
| Ford County | 17 |
| Franklin County | 12 |
| Geary County | 10 |
| Gove County | 1 |
| Greenwood County | 1 |
| Hamilton County | 1 |
| Harvey County | 5 |
| Jackson County | 1 |
| Jefferson County | 5 |
| Jewell County | 3 |
| Johnson County | 323 |
| Labette County | 19 |
| Leavenworth County | 90 |
| Linn County | 5 |
| Lyon County | 31 |



Updated 4/14/2020

| Marion County | 5 |
|---------------------|-------|
| McPherson County | 14 |
| Miami County | 4 |
| Mitchell County | 2 |
| Montgomery County | 11 |
| Morris County | 2 |
| Morton County | 1 |
| Neosho County | 2 |
| Osage County | 4 |
| Osborne County | 2 |
| Ottawa County | 3 |
| Phillips County | 1 |
| Pottawatomie County | 5 |
| Pratt County | 1 |
| Reno County | 13 |
| Republic County | 4 |
| Riley County | 21 |
| Rooks County | 2 |
| Saline County | 13 |
| Scott County | 1 |
| Sedgwick County | 205 |
| Seward County | 6 |
| Shawnee County | 79 |
| Stafford County | 1 |
| Stanton County | 2 |
| Stevens County | 2 |
| Sumner County | 2 |
| Wabaunsee County | 1 |
| Woodson County | 3 |
| Wyandotte County | 345 |
| Total | 1,426 |



Updated 4/13/2020

- There were 1,376 cases from 61 counties with 62 deaths reported as of 11 a.m.
- There have been 309 of 1,079 cases that have been hospitalized.
- There have been 12,488 negative tests conducted at KDHE and private labs.
- Age range is 0 years to 99 years (median 54 years)
- There have been 317 tests at KHEL and 1,059 at private labs.
- 741 cases are female and 629 are male and 6 unknown.

| County | Case Count |
|--------------------|------------|
| Atchison County | 3 |
| Barber County | 1 |
| Barton County | 4 |
| Bourbon County | 7 |
| Butler County | 9 |
| Chautauqua County | 3 |
| Cherokee County | 6 |
| Clay County | 1 |
| Cloud County | 3 |
| Coffey County | 40 |
| Cowley County | 1 |
| Crawford County | 4 |
| Doniphan County | 1 |
| Douglas County | 40 |
| Ellis County | 1 |
| Finney County | 16 |
| Ford County | 16 |
| Franklin County | 12 |
| Geary County | 8 |
| Gove County | 1 |
| Greenwood County | 1 |
| Hamilton County | 1 |
| Harvey County | 4 |
| Jackson County | 1 |
| Jefferson County | 5 |
| Jewell County | 3 |
| Johnson County | 309 |
| Labette County | 18 |
| Leavenworth County | 87 |
| Linn County | 5 |
| Lyon County | 29 |
| Marion County | 4 |



Updated 4/13/2020

| McPherson County | 13 |
|---------------------|-------|
| Miami County | 3 |
| Mitchell County | 2 |
| Montgomery County | 11 |
| Morris County | 2 |
| Morton County | 1 |
| Neosho County | 2 |
| Osage County | 4 |
| Osborne County | 2 |
| Ottawa County | 3 |
| Phillips County | 1 |
| Pottawatomie County | 5 |
| Pratt County | 1 |
| Reno County | 12 |
| Republic County | 4 |
| Riley County | 21 |
| Rooks County | 2 |
| Saline County | 10 |
| Scott County | 1 |
| Sedgwick County | 200 |
| Seward County | 6 |
| Shawnee County | 78 |
| Stafford County | 1 |
| Stanton County | 2 |
| Stevens County | 2 |
| Sumner County | 2 |
| Wabaunsee County | 1 |
| Woodson County | 3 |
| Wyandotte County | 337 |
| Total | 1,376 |



Updated 4/12/2020

- There were 1,337 cases from 63 counties with 56 deaths reported as of 11 a.m.
- There have been 298 of 1,033 cases that have been hospitalized.
- There have been 11,916 negative tests conducted at KDHE and private labs.
- Age range is 0 years to 99 years (median 55 years)
- There have been 310 tests at KHEL and 1,027 at private labs.
- 722 cases are female and 611 are male and 4 unknown.

| County | Case Count |
|--------------------|------------|
| Anderson County | 1 |
| Atchison County | 3 |
| Barber County | 1 |
| Barton County | 4 |
| Bourbon County | 7 |
| Butler County | 8 |
| Chautauqua County | 3 |
| Cherokee County | 6 |
| Clay County | 1 |
| Cloud County | 3 |
| Coffey County | 38 |
| Cowley County | 1 |
| Crawford County | 4 |
| Doniphan County | 1 |
| Douglas County | 39 |
| Ellis County | 1 |
| Finney County | 15 |
| Ford County | 13 |
| Franklin County | 11 |
| Geary County | 5 |
| Gove County | 1 |
| Greenwood County | 1 |
| Hamilton County | 1 |
| Harvey County | 4 |
| Jackson County | 1 |
| Jefferson County | 5 |
| Jewell County | 3 |
| Johnson County | 304 |
| Kearny County | 1 |
| Labette County | 18 |
| Leavenworth County | 85 |
| Linn County | 5 |
| Lyon County | 27 |



Updated 4/12/2020

| Marion County | 3 |
|---------------------|-------|
| McPherson County | 13 |
| Miami County | 3 |
| Mitchell County | 2 |
| Montgomery County | 11 |
| Morris County | 2 |
| Morton County | 1 |
| Neosho County | 2 |
| Osage County | 4 |
| Osborne County | 2 |
| Ottawa County | 3 |
| Phillips County | 1 |
| Pottawatomie County | 5 |
| Pratt County | 1 |
| Reno County | 10 |
| Republic County | 4 |
| Riley County | 20 |
| Rooks County | 2 |
| Saline County | 9 |
| Scott County | 1 |
| Sedgwick County | 196 |
| Seward County | 5 |
| Shawnee County | 74 |
| Stafford County | 1 |
| Stanton County | 1 |
| Stevens County | 2 |
| Sumner County | 2 |
| Wabaunsee County | 1 |
| Woodson County | 3 |
| Wyandotte County | 332 |
| Totals | 1,337 |



Updated 4/11/2020

- There were 1,268 cases from 61 counties with 55 deaths reported as of 11 a.m.
- There have been 293 of 987 cases that have been hospitalized.
- There have been 11,075 negative tests conducted at KDHE and private labs.
- Age range is 0 years to 99 years (median 54 years)
- There have been 290 tests at KHEL and 978 at private labs.
- 683 cases are female and 581 are male and 2 unknown and 2 are not reported.

| County | Case Count |
|--------------------|------------|
| Anderson County | 1 |
| Atchison County | 3 |
| Barber County | 1 |
| Barton County | 4 |
| Bourbon County | 7 |
| Butler County | 8 |
| Chautauqua County | 3 |
| Cherokee County | 6 |
| Clay County | 1 |
| Cloud County | 3 |
| Coffey County | 38 |
| Cowley County | 1 |
| Crawford County | 4 |
| Doniphan County | 1 |
| Douglas County | 39 |
| Ellis County | 1 |
| Finney County | 15 |
| Ford County | 5 |
| Franklin County | 11 |
| Geary County | 5 |
| Gove County | 1 |
| Greenwood County | 1 |
| Hamilton County | 1 |
| Harvey County | 4 |
| Jackson County | 1 |
| Jefferson County | 5 |
| Jewell County | 2 |
| Johnson County | 283 |
| Labette County | 16 |
| Leavenworth County | 75 |
| Linn County | 5 |
| Lyon County | 26 |
| Marion County | 3 |



Updated 4/11/2020

| McPherson County | 13 |
|---------------------|-------|
| Miami County | 3 |
| Mitchell County | 2 |
| Montgomery County | 14 |
| Morris County | 2 |
| Morton County | 1 |
| Neosho County | 2 |
| Osage County | 3 |
| Osborne County | 2 |
| Ottawa County | 3 |
| Phillips County | 1 |
| Pottawatomie County | 5 |
| Pratt County | 1 |
| Reno County | 10 |
| Republic County | 4 |
| Riley County | 20 |
| Rooks County | 2 |
| Saline County | 8 |
| Scott County | 1 |
| Sedgwick County | 191 |
| Seward County | 3 |
| Shawnee County | 73 |
| Stafford County | 1 |
| Stevens County | 2 |
| Sumner County | 2 |
| Wabaunsee County | 1 |
| Woodson County | 3 |
| Wyandotte County | 315 |
| Totals | 1,268 |



Updated 4/10/2020

- There were 1,166 cases from 57 counties with 50 deaths reported as of 9 a.m.
- There have been 274 of 902 cases that have been hospitalized.
- There have been 10,248 negative tests conducted at KDHE and private labs.
- Age range is 0 years to 99 years (median 55 years)
- There have been 269 tests at KHEL and 897 at private labs.
- 620 cases are female and 543 are male and 3 unknown.

| County | Case Count |
|--------------------|------------|
| Atchison County | 2 |
| Barber County | 1 |
| Barton County | 4 |
| Bourbon County | 7 |
| Butler County | 8 |
| Chautauqua County | 3 |
| Cherokee County | 5 |
| Clay County | 1 |
| Cloud County | 3 |
| Coffey County | 37 |
| Cowley County | 1 |
| Crawford County | 4 |
| Doniphan County | 1 |
| Douglas County | 39 |
| Finney County | 12 |
| Ford County | 3 |
| Franklin County | 10 |
| Geary County | 5 |
| Gove County | 1 |
| Greenwood County | 1 |
| Harvey County | 4 |
| Jackson County | 1 |
| Jefferson County | 5 |
| Jewell County | 2 |
| Johnson County | 262 |
| Labette County | 14 |
| Leavenworth County | 66 |
| Linn County | 5 |
| Lyon County | 26 |
| Marion County | 3 |
| McPherson County | 13 |
| Miami County | 3 |
| Mitchell County | 2 |



Updated 4/10/2020

| Montgomery County | 12 |
|---------------------|-------|
| Morris County | 2 |
| Morton County | 1 |
| Neosho County | 1 |
| Osage County | 3 |
| Osborne County | 2 |
| Ottawa County | 3 |
| Pottawatomie County | 5 |
| Pratt County | 1 |
| Reno County | 10 |
| Republic County | 4 |
| Riley County | 20 |
| Rooks County | 2 |
| Saline County | 8 |
| Scott County | 2 |
| Sedgwick County | 172 |
| Seward County | 3 |
| Shawnee County | 57 |
| Stafford County | 1 |
| Stevens County | 1 |
| Sumner County | 2 |
| Wabaunsee County | 1 |
| Woodson County | 3 |
| Wyandotte County | 296 |
| Totals | 1,166 |

Kansas

Department of Health
and Environment

Updated 4/9/2020

- There were 1,106 cases from 57 counties with 42 deaths reported as of 11 a.m.
- There have been 263 of 847 cases that have been hospitalized.
- There have been 9,669 negative tests conducted at KDHE and private labs.
- Age range is 0 years to 99 years (median 55 years)
- There have been 262 tests at KHEL and 844 at private labs.
- 587 cases are female and 518 are male and 1 unknown.

| County | Case Count |
|--------------------|------------|
| Atchison County | 2 |
| Barber County | 1 |
| Barton County | 4 |
| Bourbon County | 7 |
| Butler County | 8 |
| Chautauqua County | 3 |
| Cherokee County | 5 |
| Clay County | 1 |
| Cloud County | 3 |
| Coffey County | 36 |
| Cowley County | 1 |
| Crawford County | 4 |
| Doniphan County | 1 |
| Douglas County | 38 |
| Finney County | 12 |
| Ford County | 2 |
| Franklin County | 10 |
| Geary County | 5 |
| Gove County | 1 |
| Greenwood County | 1 |
| Harvey County | 4 |
| Jackson County | 1 |
| Jefferson County | 5 |
| Jewell County | 2 |
| Johnson County | 252 |
| Labette County | 11 |
| Leavenworth County | 61 |
| Linn County | 5 |
| Lyon County | 26 |
| Marion County | 3 |
| McPherson County | 13 |
| Miami County | 3 |
| Mitchell County | 2 |



Updated 4/9/2020

| Montgomery County | 11 |
|---------------------|-------|
| Morris County | 2 |
| Morton County | 1 |
| Neosho County | 1 |
| Osage County | 3 |
| Osborne County | 2 |
| Ottawa County | 3 |
| Pottawatomie County | 5 |
| Pratt County | 1 |
| Reno County | 10 |
| Republic County | 3 |
| Riley County | 20 |
| Rooks County | 2 |
| Saline County | 8 |
| Scott County | 1 |
| Sedgwick County | 161 |
| Seward County | 3 |
| Shawnee County | 56 |
| Stafford County | 1 |
| Stevens County | 1 |
| Sumner County | 2 |
| Wabaunsee County | 1 |
| Woodson County | 3 |
| Wyandotte County | 272 |
| Total | 1,106 |



Updated 4/8/2020

- There were 1,046 cases from 57 counties with 38 deaths reported as of 2 p.m.
- There have been 248 of 523 cases that have been hospitalized.
- There have been 9,137 negative tests conducted at KDHE and private labs.
- Age range is 0 years to 99 years (median 55 years)
- There have been 251 tests at KHEL and 795 at private labs.
- 553 cases are female and 490 are male and 3 unknown.

| Barber County Barton County Bourbon County Butler County Chautauqua County Cherokee County Clay County Cloud County Cowley County Crawford County Doniphan County Tord County Franklin County Geary County Geary County Greenwood County Harvey County Jackson County Jefferson County Jewell County Labette County Labette County Lyon County Marion County Marion County Marion County A Bourbon County A Cherokee County 1 Clay County 1 Clay County 1 Crawford County 1 A Bourbon County 1 County Leavenworth County Lyon County McPherson County McPherson County 1 Miami County 2 McPherson County 1 Miami County 2 McPherson County 1 Miami County 2 Marion County 1 Miami County 2 Marion County 1 Miami County 2 | | T |
|--|-----------------|----|
| Barton County Bourbon County 7 Butler County 8 Chautauqua County 5 Clay County 1 Cloud County 3 Coffey County 1 Crawford County 1 Doniphan County 1 Douglas County 1 Ford County 1 Geary County 1 Greenwood County 1 Greenwood County 1 Jefferson County 1 Jefferson County 1 Jewell County 1 Labette County 2 Linn County 1 Lyon County 3 McPherson County 3 Batton Tounty 1 Bourd And And And And And And And And And An | Atchison County | 2 |
| Bourbon County Butler County Chautauqua County Cherokee County Clay County Cloud County Coffey County Cowley County Crawford County Doniphan County Doniphan County Teranklin County Toranklin Co | | |
| Butler County Chautauqua County Cherokee County Clay County Cloud County Coffey County Cowley County Crawford County Doniphan County Douglas County Finney County Franklin County Geary County Gove County Greenwood County Harvey County Jefferson County Jewell County Jewell County Labette County Labette County Ly County Sy Lyon County Marion County Mari | | |
| Chautauqua County Cherokee County Clay County Cloud County 3 Coffey County 35 Cowley County 1 Crawford County 4 Doniphan County 1 Douglas County 5 Finney County 1 Ford County 4 Gove County 1 Greenwood County 1 Harvey County 1 Jackson County 1 Jefferson County 1 Jewell County 2 Johnson County 1 Labette County 2 Leavenworth County 5 Lyon County 1 Marion County 3 McPherson County 1 Miami County 2 Marion County 3 McPherson County 1 Miami County 2 Marion County 3 McPherson County 1 Miami County 2 Marion County 1 Miami County 2 Marion County 1 Miami County 2 Marion County 3 McPherson County 1 Miami County 2 Marion County 2 Marion County 3 McPherson County 4 Marion County | = | |
| Cherokee County Clay County 1 Cloud County 3 Coffey County 35 Cowley County 1 Crawford County 4 Doniphan County 1 Douglas County 1 Ford County 1 Ford County 4 Gove County 1 Greenwood County 1 Harvey County 1 Jefferson County 1 Jefferson County 2 Johnson County 1 Labette County 2 Linn County 5 Lyon County 3 McPherson County 1 Miami County 1 Cloud County 1 A A A B B B B B B Clay County A A B B B B B B B B B B B | , | |
| Clay County Cloud County 3 Coffey County 35 Cowley County 1 Crawford County 4 Doniphan County 1 Douglas County 38 Finney County 11 Ford County 2 Franklin County 4 Gove County 1 Greenwood County 1 Harvey County 1 Jefferson County 1 Jefferson County 2 Johnson County 1 Labette County 2 Leavenworth County 5 Lyon County 3 McPherson County 1 Miami County 2 Masson County 3 McPherson County 1 Miami County 2 Masson County 3 McPherson County 1 Miami County 2 Masson County 3 McPherson County 1 Miami County 2 Masson County 1 Miami County 2 Masson County 1 Miami County 2 Masson County 3 McPherson County 1 Miami County 2 Masson County 2 Masson County 1 Miami County 2 Masson County 2 Masson County 3 McPherson County 3 McPherson County 4 Miami County 2 Masson County 2 Masson County 3 Masson County 4 Miami County 2 Masson County 4 Miami County 2 Masson County 2 Masson County 2 Masson County 3 Masson County 4 Masson County 4 Miami County 2 Masson County 4 Miami County 2 Masson County 4 Miami County 2 Masson County 4 Miami County 4 | | |
| Cloud County 35 Coffey County 35 Cowley County 4 Doniphan County 1 Douglas County 38 Finney County 11 Ford County 2 Franklin County 10 Geary County 1 Greenwood County 1 Harvey County 1 Jackson County 1 Jefferson County 5 Jewell County 2 Johnson County 2 Labette County 9 Leavenworth County 5 Lyon County 3 McPherson County 3 McPherson County 11 Miami County 2 Marion County 3 | Cherokee County | |
| Coffey County Cowley County 1 Crawford County Doniphan County 1 Douglas County 38 Finney County 11 Ford County 2 Franklin County 4 Gove County 1 Greenwood County 1 Harvey County 4 Jackson County 1 Jefferson County 2 Johnson County 1 Labette County 2 Labette County 5 Lyon County 5 Lyon County 1 Marnin County 3 McPherson County 1 Miami County 2 Marion County 2 Marion County 3 McPherson County 1 Miami County 2 Marion County 2 Marion County 2 Marion County 3 McPherson County 1 Miami County 2 Marion County 2 Marion County 3 McPherson County 4 Marion County 1 Miami County 2 Marion County 2 Marion County 3 McPherson County 4 Miami County 2 Marion County 2 Marion County 2 Marion County 3 McPherson County 4 Marion County 2 Marion County 2 Marion County 3 McPherson County 4 Marion County 2 Marion County 2 Marion County 3 McPherson County 4 Marion County 2 Marion County 2 Marion County 3 McPherson County 4 Marion County 2 Marion County 4 Marion County 2 Marion County 4 Marion C | Clay County | 1 |
| Cowley County Crawford County Doniphan County Douglas County Sinney County Finney County Franklin County Geary County Geary County Greenwood County Harvey County Jackson County Jefferson County Jewell County Labette County Leavenworth County Summer Sinney County Lyon County Marion County Marion County Miami County Summer Sinney Summer S | Cloud County | 3 |
| Crawford County Doniphan County 1 Douglas County 38 Finney County 11 Ford County 2 Franklin County 4 Gove County 1 Greenwood County 1 Harvey County 4 Jackson County 1 Jefferson County 2 Johnson County 1 Labette County 2 Labette County 5 Lyon County 5 Lyon County 3 McPherson County 1 Miami County 2 1 Mismi County 2 2 3 8 8 8 8 8 8 8 8 8 8 8 8 8 8 8 8 8 | Coffey County | 35 |
| Doniphan County1Douglas County38Finney County11Ford County2Franklin County10Geary County4Gove County1Greenwood County1Harvey County4Jackson County1Jefferson County5Jewell County2Johnson County244Labette County9Leavenworth County59Linn County5Lyon County26Marion County3McPherson County11Miami County2 | Cowley County | 1 |
| Doniphan County1Douglas County38Finney County11Ford County2Franklin County10Geary County4Gove County1Greenwood County1Harvey County4Jackson County1Jefferson County5Jewell County2Johnson County244Labette County9Leavenworth County59Linn County5Lyon County26Marion County3McPherson County11Miami County2 | Crawford County | 4 |
| Finney County Ford County Franklin County Geary County Gove County Harvey County Jackson County Jefferson County Jewell County Labette County Leavenworth County Lyon County Marion County Miami County 1 1 1 1 1 1 1 1 1 1 1 1 1 | | 1 |
| Finney County Ford County 2 Franklin County 10 Geary County 4 Gove County 1 Greenwood County 1 Harvey County 4 Jackson County 5 Jewell County 2 Johnson County 2 Labette County 9 Leavenworth County 5 Lyon County 5 Marion County 3 McPherson County 11 Miami County 2 2 | | 38 |
| Ford County Franklin County 10 Geary County 4 Gove County 1 Greenwood County 1 Harvey County 4 Jackson County 1 Jefferson County 2 Johnson County 2 Labette County 9 Leavenworth County 5 Lyon County 5 Marion County 3 McPherson County 11 Miami County 2 2 | | 11 |
| Franklin County Geary County 4 Gove County 1 Greenwood County 1 Harvey County 4 Jackson County 5 Jefferson County 2 Johnson County Labette County 9 Leavenworth County 5 Lyon County 5 Marion County 3 McPherson County 11 Miami County 2 4 4 6 7 7 8 7 8 7 8 7 8 7 8 7 8 7 8 7 8 7 8 | | 2 |
| Geary County Gove County 1 Greenwood County 1 Harvey County 4 Jackson County 1 Jefferson County 2 Johnson County 2 Labette County 9 Leavenworth County 5 Lyon County 5 Marion County 3 McPherson County 11 Miami County 2 4 4 6 7 7 8 7 8 7 8 7 8 7 8 7 8 7 8 7 8 8 7 8 8 7 8 8 7 8 | | |
| Gove County Greenwood County Harvey County Jackson County Jefferson County Jewell County Johnson County Labette County Leavenworth County Linn County Lyon County Marion County McPherson County 1 Greenwood County 2 Johnson County 2 Johnson County 5 Lyon County 5 Lyon County 1 Miami County 2 Miami County 2 | | |
| Greenwood County Harvey County Jackson County Jefferson County Jewell County Johnson County Labette County Leavenworth County Linn County Lyon County Marion County McPherson County 11 Miami County 2 Marvey County 12 Marvey County 13 McPherson County 14 Miami County 2 Marvey County 15 McPherson County 16 Marvey County 17 Miami County 18 McPherson County 19 McPherson County 10 McPherson County 11 | | 1 |
| Harvey County Jackson County 1 Jefferson County 5 Jewell County 2 Johnson County Labette County 9 Leavenworth County 59 Linn County 59 Lyon County 3 McPherson County 11 Miami County 2 | - | 1 |
| Jackson County1Jefferson County5Jewell County2Johnson County244Labette County9Leavenworth County59Linn County5Lyon County26Marion County3McPherson County11Miami County2 | · · | 4 |
| Jefferson County5Jewell County2Johnson County244Labette County9Leavenworth County59Linn County5Lyon County26Marion County3McPherson County11Miami County2 | | 1 |
| Jewell County2Johnson County244Labette County9Leavenworth County59Linn County5Lyon County26Marion County3McPherson County11Miami County2 | | 5 |
| Johnson County244Labette County9Leavenworth County59Linn County5Lyon County26Marion County3McPherson County11Miami County2 | • | 2 |
| Labette County9Leavenworth County59Linn County5Lyon County26Marion County3McPherson County11Miami County2 | • | |
| Leavenworth County59Linn County5Lyon County26Marion County3McPherson County11Miami County2 | , | |
| Linn County5Lyon County26Marion County3McPherson County11Miami County2 | | 59 |
| Lyon County26Marion County3McPherson County11Miami County2 | | 1 |
| Marion County3McPherson County11Miami County2 | | 26 |
| McPherson County11Miami County2 | | |
| Miami County 2 | | |
| | Miami County | |
| | Mitchell County | 2 |



Updated 4/8/2020

| Montgomery County | 11 |
|---------------------|------|
| Morris County | 2 |
| Morton County | 1 |
| Neosho County | 1 |
| Osage County | 3 |
| Osborne County | 2 |
| Ottawa County | 3 |
| Pottawatomie County | 5 |
| Pratt County | 1 |
| Reno County | 10 |
| Republic County | 3 |
| Riley County | 19 |
| Rooks County | 2 |
| Saline County | 7 |
| Scott County | 1 |
| Sedgwick County | 154 |
| Seward County | 3 |
| Shawnee County | 50 |
| Stafford County | 1 |
| Stevens County | 1 |
| Sumner County | 2 |
| Wabaunsee County | 1 |
| Woodson County | 3 |
| Wyandotte County | 245 |
| Totals | 1046 |

Kansas

Department of Health
and Environment

Updated 4/7/2020

- There were 900 cases from 57 counties with 27 deaths reported as of 11 a.m.
- There have been 223 of 694 cases (32.1%) that have been hospitalized.
- There have been 8,614 negative tests and 900 positive tests reported.
- Age range is 0 years to 97 years (median 55 years)
- There have been 223 tests at KHEL and 677 at private labs.
- 491 cases are female and 406 are male and 3 unknown.

| County | Case Count |
|--------------------|------------|
| Atchison County | 2 |
| Barber County | 1 |
| Barton County | 3 |
| Bourbon County | 6 |
| Butler County | 8 |
| Chautauqua County | 3 |
| Cherokee County | 5 |
| Clay County | 1 |
| Cloud County | 2 |
| Coffey County | 32 |
| Cowley County | 1 |
| Crawford County | 4 |
| Doniphan County | 1 |
| Douglas County | 38 |
| Finney County | 10 |
| Ford County | 1 |
| Franklin County | 10 |
| Geary County | 4 |
| Gove County | 1 |
| Greenwood County | 1 |
| Harvey County | 4 |
| Jackson County | 1 |
| Jefferson County | 3 |
| Jewell County | 1 |
| Johnson County | 219 |
| Labette County | 8 |
| Leavenworth County | 43 |
| Linn County | 5 |
| Lyon County | 24 |
| Marion County | 3 |
| McPherson County | 10 |
| Miami County | 2 |



Updated 4/7/2020

| Mitchell County | 2 |
|---------------------|-----|
| Montgomery County | 9 |
| Morris County | 2 |
| Morton County | 1 |
| Neosho County | 1 |
| Osage County | 3 |
| Osborne County | 2 |
| Ottawa County | 3 |
| Pottawatomie County | 3 |
| Pratt County | 1 |
| Reno County | 10 |
| Republic County | 2 |
| Riley County | 17 |
| Rooks County | 1 |
| Saline County | 7 |
| Scott County | 1 |
| Sedgwick County | 134 |
| Seward County | 1 |
| Shawnee County | 43 |
| Stafford County | 1 |
| Stevens County | 1 |
| Sumner County | 2 |
| Wabaunsee County | 1 |
| Woodson County | 3 |
| Wyandotte County | 192 |
| Total | 900 |



Updated 4/6/2020

- There were 845 cases from 53 counties with 25 deaths reported as of 11 a.m.
- There have been 198 of 407 cases (32.7%) that have been hospitalized.
- There have been 8,239 negative tests and 845 positive tests reported.
- Age range is 0 years to 97 years (median 55 years)
- There have been 214 tests at KHEL and 631 at private labs.
- 464 cases are female and 380 are male and 1 not reported.

| County | Case Count |
|--------------------|------------|
| Atchison County | 2 |
| Barton County | 3 |
| Bourbon County | 6 |
| Butler County | 8 |
| Chautauqua County | 3 |
| Cherokee County | 5 |
| Clay County | 1 |
| Cloud County | 1 |
| Coffey County | 29 |
| Cowley County | 1 |
| Crawford County | 4 |
| Doniphan County | 1 |
| Douglas County | 36 |
| Finney County | 10 |
| Ford County | 1 |
| Franklin County | 10 |
| Geary County | 2 |
| Gove County | 1 |
| Greenwood County | 1 |
| Harvey County | 3 |
| Jackson County | 1 |
| Jefferson County | 3 |
| Jewell County | 1 |
| Johnson County | 212 |
| Labette County | 5 |
| Leavenworth County | 40 |
| Linn County | 5 |
| Lyon County | 23 |
| Marion County | 3 |
| McPherson County | 9 |
| Miami County | 2 |
| Mitchell County | 2 |



Updated 4/6/2020

| i | |
|---------------------|-----|
| Montgomery County | 9 |
| Morris County | 2 |
| Morton County | 1 |
| Neosho County | 1 |
| Osage County | 3 |
| Osborne County | 2 |
| Ottawa County | 3 |
| Pottawatomie County | 3 |
| Pratt County | 1 |
| Reno County | 10 |
| Republic County | 1 |
| Riley County | 14 |
| Saline County | 7 |
| Sedgwick County | 124 |
| Shawnee County | 36 |
| Stafford County | 1 |
| Stevens County | 1 |
| Sumner County | 2 |
| Wabaunsee County | 1 |
| Woodson County | 3 |
| Wyandotte County | 186 |
| Totals | 845 |



Updated 4/5/2020

- There were 747 cases from 52 counties with 22 deaths as of 11 a.m.
- There have been 22 deaths reported.
- There have been 183 of 554 cases that have been hospitalized.
- There have been 7,476 negative tests and 747 positive tests reported.
- Age range is 0 years to 97 years (median 55 years)
- There have been 194 tests at KHEL and 553 at private labs.
- 408 cases are female and 338 are male and 1 not reported.

| County | Case Count |
|--------------------|-----------------------|
| Atchison County | 2 |
| Barton County | 3 |
| Bourbon County | 3 3 8 3 5 |
| Butler County | 8 |
| Chautauqua County | 3 |
| Cherokee County | 5 |
| Clay County | 1 |
| Cloud County | 1 |
| Coffey County | 24 |
| Cowley County | 1 |
| Crawford County | 4 |
| Doniphan County | 1 |
| Douglas County | 33 |
| Finney County | 10 |
| Ford County | 1 |
| Franklin County | 9 |
| Geary County | 2 |
| Gove County | 1 |
| Greenwood County | 1 |
| Harvey County | 2 |
| Jackson County | |
| Jefferson County | 2 |
| Jewell County | 1 |
| Johnson County | 192 |
| Labette County | 4 |
| Leavenworth County | 36 |
| Linn County | 5 |
| Lyon County | 23 |
| Marion County | 9 |
| McPherson County | 9 |
| Miami County | 2 |



Updated 4/5/2020

| Mitchell County | 2 |
|---------------------|-----|
| Montgomery County | 6 |
| Morris County | 2 |
| Neosho County | 1 |
| Osage County | 3 |
| Osborne County | 2 |
| Ottawa County | 3 |
| Pottawatomie County | 2 |
| Pratt County | 1 |
| Reno County | 9 |
| Republic County | 1 |
| Riley County | 13 |
| Saline County | 5 |
| Sedgwick County | 108 |
| Shawnee County | 31 |
| Stafford County | 1 |
| Stevens County | 1 |
| Sumner County | 2 |
| Wabaunsee County | 1 |
| Woodson County | 3 |
| Wyandotte County | 158 |
| Total | 747 |

Updated 4/4/2020



- There were 698 cases from 49 counties with 21 deaths as of 11 a.m.
- There have been 172 of 509 cases that have been hospitalized.
- There have been 6,880 negative tests and 698 positive tests reported.
- Age range is 0 years to 100 years (median 55 years)
- There have been 178 tests at KHEL and 520 at private labs.
- 376 cases are female and 322 are male.

| County | Case Count |
|-------------------|------------|
| Atchison County | 2 |
| Barton County | 3 |
| Bourbon County | 3 |
| Butler County | 8 |
| Chautauqua County | 3 |
| Cherokee County | 5 |
| Clay County | 1 |
| Cloud County | 1 |
| Coffey County | 23 |
| Cowley County | 1 |
| Crawford County | 4 |
| Doniphan County | 1 |
| Douglas County | 32 |
| Finney County | 9 |
| Ford County | 1 |
| Franklin County | 9 |
| Gove County | 1 |
| Greenwood County | 1 |
| Harvey County | 2 |
| Jackson County | 1 |
| Jefferson County | 2 |
| Jewell County | 1 |



Updated 4/4/2020

| Johnson County | 185 |
|---------------------|-----|
| Labette County | 4 |
| Leavenworth County | 33 |
| Linn County | 5 |
| Lyon County | 19 |
| Marion County | 2 |
| McPherson County | 8 |
| Miami County | 2 |
| Mitchell County | 2 |
| Montgomery County | 6 |
| Morris County | 2 |
| Neosho County | 1 |
| Osage County | 3 |
| Osborne County | 2 |
| Ottawa County | 2 |
| Pottawatomie County | 2 |
| Pratt County | 1 |
| Reno County | 9 |
| Riley County | 11 |
| Saline County | 5 |
| Sedgwick County | 97 |
| Shawnee County | 27 |
| Stafford County | 1 |
| Stevens County | 1 |
| Sumner County | 2 |
| Woodson County | 3 |
| Wyandotte County | 149 |
| Total | 698 |



3 | P a g e



Last Updated 4/3/2020

- There were 620 cases from 46 counties with 17 deaths reported as of 11 a.m.
- There have been 6,454 negative tests and 620 positive tests reported.
- Age range is 0 years to 99 years (median 55 years).
- There have been 160 cases tested through KHEL and 460 through private labs.
- There are 334 females and 285 males.
- 151 of 446 cases hospitalized.

| County | Case Count |
|--------------------|------------|
| Atchison County | 1 |
| Barton County | 3 |
| Bourbon County | 3 |
| Butler County | 7 |
| Chautauqua County | 2 |
| Cherokee County | 5 |
| Clay County | 1 |
| Cloud County | 1 |
| Coffey County | 18 |
| Cowley County | 1 |
| Crawford County | 4 |
| Doniphan County | 1 |
| Douglas County | 31 |
| Finney County | 4 |
| Ford County | 1 |
| Franklin County | 9 |
| Gove County | 1 |
| Harvey County | 2 |
| Jackson County | 1 |
| Jefferson County | 2 |
| Johnson County | 171 |
| Labette County | 1 |
| Leavenworth County | 31 |
| Linn County | 5 |
| Lyon County | 17 |
| Marion County | 1 |
| McPherson County | 6 |
| Mitchell County | 2 |
| Montgomery County | 6 |
| Morris County | 2 |
| Neosho County | 1 |
| Osage County | 3 |
| Osborne County | 1 |



Last Updated 4/3/2020

| Ottawa County | 1 |
|---------------------|-----|
| Pottawatomie County | 2 |
| Pratt County | 1 |
| Reno County | 9 |
| Riley County | 11 |
| Saline County | 4 |
| Sedgwick County | 85 |
| Shawnee County | 24 |
| Stafford County | 1 |
| Stevens County | 1 |
| Sumner County | 2 |
| Woodson County | 3 |
| Wyandotte County | 131 |
| Total | 620 |

Kansas

Department of Health
and Environment

Last Updated 4/2/2020

- There were 552 cases from 44 counties with 13 deaths reported as of 10:30 am
- There have been 6,059 negative tests and 552 positive tests reported.
- Age range is 0 years to 99 years (median 55 years).
- There have been 133 cases tested through KHEL and 419 through private labs.
- There are 286 females and 266 males.
- There have been 138 of 413 cases that have been hospitalized.

| Carreter | Name how - CC |
|--------------------|-----------------|
| County | Number of Cases |
| Anderson County | 1 |
| Atchison County | 1 |
| Barton County | 2 |
| Bourbon County | 3 |
| Butler County | 7 |
| Chautauqua County | 1 |
| Cherokee County | 4 |
| Clay County | 1 |
| Cloud County | 1 |
| Coffey County | 16 |
| Cowley County | 1 |
| Crawford County | 6 |
| Doniphan County | 1 |
| Douglas County | 31 |
| Finney County | 3 |
| Franklin County | 7 |
| Gove County | 1 |
| Harvey County | 2 |
| Jackson County | 1 |
| Jefferson County | 1 |
| Johnson County | 161 |
| Labette County | 1 |
| Leavenworth County | 27 |
| Linn County | 5 |
| Lyon County | 16 |
| McPherson County | 5 |
| Mitchell County | 2 |
| Montgomery County | 6 |
| Morris County | 2 |
| Neosho County | 1 |
| Osage County | 3 |
| Ottawa County | 1 |



Last Updated 4/2/2020

| Pottawatomie County | 2 |
|---------------------|-----|
| Pratt County | 1 |
| Reno County | 8 |
| Riley County | 6 |
| Saline County | 3 |
| Sedgwick County | 79 |
| Shawnee County | 20 |
| Stafford County | 1 |
| Stevens County | 1 |
| Sumner County | 1 |
| Woodson County | 3 |
| Wyandotte County | 106 |



April 1, 2020 Public Update

2019 Novel Coronavirus (COVID-19) in Kansas Test Results

Updated 4/1/20 at 10 a.m.

| Total Positive Cases | 482 |
|--|-------|
| Private Labs | 361 |
| Kansas Health and Environmental Lab (KHEL) | 121 |
| Deaths (included in above numbers) KDHE does not release locations of deaths. | 10 |
| Out-of-State Resident Positive Cases* (not counted in KS #s) | 2 |
| Total Negative Cases for Kansans Note: Update on 3/29 should have read 4,194 negative | 5,411 |

Demographics

| Gender | |
|--------|-----|
| Female | 242 |
| Male | 240 |
| | |

Age Range

Age range on patients is 0 to 95 years of age, with a median age of 55.

Hospitalized

114 hospitalizations to date reported*

* this is a cumulative number, based on 354 cases where information is available.

| Positive Case Information | | | | | | | |
|---------------------------|--------|-------------|--------|--------------|--------|-----------|--------|
| County | Number | County | Number | County | Number | County | Number |
| Atchison | 1 | Finney | 1 | Lyon | 12 | Reno | 8 |
| Barton | 2 | Franklin | 7 | McPherson | 5 | Riley | 4 |
| Bourbon | 3 | Gove | 1 | Mitchell | 2 | Saline | 1 |
| Butler | 5 | Harvey | 2 | Montgomery | 6 | Sedgwick | 64 |
| Chautauqua | 1 | Jackson | 1 | Morris | 2 | Shawnee | 18 |
| Cherokee | 3 | Jefferson | 1 | Neosho | 1 | Stafford | 1 |
| Clay | 1 | Johnson | 143 | Osage | 3 | Stevens | 1 |
| Coffey | 16 | Labette | 1 | Ottawa | 1 | Sumner | 1 |
| Crawford | 5** | Leavenworth | 25 | Pottawatomie | 2 | Woodson | 3 |
| Doniphan | 1 | Linn | 5 | Pratt | 1 | Wyandotte | 93 |
| Douglas | 31** | | | | | | |

^{*}Ford and Miami Counties reported positive cases in out-of-state residents.

**1 case in Douglas and 2 cases in Crawford are presumptive positive at a reference lab, but were not confirmed through the KDHE lab, so are included in the county numbers, but not in the overall state total or demographics at this time.



March 31, 2020 Public Update

2019 Novel Coronavirus (COVID-19) in Kansas Test Results

| Updated 3/31/20 at 10 a.m. | | | | |
|--|-------|--|--|--|
| Total Positive Cases | 428 | | | |
| Private Labs | 324 | | | |
| Kansas Health and Environmental Lab (KHEL) | 104 | | | |
| Deaths (included in above numbers) KDHE does not release locations of deaths. | 9 | | | |
| Out-of-State Resident Positive Cases* (not counted in KS #s) | 2 | | | |
| Total Negative Cases for Kansans Note: Update on 3/29 should have read 4,194 negative | 4,996 | | | |

Demographics

| Gender | |
|--------|-----|
| Female | 219 |
| Male | 209 |
| A D | |

Age Range

Age range on patients is 0 to 95 years of age, with a median age of 56.

Hospitalized

79 hospitalizations to date reported*

* this is a cumulative number, based on 255 cases where information is available.

| Positive Case Information | | | | | | | |
|---------------------------|--------|-------------|--------|--------------|--------|-----------|--------|
| County | Number | County | Number | County | Number | County | Number |
| Atchison | 1 | Finney | 1 | Lyon | 10 | Riley | 2 |
| Barton | 1 | Franklin | 7 | McPherson | 3 | Saline | 1 |
| Bourbon | 3 | Gove | 1 | Mitchell | 2 | Sedgwick | 58 |
| Butler | 3 | Harvey | 1 | Montgomery | 5 | Shawnee | 17 |
| Chautauqua | 1 | Jackson | 1 | Morris | 2 | Stafford | 1 |
| Cherokee | 3 | Jefferson | 1 | Neosho | 1 | Stevens | 2 |
| Coffey | 14 | Johnson | 134 | Osage | 3 | Sumner | 1 |
| Crawford | 5** | Labette | 1 | Ottawa | 1 | Woodson | 2 |
| Doniphan | 1 | Leavenworth | 24 | Pottawatomie | 2 | Wyandotte | 79 |
| Douglas | 24** | Linn | 5 | Reno | 7 | | |

^{*}Ford and Miami Counties reported positive cases in out-of-state residents.
**1 case in Douglas and 2 cases in Crawford are presumptive positive at a reference lab, but were not confirmed through the KDHE lab, so are included in the county numbers, but not in the overall state total or demographics at this time.



March 30, 2020 Public Update

2019 Novel Coronavirus (COVID-19) in Kansas Test Results

Undated 3/30/20 at 10 a m

| Updated 3/30/20 at 10 a.m. | | | | |
|--|-------|--|--|--|
| Total Positive Cases | 368 | | | |
| Private Labs | 266 | | | |
| Kansas Health and Environmental Lab (KHEL) | 102 | | | |
| Deaths (included in above numbers) KDHE does not release locations of deaths. | 8 | | | |
| Out-of-State Resident Positive Cases* (not counted in KS #s) | 2 | | | |
| Total Negative Cases for Kansans Note: Update on 3/29 should have read 4,194 negative | 4,554 | | | |

Demographics

| Gender | |
|-----------|-----|
| Female | 187 |
| Male | 181 |
| Age Range | |

Age range on patients is 4 to 95 years of age, with a median age of 55.

Hospitalized

66 hospitalizations to date reported*

* this is a cumulative number, based on 228 cases where information is available.

| Positive Case Information | | | | | | | |
|---------------------------|--------|-------------|--------|--------------|--------|-----------|--------|
| County | Number | County | Number | County | Number | County | Number |
| Atchison | 1 | Franklin | 6 | McPherson | 3 | Riley | 2 |
| Bourbon | 3 | Gove | 1 | Mitchell | 2 | Saline | 1 |
| Butler | 3 | Harvey | 1 | Montgomery | 4 | Sedgwick | 49 |
| Cherokee | 2 | Jackson | 1 | Morris | 2 | Shawnee | 14 |
| Clay | 1 | Jefferson | 1 | Neosho | 1 | Stafford | 1 |
| Coffey | 10 | Johnson | 116 | Osage | 2 | Stevens | 2 |
| Crawford | 5** | Leavenworth | 20 | Ottawa | 1 | Sumner | 1 |
| Doniphan | 1 | Linn | 5 | Pottawatomie | 1 | Woodson | 1 |
| Douglas | 23** | Lyon | 9 | Reno | 7 | Wyandotte | 67 |
| Finney | 1 | | | | | | |

^{*}Ford and Miami Counties reported positive cases in out-of-state residents.
**1 case in Douglas and 2 cases in Crawford are presumptive positive at a reference lab, but were not confirmed through the KDHE lab, so are included in the county numbers, but not in the overall state total or demographics at this time.



March 29, 2020 Public Update

2019 Novel Coronavirus (COVID-19) in Kansas Test Results

Undated 2/20/20 at 10 a m

| Updated 3/29/20 at 10 a.m. | | | | |
|--|-------|--|--|--|
| Total Positive Cases | 319 | | | |
| Private Labs | 225 | | | |
| Kansas Health and Environmental Lab (KHEL) | 94 | | | |
| Deaths (included in above numbers) KDHE does not release locations of deaths. | 6 | | | |
| Out-of-State Resident Positive Cases* (not counted in KS #s) | 2 | | | |
| Total Negative Cases for Kansans | 4,914 | | | |

Demographics

| Gender | | | | |
|-----------|-----|--|--|--|
| Female | 156 | | | |
| Male | 163 | | | |
| Age Range | | | | |

Age range on patients is 4 to 95 years of age, with a median age of 56.

Hospitalized

55 hospitalizations to date reported*

* this is a cumulative number, based on 199 cases where information is available.

| Positive Case Information | | | | | | |
|---------------------------|------|-------------|--------|--------------|--------|--|
| County Number | | County | Number | County | Number | |
| Bourbon | 3 | Jackson | 1 | Ottawa | 1 | |
| Butler | 3 | Jefferson | 1 | Pottawatomie | 1 | |
| Cherokee | 2 | Johnson | 101 | Reno | 7 | |
| Clay | 1 | Leavenworth | 17 | Riley | 1 | |
| Coffey | 8 | Linn | 5 | Sedgwick | 42 | |
| Crawford | 4** | Lyon | 7 | Shawnee | 13 | |
| Doniphan | 1 | McPherson | 3 | Stafford | 1 | |
| Douglas | 23** | Mitchell | 2 | Stevens | 1 | |
| Finney | 1 | Montgomery | 3 | Sumner | 1 | |
| Franklin | 6 | Morris | 2 | Woodson | 1 | |
| Gove | 1 | Neosho | 1 | Wyandotte | 55 | |
| Harvey | 1 | Osage | 1 | | | |

^{*}Ford and Miami Counties reported positive cases in out-of-state residents.

^{**1} case in Douglas and 2 cases in Crawford are presumptive positive at a reference lab, but were not confirmed through the KDHE lab, so are included in the county numbers, but not in the overall state total or demographics at this time.



March 28, 2020 Public Update

2019 Novel Coronavirus (COVID-19) in Kansas Test Results

Updated 3/28/20 at 10 a.m.

| opaatea 0/20/20 at 10 a.m. | | | | |
|---|-------|--|--|--|
| Total Positive Cases | 261 | | | |
| Private Labs | 183 | | | |
| Kansas Health and Environmental Lab (KHEL) | 78 | | | |
| Deaths (included in above numbers) | 5 | | | |
| Out-of-State Resident Positive Cases* (not counted in Kansas numbers) | 2 | | | |
| Total Negative Cases for Kansans | 3,671 | | | |

Demographics

| Gender | |
|--------|-----|
| Female | 127 |
| Male | 134 |
| ^ 5 | |

Age Range

Age range on patients is 7 to 95 years of age, with a median age of 53.

Hospitalized

50 hospitalizations to date reported*

* this is a cumulative number, based on 175 cases where information is available.

| | Positive Case Information | | | | |
|----------|---------------------------|-------------|--------|--------------|--------|
| County | Number | County | Number | County | Number |
| Bourbon | 3 | Jackson | 1 | Osage | 1 |
| Butler | 3 | Jefferson | 1 | Ottawa | 1 |
| Cherokee | 2 | Johnson | 80 | Pottawatomie | 1 |
| Clay | 1 | Leavenworth | 15 | Reno | 5 |
| Coffey | 5 | Linn | 4 | Riley | 1 |
| Crawford | 3** | Lyon | 4 | Sedgwick | 33 |
| Doniphan | 1 | McPherson | 1 | Shawnee | 7 |
| Douglas | 23** | Mitchell | 2 | Sumner | 1 |
| Franklin | 6 | Morris | 2 | Woodson | 1 |
| Gove | 1 | Neosho | 1 | Wyandotte | 53 |
| Harvey | 1 | | | | |

^{*}Ford and Miami Counties reported positive cases in out-of-state residents.

For more information: www.kdheks.gov/coronavirus

^{**1} case in Douglas and 2 cases in Crawford are presumptive positive at a reference lab, but were not confirmed through the KDHE lab, so are included in the county numbers, but not in the overall state total or demographics at this time.



March 27, 2020 Public Update

2019 Novel Coronavirus (COVID-19) in Kansas Test Results

Updated 3/27/20 at 8 a.m.

| opuateu 3/21/20 at 0 a.m. | | | |
|---|-------|--|--|
| Total Positive Cases | 202 | | |
| Private Labs | 135 | | |
| Kansas Health and Environmental Lab (KHEL) | 67 | | |
| Deaths (included in above numbers) | 4 | | |
| Out-of-State Resident Positive Cases* (not counted in Kansas numbers) | 2 | | |
| Total Negative Cases for Kansans | 3,229 | | |

Demographics

| Gender | |
|--------|-----|
| Female | 97 |
| Male | 105 |
| , 5 | |

Age Range

Age range on patients is 7 to 90 years of age, with a median age of 53.

Hospitalized

27 hospitalizations to date reported*

* this is a cumulative number, based on 135 cases where information is available.

| | Positive Case Information | | | | |
|----------|---------------------------|-------------|--------|--------------|--------|
| County | Number | County | Number | County | Number |
| Bourbon | 3 | Jackson | 1 | Osage | 1 |
| Butler | 3 | Jefferson | 1 | Ottawa | 1 |
| Cherokee | 2 | Johnson | 66 | Pottawatomie | 1 |
| Clay | 1 | Leavenworth | 12 | Reno | 5 |
| Coffey | 1 | Linn | 4 | Riley | 2 |
| Crawford | 3** | Lyon | 3 | Sedgwick | 20 |
| Doniphan | 1 | McPherson | 1 | Shawnee | 5 |
| Douglas | 14* | Mitchell | 2 | Sumner | 1 |
| Franklin | 2 | Morris | 2 | Woodson | 1 |
| Gove | 1 | Neosho | 1 | Wyandotte | 43 |
| Harvey | 1 | | | | |

^{*}Ford and Miami Counties reported positive cases in out-of-state residents.

For more information: www.kdheks.gov/coronavirus

^{**1} case in Douglas and 2 cases in Crawford are presumptive positive at a reference lab, but were not confirmed through the KDHE lab, so are included in the county numbers, but not in the overall state total or demographics at this time.



March 26, 2020 Public Update

2019 Novel Coronavirus (COVID-19) in Kansas Test Results

Updated 3/26/20 at 11 a.m.

| opaatoa 0/20/20 at 11 amin | | | | |
|---|-------|--|--|--|
| Total Positive Cases | 168 | | | |
| Private Labs | 111 | | | |
| Kansas Health and Environmental Lab (KHEL) | 57 | | | |
| Deaths (included in above numbers) | 3 | | | |
| Out-of-State Resident Positive Cases* (not counted in Kansas numbers) | 2 | | | |
| Total Negative Cases for Kansans | 2,869 | | | |

| Demographics | |
|---|-------|
| Gender | |
| Female | 78 |
| Male | 90 |
| Age Range | |
| Age range on patient 90 years of age, w median age of 5 | ith a |

| Positive Case Information | | | |
|---------------------------|--------|--------------|--------|
| County | Number | County | Number |
| Bourbon | 1 | Lyon | 3 |
| Butler | 3 | Mitchell | 2 |
| Cherokee | 2 | Morris | 2 |
| Crawford | 3** | Neosho | 1 |
| Doniphan | 1 | Pottawatomie | 1 |
| Douglas | 13* | Reno | 4 |
| Franklin | 1 | Riley | 1 |
| Jackson | 1 | Sedgwick | 16 |
| Jefferson | 1 | Shawnee | 4 |
| Johnson | 59 | Sumner | 1 |
| Leavenworth | 12 | Woodson | 1 |
| Linn | 4 | Wyandotte | 34 |

^{*}Ford and Miami Counties reported positive cases in out-of-state residents.

^{**1} case in Douglas and 2 cases in Crawford are presumptive positive at a reference lab, but were not confirmed through the KDHE lab, so are included in the county numbers, but not in the overall state total or demographics at this time.



March 25, 2020 Public Update

2019 Novel Coronavirus (COVID-19) in Kansas Test Results Updated 3/25/20 at 11 a.m.

| opaatea 0/20/20 at 11 a.m. | | | | |
|---|-------|--|--|--|
| Total Positive Cases | 126 | | | |
| Private Labs | 77 | | | |
| Kansas Health and Environmental Lab (KHEL) | 49 | | | |
| Deaths (included in above numbers) | 3 | | | |
| Out-of-State Resident Positive Cases* (not counted in Kansas numbers) | 2 | | | |
| Total Negative Cases for Kansans | 2,360 | | | |

Gender Female 54 Male 72 Age Range Age range on patients is 7 to 90 years of age, with a median age of 51.

| Positive Case Information | | | |
|---|--------|--------------|--------|
| County | Number | County | Number |
| Bourbon | 1 | Linn | 2 |
| Butler | 3 | Lyon | 2 |
| Cherokee | 2 | Mitchell | 2 |
| Crawford | 1 | Morris | 2 |
| Doniphan | 1 | Neosho | 1 |
| Douglas | 10 | Pottawatomie | 1 |
| Franklin | 1 | Reno | 2 |
| Jackson | 1 | Sedgwick | 11 |
| Johnson | 44 | Woodson | 1 |
| Leavenworth | 11 | Wyandotte | 27 |
| *Ford and Miami Counties reported positive cases in out-of-state residents. | | | |



March 24, 2020 Public Update

2019 Novel Coronavirus (COVID-19) in Kansas Test Results Updated 3/24/20 at 11 a.m.

| Opualeu 3/24/20 at 11 a.m. | | | | |
|---|-------|--|--|--|
| Total Positive Cases | 98 | | | |
| Private Labs | 57 | | | |
| Kansas Health and Environmental Lab (KHEL) | 41 | | | |
| Deaths (included in above numbers) | 2 | | | |
| Out-of-State Resident Positive Cases* (not counted in Kansas numbers) | 2 | | | |
| Total Negative Cases for Kansans | 2,086 | | | |

| Demographics | | |
|---|----|--|
| Gender | | |
| Female | 41 | |
| Male | 57 | |
| Age Range | | |
| Age range on patients is 7 to 90 years of age, with a median age of 52. | | |

| Positive Case Information | | | |
|---------------------------|--------|-------------------|--------|
| County | Number | County | Number |
| Bourbon | 1 | Linn County | 2 |
| Butler County | 3 | Lyon | 2 |
| Cherokee County | 2 | Mitchell County** | 1 |
| Doniphan | 1 | Morris County | 2 |
| Douglas County** | 6 | Pottawatomie | 1 |
| Franklin | 1 | Reno County | 2 |
| Jackson County | 1 | Sedgwick | 7 |
| Johnson County | 36 | Woodson | 1 |
| Leavenworth County | 7 | Wyandotte | 22 |

^{*}Ford and Miami Counties reported positive cases in out-of-state residents.

For more information: www.kdheks.gov/coronavirus

^{**}Douglas and Mitchell Counties had incorrect numbers in their updates for 3/23/20. It should have read Douglas County—6; Mitchell County—1 for a collective total of 79 for 3/23/20.



March 23, 2020 Public Update

| 2019 Novel Coronavirus (COVID-19) in Kansas Test Results Updated 3/23/20 at 10 a.m. | | | |
|--|----|--|--|
| Total Positive Cases 82 | | | |
| Private Labs | 47 | | |
| Kansas Health and Environmental Lab | 35 | | |
| Deaths (included in above numbers) Johnson and Wyandotte | 2 | | |
| Out-of-State Resident Positive Cases* (not counted in Kansas numbers) | 2 | | |

| Positive Case Information | | | |
|---------------------------|--------|-----------------|--------|
| County | Number | County | Number |
| Bourbon | 1 | Linn County | 2 |
| Butler County | 3 | Lyon | 2 |
| Cherokee County | 2 | Mitchell County | 2 |
| Douglas County | 8 | Morris County | 2 |
| Franklin | 1 | Pottawatomie** | 1 |
| Jackson County | 1 | Reno County | 2 |
| Johnson County | 32 | Sedgwick | 2 |
| Leavenworth County | 5 | Wyandotte | 16 |

^{*}Ford and Miami Counties reported positive cases in out-of-state residents.

- This document is updated every afternoon and available on www.kdheks.gov/coronavirus.
- KDHE has created a toolkit of Kansas-specific guidance to help local public health departments engage
 with their community partners on COVID-19 planning. It can be found on the KDHE website:
 <u>www.kdheks.gov/coronavirus</u>. New information is added daily.

^{**}The Pottawatomie case was labeled as Riley County's yesterday. The person was determined to be a resident of Pottawatomie County and the chart is now reflective of that change.



March 22, 2020 Public Update

Situation Overview

| 2019 Novel Coronavirus (COVID-19) in Kansas Test Results Updated 3/22/20 at 10 a.m. | | | |
|--|----|--|--|
| Total Positive Cases 64 | | | |
| Private Labs | 34 | | |
| Kansas Health and Environmental Lab | 30 | | |
| Deaths (included in above numbers) Johnson and Wyandotte | 2 | | |
| Out-of-State Resident Positive Cases (not counted in Kansas numbers) | 2 | | |

| Positive Case Information | | | |
|---------------------------|--------|-----------------|--------|
| County | Number | County | Number |
| Butler County | 3 | Linn County | 1 |
| Cherokee County | 1 | Mitchell County | 1 |
| Douglas County | 4 | Morris County | 2 |
| Franklin | 1 | Reno County | 1 |
| Jackson County | 1 | Riley County | 1 |
| Johnson County | 28 | Sedgwick | 2 |
| Leavenworth County | 4 | Wyandotte | 14 |

^{*} Ford and Miami Counties reported positive cases in out-of-state residents. Numbers included in cases home states. 2

- This document is updated every afternoon and available on www.kdheks.gov/coronavirus.
- KDHE has created a toolkit of Kansas-specific guidance to help local public health departments engage
 with their community partners on COVID-19 planning. It can be found on the KDHE website:
 www.kdheks.gov/coronavirus. New information is added daily.



March 21, 2020 Public Update

Situation Overview

| 2019 Novel Coronavirus (COVID-19) in Kansas Test Results Updated 3/21/20 at 10 a.m. | | |
|--|----|--|
| Total Positive Cases | 55 | |
| Private Labs | 24 | |
| Kansas Health and Environmental Lab | 31 | |
| Deaths (included in above numbers) Johnson and Wyandotte | 2 | |
| Out-of-State Resident Positive Cases (not counted in Kansas numbers) | 2 | |

| Positive Case Information | | | |
|---------------------------|--------|-----------------|--------|
| County | Number | County | Number |
| Butler County | 2 | Linn County | 1 |
| Cherokee County | 1 | Mitchell County | 1 |
| Douglas County | 1 | Morris County | 2 |
| Franklin | 1 | Reno County | 1 |
| Jackson County | 1 | Riley County | 1 |
| Johnson County | 25 | Sedgwick | 1 |
| Leavenworth County | 4 | Wyandotte | 13 |

^{*} Ford and Miami Counties reported positive cases in out-of-state residents. Numbers included in cases home states. 2

- This document is updated every afternoon and available on www.kdheks.gov/coronavirus.
- KDHE has created a toolkit of Kansas-specific guidance to help local public health departments engage
 with their community partners on COVID-19 planning. It can be found on the KDHE website:
 <u>www.kdheks.gov/coronavirus</u>. New information is added daily.



March 20, 2020 Public Update

Situation Overview

| 2019 Novel Coronavirus (COVID-19) in Kansas Test Results Updated 3/20/20 at 10 a.m. | |
|--|----|
| Total Positive Cases | 44 |
| Private Labs | 17 |
| Kansas Health and Environmental Lab | 27 |
| Deaths (included in above numbers) | 1 |
| Out-of-State Resident Positive Cases (not counted in Kansas numbers) | 2 |

| Positive Case Information | | | |
|---------------------------|--------|--------------------|--------|
| County | Number | County | Number |
| Butler County | 2 | Leavenworth County | 2 |
| Cherokee County | 1 | Linn County | 1 |
| Douglas County | 1 | Morris County | 2 |
| Franklin County | 1 | Sedgwick | 1 |
| Jackson County | 1 | Wyandotte | 9 |
| Johnson County | 23 | | |
| | | | |

^{*} Ford and Miami Counties reported positive cases in out-of-state residents. Numbers included in cases home states. 2

- This document is updated every afternoon and available on www.kdheks.gov/coronavirus.
- KDHE has created a toolkit of Kansas-specific guidance to help local public health departments engage
 with their community partners on COVID-19 planning. It can be found on the KDHE website:
 www.kdheks.gov/coronavirus. New information is added daily.



March 19, 2020 Public Update

Situation Overview

| 2019 Novel Coronavirus (COVID-19) in Kansas Test Results Updated 3/19/20 at 10 a.m. | |
|--|----|
| Total Positive Cases | 34 |
| Private Labs | 12 |
| Kansas Health and Environmental Lab | 22 |
| Deaths (included in above numbers) | 1 |
| Out-of-State Resident Positive Cases (not counted in Kansas numbers) | 2 |

| Positive Case Information | | |
|---|--------|--|
| County | Number | |
| Butler County | 1 | |
| Cherokee County | 1 | |
| Douglas County | 1 | |
| Franklin County | 1 | |
| Jackson County | 1 | |
| Johnson County | 16 | |
| Leavenworth County | 2 | |
| Linn County | 1 | |
| Morris County | 2 | |
| Wyandotte County | 8 | |
| * Ford and Miami Counties reported positive cases in out-of- state residents. Numbers included in cases home states. | 2 | |

March 18, 2020 Public Update

Situation Overview

KDHE continues to closely monitor an outbreak of a respiratory illness caused by a novel coronavirus named coronavirus disease 2019 (COVID–19). The outbreak first started in Wuhan, China, but cases have been identified around the world including in the United States. The first case in the United States was announced January 21, 2020. Five new cases announced today.

| 2019 Novel Coronavirus (COVID-19) in Kansas Test Results Updated 3/18/20 at 10 a.m. | |
|--|----|
| Total Positive Cases | 21 |
| Private Labs | 2 |
| Kansas Health and Environmental Lab | 19 |
| Deaths (included in above numbers) | 1 |
| Out-of-State Resident Positive Cases (not counted in Kansas numbers) | 2 |

| Positive Case Information | | |
|---|--------|--|
| County | Number | |
| Butler County | 1 | |
| Douglas County | 1 | |
| Franklin County | 1 | |
| Johnson County | 11 | |
| Leavenworth County | 2 | |
| Wyandotte County | 5 | |
| * Ford and Miami Counties reported positive cases in out-of- state residents. Numbers included in cases home states. | 2 | |

Please visit our website, <u>www.kdheks.gov/coronavirus</u>, for more information and answers to your FAQs. New information is added daily.



March 17, 2020 Public Update

Situation Overview

KDHE continues to closely monitor an outbreak of a respiratory illness caused by a novel coronavirus named coronavirus disease 2019 (COVID–19). The outbreak first started in Wuhan, China, but cases have been identified around the world including in the United States. The first case in the United States was announced January 21, 2020. Five new cases announced today. (Please note: Residents of other states tested in Kansas are counted in their resident state's numbers by the CDC and are not included in Kansas numbers. Those are 1 positive from Oregon and 1 from Missouri, testing positive in Ford and Miami Counties.)

| 2019 Novel Coronavirus (COVID-19) in Kansas Test Results Updated 3/17/20 at 2:30 p.m. | | |
|--|--------------------|--|
| Positive (confirmed) | 16 | |
| | (1 death included) | |
| Negative | 417 | |

| Positive Case Information | | |
|---------------------------|--------|--|
| County | Number | |
| Butler County | 1 | |
| Douglas County | 1 | |
| Franklin County | 1 | |
| Johnson County | 10 | |
| Wyandotte County | 3 | |

- On March 15, KDHE released new guidance on quarantine recommendations for those who have traveled. Please review this on our website at www.kdheks.gov/coronavirus.
- KDHE has created a toolkit of Kansas-specific guidance to help local public health departments engage
 with their community partners on COVID-19 planning. It can be found on the KDHE website:
 www.kdheks.gov/coronavirus. New information is added daily.
- KDHE has a phone-bank operation staffed Monday Friday, 8 a.m.-7 p.m., Saturday 10 a.m.-2 p.m. and Sunday 1-5 p.m. The phone number is **1-866-534-3463** (1-866-KDHEINF). KDHE also has an email address for general inquiries, COVID-19@ks.gov. These are for general questions and cannot provide you with medical evaluations. If you are feeling ill, please stay home and call your healthcare provider.



March 16, 2020 Public Update

Situation Overview

KDHE continues to closely monitor an outbreak of a respiratory illness caused by a novel coronavirus named coronavirus disease 2019 (COVID–19). The outbreak first started in Wuhan, China, but cases have been identified around the world including in the United States. The first case in the United States was announced January 21, 2020. Three new positive cases are announced in Johnson County today.

| 2019 Novel Coronavirus (COVID-19) in Kansas Test Results Updated 3/16/20 at Noon | |
|---|--------------------------|
| Positive (confirmed) | 11 (1 death included) |
| Negative | 234 |

| Positive Case Information | | |
|---------------------------|--------|--|
| County | Number | |
| Johnson County | 8 | |
| Wyandotte County | 1 | |
| Butler County | 1 | |
| Franklin County | 1 | |

- Other labs in the state are beginning to test for COVID-19. These labs are asked to send all results to KDHE. KDHE will continue reporting/announcing results from these labs for Kansas cases.
- KDHE will update its website with the case information daily by noon.
- KDHE has created a toolkit of Kansas-specific guidance to help local public health departments engage
 with their community partners on COVID-19 planning. It can be found on the KDHE website:
 www.kdheks.gov/coronavirus. New information is added daily.
- KDHE has a phone-bank operation staffed Monday Friday, 8 a.m.-7 p.m., Saturday 10 a.m.-2 p.m. and Sunday 1-5 p.m. The phone number is **1-866-534-3463** (1-866-KDHEINF). KDHE also has an email address for general inquiries, COVID-19@ks.gov. Please note these contact numbers are for general questions and cannot provide you with medical evaluations. If you are feeling ill, please stay home and call your healthcare provider.

March 15, 2020 Public Update

Situation Overview

KDHE continues to closely monitor an outbreak of a respiratory illness caused by a novel coronavirus named coronavirus disease 2019 (COVID–19). The outbreak first started in Wuhan, China, but cases have been identified around the world including in the United States. The first case in the United States was announced January 21, 2020.

| 2019 Novel Coronavirus (COVID-19) in Kansas Test Results Updated 3/15/20 at 3 p.m. | |
|---|--------------------|
| Positive (confirmed) | 8 |
| | (1 death included) |
| Negative | 166 |

| Positive Case Information | |
|---------------------------|--------|
| County | Number |
| Johnson County | 5 |
| Wyandotte County | 1 |
| Butler County | 1 |
| Franklin County | 1 |

- Other labs in the state are beginning to test for COVID-19. These labs are asked to send all results to KDHE. KDHE will continue reporting/announcing results from these labs for Kansas cases.
- KDHE will update its website with the case information daily by 5 p.m.
- KDHE has created a toolkit of Kansas-specific guidance to help local public health departments engage
 with their community partners on COVID-19 planning. It can be found on the KDHE website:
 <u>www.kdheks.gov/coronavirus</u>. New information is added daily.
- KDHE has a phone-bank operation that is staffed during regular business hours. The phone number is 1-866-534-3463 (1-866-KDHEINF). KDHE also has an email address for general inquiries, COVID-19@ks.gov. Please note these contact numbers are for general questions and cannot provide you with medical evaluations. If you are feeling ill, please stay home and call your healthcare provider.



March 14, 2020 Public Update

Situation Overview

KDHE continues to closely monitor an outbreak of a respiratory illness caused by a novel coronavirus named coronavirus disease 2019 (COVID–19). The outbreak first started in Wuhan, China, but cases have been identified around the world including in the United States. The first case in the United States was announced January 21, 2020. Two positives, one in a Johnson County woman and one in a Franklin County man, are announced today.

| 2019 Novel Coronavirus (COVID-19) in Kansas Test Results Updated 3/14/20 at noon. | |
|--|-----|
| Positive (confirmed) | 8 |
| Negative | 135 |

| Positive Case Information | |
|---------------------------|--------|
| County | Number |
| Johnson County | 5 |
| Wyandotte County | 1 |
| Butler County | 1 |
| Franklin County | 1 |

- Other labs in the state are beginning to test for COVID-19. These labs are asked to send all results to KDHE. KDHE will continue reporting/announcing results from these labs for Kansas cases.
- KDHE will update its website with the case information daily, Monday Friday by 5 p.m.
- KDHE has created a toolkit of Kansas-specific guidance to help local public health departments engage
 with their community partners on COVID-19 planning. It can be found on the KDHE website:
 www.kdheks.gov/coronavirus. New information is added daily.
- KDHE has a phone-bank operation that is staffed during regular business hours. The phone number is 1-866-534-3463 (1-866-KDHEINF). KDHE also has an email address for general inquiries, COVID-19@ks.gov. Please note these contact numbers are for general questions and cannot provide you with medical evaluations. If you are feeling ill, please stay home and call your healthcare provider.

March 13, 2020 Public Update

Situation Overview

KDHE continues to closely monitor an outbreak of a respiratory illness caused by a novel coronavirus named coronavirus disease 2019 (COVID–19). The outbreak first started in Wuhan, China, but cases have been identified around the world including in the United States. The first case in the United States was announced January 21, 2020.

| 2019 Novel Coronavirus (COVID-19) in Kansas Test Results Updated 3/13/20 at 10 a.m. | |
|--|----|
| Positive (confirmed) | 6 |
| Negative | 93 |

| Positive Case Information | |
|---------------------------|--------|
| County | Number |
| Johnson County | 4 |
| Wyandotte County | 1 |
| Butler County | 1 |

- Other labs in the state are beginning to test for COVID-19. These labs are asked to send all results to KDHE. KDHE will continue reporting/announcing results from these labs for Kansas cases.
- KDHE will update its website with the case information daily, Monday Friday by 5 p.m.
- KDHE has created a toolkit of Kansas-specific guidance to help local public health departments engage
 with their community partners on COVID-19 planning. It can be found on the KDHE website:
 www.kdheks.gov/coronavirus. New information is added daily.
- KDHE has a phone-bank operation that is staffed during regular business hours. The phone number is 1-866-534-3463 (1-866-KDHEINF). KDHE also has an email address for general inquiries, COVID-19@ks.gov. Please note these contact numbers are for general questions and cannot provide you with medical evaluations. If you are feeling ill, please stay home and call your healthcare provider.

March 12, 2020 Public Update

Situation Overview

KDHE continues to closely monitor an outbreak of a respiratory illness caused by a novel coronavirus named coronavirus disease 2019 (COVID–19). The outbreak first started in Wuhan, China, but cases have been identified around the world including in the United States. The first case in the United States was announced January 21, 2020.

Kansas has announced four presumptive positive cases of COVID-19. The first case was announced March 7. The three new cases were announced March 12.

| 2019 Novel Coronavirus (COVID-19) in Kansas Test Results Updated 3/12/20 at Noon | |
|---|----|
| Positive (confirmed) | 4 |
| Negative | 74 |

- Other labs in the state are beginning to test for COVID-19. These labs are asked to send all
 results to KDHE. KDHE will continue reporting/announcing results from these labs for Kansas
 cases.
- KDHE will update its website with the number of positive and negative tests daily, Monday—
 Friday by 5 p.m. Any further presumptive positive cases will be announced via press release
 moving forward.
- KDHE is no longer reporting Persons Under Investigations as this is no longer feasible due to numbers changing.
- KDHE has created a toolkit of Kansas-specific guidance to help local public health departments engage with their community partners on COVID-19 planning. It can be found on the KDHE website: www.kdheks.gov/coronavirus. New information is added daily.
- KDHE has a phone-bank operation that is staffed during regular business hours through March 13. The phone number is 1-866-534-3463 (1-866-KDHEINF). KDHE also has an email address for general inquiries, COVID-19@ks.gov. Media inquiries should continue being directed to KDHE Communications.

March 11, 2020 Public Update

Situation Overview

KDHE continues to closely monitor an outbreak of a respiratory illness caused by a novel coronavirus named coronavirus disease 2019 (COVID–19). The outbreak first started in Wuhan, China, but cases have been identified around the world including in the United States. The first case in the United States was announced January 21, 2020.

Kansas announced its first presumptive positive case of COVID-19 in a Johnson County woman under the age of 50. It was announced Saturday, March 7 at a press conference. As of today, the patient is doing well.

| 2019 Novel Coronavirus (COVID-19) in Kansas Test Results Updated 3/11/20 at 10 a.m. | |
|--|----|
| Positive (confirmed) | 1 |
| Negative | 41 |

- Other labs in the state are beginning to test for COVID-19. These labs are asked to send all
 results to KDHE. KDHE will continue reporting/announcing results from these labs for Kansas
 cases.
- KDHE will update its website with the number of positive and negative tests daily, Monday —
 Friday by 5 p.m. Any further presumptive positive cases will be announced via press release
 moving forward.
- KDHE is no longer reporting Persons Under Investigations as this is no longer feasible.
- KDHE has created a toolkit of Kansas-specific guidance to help local public health departments engage with their community partners on COVID-19 planning. It can be found on the KDHE website: www.kdheks.gov/coronavirus. New information is added daily.
- KDHE has a phone-bank operation that is staffed during regular business hours through March 13. The phone number is 1-866-534-3463 (1-866-KDHEINF). KDHE also has an email address for general inquiries, COVID-19@ks.gov. Media inquiries should continue being directed to KDHE Communications.

March 10, 2020 Public Update

Situation Overview

KDHE continues to closely monitor an outbreak of a respiratory illness caused by a novel coronavirus named coronavirus disease 2019 (COVID–19). The outbreak first started in Wuhan, China, but cases have been identified around the world including in the United States. The first case in the United States was announced January 21, 2020.

Kansas announced its first presumptive positive case of COVID-19 in a Johnson County woman under the age of 50. It was announced Saturday, March 8 at a press conference. As of today, the patient is doing well.

| 2019 Novel Coronavirus (COVID-19) in Kansas Test Results Updated 3/10/20 at 6 p.m. | |
|---|----|
| Positive (confirmed) | 1 |
| Negative | 25 |
| Persons Under Investigation (PUI) Pending Testing Results | 13 |
| Close Contacts COVID-19 in Kansas | |
| Close contacts being monitored | 3 |

KDHE Response Activities

- KDHE will update its website with the number of PUIs by 6 p.m. daily, Monday Friday. Any further presumptive positive cases will be announced via press release moving forward.
- KDHE has created a toolkit of Kansas-specific guidance to help local public health departments engage with their community partners on COVID-19 planning. It can be found on the KDHE website: www.kdheks.gov/coronavirus. New information is added daily.
- KDHE has a phone-bank operation that is staffed during regular business hours through March 13. The phone number is **1-866-534-3463** (1-866-KDHEINF).
- KDHE also has an email address for general inquiries, COVID-19@ks.gov.

For More Information:

• Please visit our tool kit and Frequently Asked Questions: www.kdheks.gov/coronavirus.

For more information: www.kdheks.gov/coronavirus

March 9, 2020 Public Update

Situation Overview

KDHE continues to closely monitor an outbreak of a respiratory illness caused by a novel coronavirus named coronavirus disease 2019 (COVID–19). The outbreak first started in Wuhan, China, but cases have been identified around the world including in the United States. The first case in the United States was announced January 21, 2020.

Kansas announced its first presumptive positive case of COVID-19 in a Johnson County woman under the age of 50. It was announced Saturday, March 8 at a press conference. As of today, the patient is at KU Med being monitored and doing well.

| 2019 Novel Coronavirus (COVID-19) in Kansas Test Results Updated 3/9/20 at 5:30 p.m. | |
|---|----|
| Positive (confirmed) | 1 |
| Negative | 17 |
| PUIs Pending Results | 21 |
| Total People Tested | 18 |
| Close Contacts COVID-19 in Kansas | |
| Close contacts being monitored | 3 |

KDHE Response Activities

- KDHE will update its website with the number of PUIs by 5 p.m. daily, Monday Friday. Any
 further presumptive positive cases will be announced via press release moving forward.
- KDHE has created a toolkit of Kansas-specific guidance to help local public health departments engage with their community partners on COVID-19 planning. It can be found on the KDHE website: www.kdheks.gov/coronavirus. New information is added daily.
- KDHE has a phone-bank operation that is staffed during regular business hours through March 13. The phone number is **1-866-534-3463** (1-866-KDHEINF).
- KDHE also has an email address for general inquiries, COVID-19@ks.gov.

For More Information:

• Please visit our tool kit and Frequently Asked Questions: www.kdheks.gov/coronavirus.



March 6, 2020 Public Update

Situation Overview

KDHE continues to closely monitor an outbreak of a respiratory illness caused by a novel coronavirus named coronavirus disease 2019 (COVID–19). The outbreak first started in Wuhan, China, but cases have been identified around the world including in the United States. The first case in the United States was announced January 21, 2020. As of 4:30 p.m. on March 6, Kansas currently has no confirmed cases of the 2019 Novel Coronavirus and two persons currently under investigation (PUI). Eleven previous PUIs have tested negative for COVID-19. State health officials continue to work with CDC and other health agencies to learn more about this virus.

KDHE Response Activities

- The Kansas Health and Environmental Laboratories (KHEL) remains ready to test with the CDC/ FDA-authorized Emergency Use Authorization (EUA) kits. At this point, KHEL has adequate capacity to support the needs of Kansas.
- KDHE has created a toolkit of Kansas-specific guidance to help local public health departments engage with their community partners on COVID-19 planning. It can be found on the KDHE website: www.kdheks.gov/coronavirus. New information is added daily.
- KDHE has a phone-bank operation that is staffed during regular business hours through March 13. The phone number is **1-866-534-3463** (1-866-KDHEINF).
- KDHE also has an email address for general inquiries, COVID-19@ks.gov.

For More Information:

• Please visit our tool kit and Frequently Asked Questions: www.kdheks.gov/coronavirus.



March 5, 2020 Public Update

Situation Overview

KDHE continues to closely monitoring an outbreak of a respiratory illness caused by a novel coronavirus named coronavirus disease 2019 (COVID–19). The outbreak first started in Wuhan, China, but cases have been identified around the world including in the United States. The first case in the United States was announced January 21, 2020. Kansas currently has no confirmed cases of the 2019 Novel Coronavirus and one persons currently under investigation (PUI). Five previous PUIs have tested negative for COVID-19. State health officials continue to work with CDC and other health agencies to learn more about this virus.

KDHE Response Activities

- The Kansas Health and Environmental Laboratories (KHEL) remains ready to test with the CDC/FDA-authorized Emergency Use Authorization (EUA) kits. At this point, KHEL has adequate capacity to support the needs of Kansas.
- KDHE has created a toolkit of Kansas-specific guidance to help local public health departments engage with their community partners on COVID-19 planning. It can be found on the KDHE website: www.kdheks.gov/coronavirus. New information is added daily.
- KDHE has a phone-bank operation that is staffed during regular business hours through March 13. The phone number is **1-866-534-3463** (1-866-KDHEINF).
- KDHE also has an email address for general inquiries, COVID-19@ks.gov.
- KDHE held a phone call with local health departments today, March 5, to go over updates and answer questions. The webinar had more than 500 participants and will occur weekly.

For More Information:

Please visit our tool kit and Frequently Asked Questions: www.kdheks.gov/coronavirus.



March 5, 2020 Public Update

Situation Overview

KDHE is closely monitoring an outbreak of a respiratory illness caused by a novel coronavirus named coronavirus disease 2019 (COVID–19). The outbreak first started in Wuhan, China, but cases have been identified around the world including in the United States. The first case in the United States was announced January 21, 2020. Kansas currently has no confirmed cases of the 2019 Novel Coronavirus and two persons currently under investigation (PUI). Five previous PUIs have tested negative for COVID-19. State health officials continue to work with CDC and other health agencies to learn more about this virus.

KDHE Response Activities

- The Kansas Health and Environmental Laboratories (KHEL) remains ready to test with the CDC/ FDA-authorized Emergency Use Authorization (EUA) kits. At this point, KHEL has adequate capacity to support the needs of Kansas.
- KDHE has created a toolkit of Kansas-specific guidance to help local public health departments engage with their community partners on COVID-19 planning. It can be found on the KDHE website: www.kdheks.gov/coronavirus. New information is added daily.
- KDHE has a phone-bank operation that is staffed during regular business hours through March 13. The phone number is **1-866-534-3463** (1-866-KDHEINF).
- KDHE held a phone call with local health departments today, March 5, to go over updates.

For More Information:

• Please visit our tool kit and Frequently Asked Questions: www.kdheks.gov/coronavirus.