

___ MENI

HOME

TOPICS →

ABOUT US

COVID-19 updates.

Updated December 27, 2020

Updated daily at 11 a.m., with data current as of 4 p.m. the previous day.

In observance of the holiday, we did not update the data on this page on Friday, Dec. 25. Today's post will include data analyzed and reported out for Friday, Dec. 25 and Saturday, Dec. 26. For that reason newly reported case and death numbers may appear greater than normal.

Data is for cases that were tested and returned positive. All data is preliminary and may change as cases are investigated. Many data points are collected during case interviews. Data presented below is for all cases, regardless of interview status. Data for cases pending interview may be listed as "unknown/missing."

Positive PCR test results are considered confirmed cases. Positive antigen test results are considered probable cases.

All probable cases get the same public health follow up and recommendations as cases confirmed by PCR tests.

On this page:

Daily Update

Testing

Minnesota Case Overview

Case Demographics

Likely Exposure

Residence

Weekly Report

Facilities with Cases & Exposures

Other COVID-19 Data and Statistics

Expand All Contract All

pusiliesses & Ellihi

Schools & Child Cal

Institutes of Higher

Education

Related Topics

COVID-19 Research

Studies in Minneso

Daily Update:

Because all data is preliminary, the change in number of cumulative positive cases and deaths from one day to the next may not equal the newly reported cases or deaths.

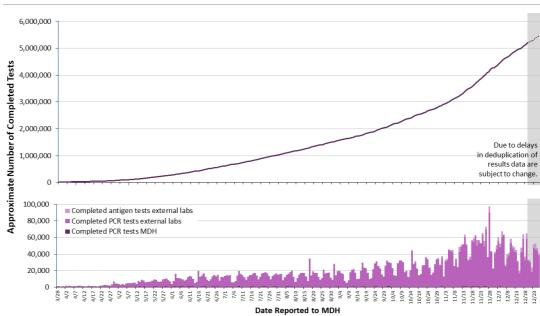
Newly reported cases and deaths includes counts from Dec. 25 and 26.

COVID-19 Contract
Diverse Media
Messaging &
Community Outrea
Disabilities & Unique Health Needs Durin
COVID-19
Infectious Respirate

Illness

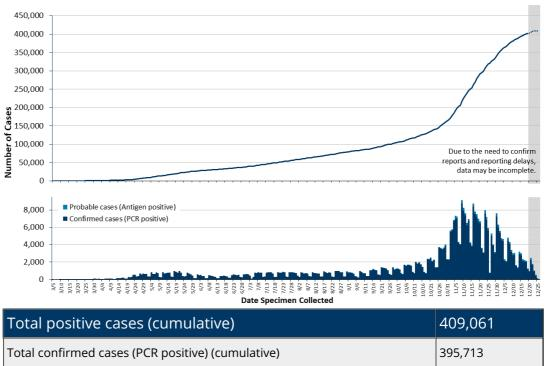
Total positive cases (cumulative)	409,061
Total confirmed cases (PCR positive) (cumulative)	395,713
Total probable cases (Antigen positive) (cumulative)	13,348
Newly reported cases	2,534
Newly reported confirmed cases	2,335
Newly reported probable cases	199
Newly reported cases detail	<u> </u>
Newly reported deaths	40
Newly reported deaths detail	<u>*</u>

Testing



Total approximate completed tests (cumulative)	5,480,439
Total approximate number of completed PCR tests (cumulative)	5,269,754
Total approximate number of completed antigen tests (cumulative)	210,685
Testing data table	<u>*</u>
Total approximate number of people tested (cumulative)	2,947,634
More about testing data	<u>*</u>

Minnesota Case Overview



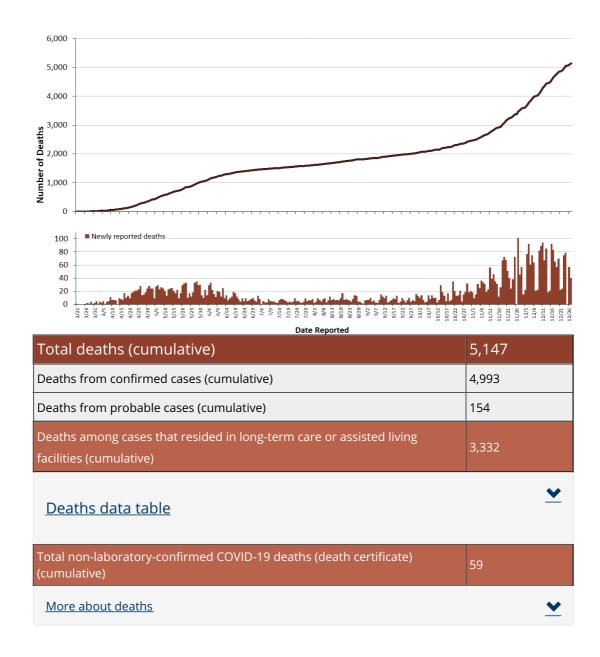
Total positive cases (cumulative)	409,061
Total confirmed cases (PCR positive) (cumulative)	395,713
Total probable cases (Antigen positive) (cumulative)	13,348
Positive cases by date specimen collected data table	<u>*</u>
Total number of health care workers (cumulative)	31,452

Patients no longer needing isolation

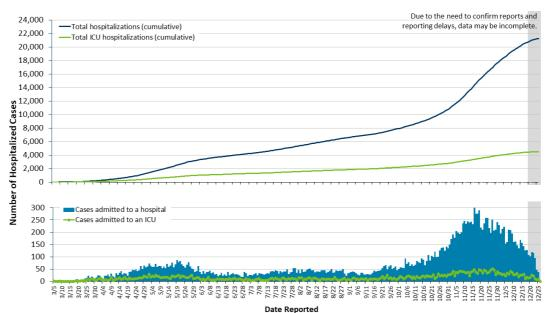
Patients no longer needing isolation (cumulative)	388,919
More about patients no longer needing isolation	<u> ~</u>

Deaths

More about positive cases



Hospitalizations



Total cases hospitalized (cumulative)	21,315
Total cases hospitalized in ICU (cumulative)	4,527



Case Demographics

Age



Gender



Race & Ethnicity



Likely Exposure



Not all cases among health care workers have a likely exposure as health care staff.

Residence

Cases by County of Residence

County of residence is confirmed during the case interview. At the time of this posting not all interviews have been completed.



Residence Type



MN DOC: COVID-19 Testing of People Incarcerated in MN Prisons

Weekly Report

This report includes more detailed information on testing, demographics, syndromic surveillance, and more. Updated every Thursday.

- Weekly COVID-19 Report: 12/24/2020 (PDF)
 - COVID-19 Weekly Report

Archive of past weekly reports and some downloadable data.

Facilities with Cases & Exposures

Cases in Pre-K through Grade 12 School Buildings, by County



Congregate Care Facilities with Exposures, by County



Other Statistics

- Minnesota COVID-19 Public Dashboard
 - Response and Preparation Capacity
 - Public Health Risk Measures (Dial Back Dashboard)
 - Minnesota COVID-19 Modeling
- CDC: Coronavirus Disease 2019 (COVID-19) Cases in the U.S.
- Multisystem Inflammatory Syndrome In Children (MIS-C) Statistics
- COVID-19 Vaccine Data

Data in the data tables is current as of 11 a.m. daily. Dynamic images and maps will update shortly after 11 a.m. daily and will not work if your browser is in compatibility mode.







Minnesota Helpline:

For questions related to the COVID-19 pandemic, call 651-297-1304 or 1-800-657-3504 Mon.-Fri.: 9 a.m. to 4 p.m.

Mental Health Crisis Line - Call: **CRISIS (**274747)

COVID-19 information in other languages:

Kab Mob Khaus Las Nas Vais Lav 2019 (COVID-19)

(Hmong)

Cudurka Koronafayras 2019 (COVID-19)

(Somali)

Enfermedad del Coronavirus 2019 (COVID-19)

(Spanish)

American Sign Language (ASL) Videos

Contact us:

If you have questions or comments about this page, use our <u>IDEPC Comment Form</u> or call 651-201-5414 for the MDH <u>Infectious Disease</u> <u>Epidemiology, Prevention and Control Division</u>.

Individual & Family Health

Health Care Facilities, Providers

& Insurance

Data, Statistics and Legislation

Diseases & Conditions

Healthy Communities, Environment

& Workplaces

About MDH

Locations & Directions

Comments & Questions

Privacy Statement & Disclaimer

Equal Opportunity

651-201-5000 Phone 888-345-0823 Toll-free

Information on this website is available in alternative formats upon request.

m1 | Register to Vote ✔



Sunday, 27-Dec-2020 08:34:59 CST