

COVID-19 updates.

Updated February 17, 2021 Updated daily at 11 a.m., with data current as of 4 p.m. the previous day.

Data is for cases that were tested and returned positive. All data is preliminary and may change as cases are investigated. Many data points are collected during case interviews. Data presented below is for all cases, regardless of interview status. Data for cases pending interview may be listed as "unknown/missing."

Positive PCR test results are considered confirmed cases. Positive antigen test results are considered probable cases.

All probable cases get the same public health follow up and recommendations as cases confirmed by PCR tests.

On this page: Daily Update Testing Minnesota Case Overview Case Demographics Likely Exposure Residence Weekly Report Facilities with Cases & Exposures Other COVID-19 Data and Statistics

Expand All Contract All

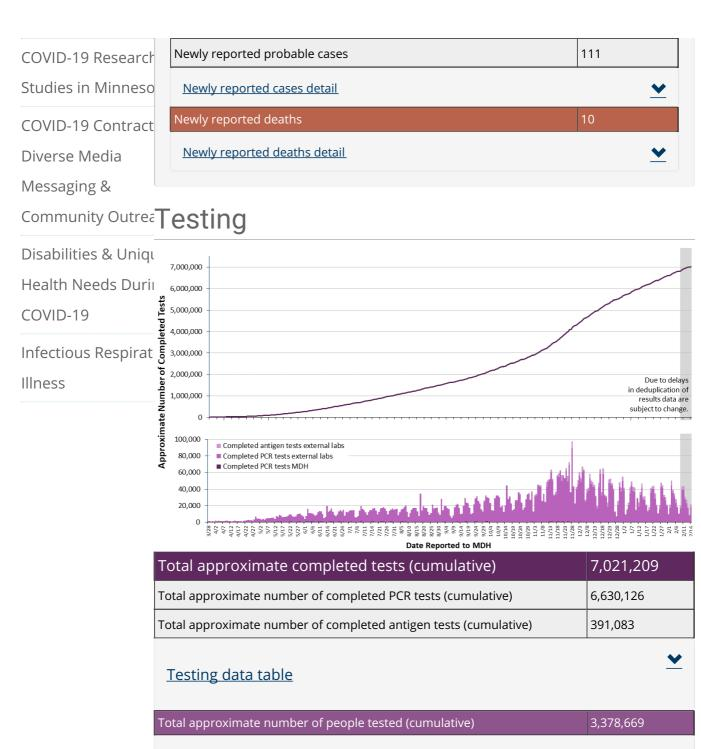
Daily Update:

Community Setting
Businesses & Empl
Schools & Child Ca
Institutes of Higher
Education

Related Topics

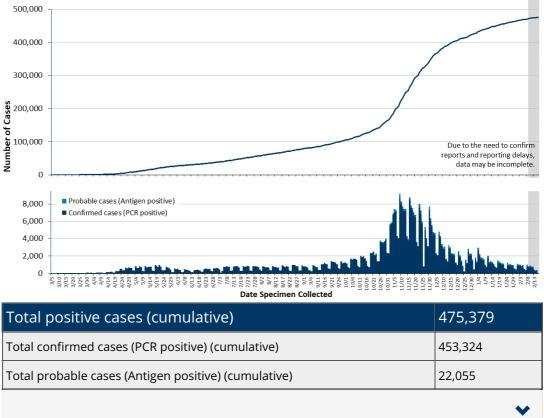
Because all data is preliminary, the change in number of cumulative positive cases and deaths from one day to the next may not equal the newly reported cases or deaths.

l	Total positive cases (cumulative)	475,379
r	Total confirmed cases (PCR positive) (cumulative)	453,324
	Total probable cases (Antigen positive) (cumulative)	22,055
	Newly reported cases	783
	Newly reported confirmed cases	672



More about testing data

Minnesota Case Overview



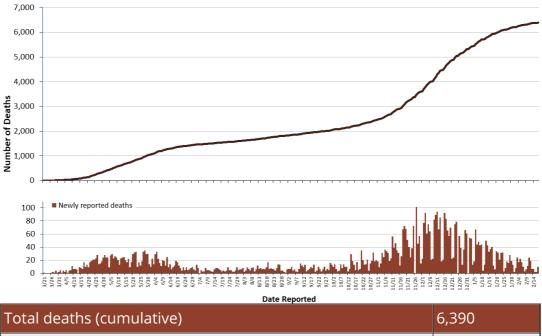
Positive cases by date specimen collected data table

Total number of health care workers (cumulative)	37,307
More about positive cases	*

Patients no longer needing isolation

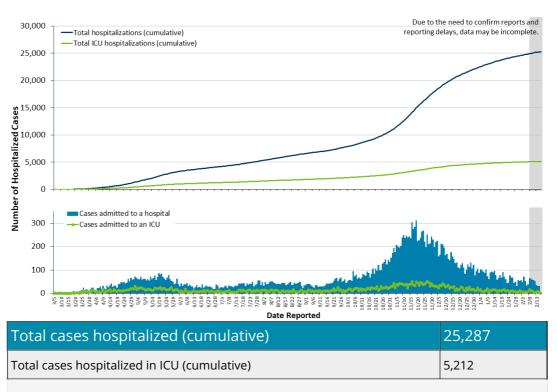
Patients no longer needing isolation (cumulative)	462,502
More about patients no longer needing isolation	*

Deaths



Deaths from confirmed cases (cumulative)	6,124
Deaths from probable cases (cumulative)	266
Deaths among cases that resided in long-term care or assisted living facilities (cumulative)	4,019
<u>Deaths data table</u>	*
Total non-laboratory-confirmed COVID-19 deaths (death certificate) (cumulative)	68
More about deaths	•

Hospitalizations



More about hospitalizations

Case Demographics

Age

 Age group data table:

 Including age group of deaths

 More about age

►

⊻

×

Gender

Gender data table

More about gender

Race & Ethnicity

Race and ethnicity data table: Including race and ethnicity of deaths **×**

⊻

More about race and ethnicity

Likely Exposure

Likely exposure data table

More about likely exposure

Not all cases among health care workers have a likely exposure as health care staff.

⊻

♥

Residence

Cases by County of Residence

County of residence is confirmed during the case interview. At the time of this posting not all interviews have been completed.

<u>County of residence data table:</u> <u>Including county of residence of deaths</u> ►

⊻

More about location data

Residence Type

MN DOC: COVID-19 Testing of People Incarcerated in MN Prisons

Weekly Report

This report includes more detailed information on testing, demographics, syndromic surveillance, and more. Updated every Thursday.

- Weekly COVID-19 Report: 2/11/2021 (PDF)
 - <u>COVID-19 Weekly Report</u> Archive of past weekly reports and some downloadable data.

Facilities with Cases & Exposures

Cases in Pre-K through Grade 12 School Buildings, by County

Congregate Care Facilities with Exposures, by County

Other Statistics

- Minnesota COVID-19 Public Dashboard
 - Response and Preparation Capacity
 - Public Health Risk Measures (Dial Back Dashboard)
 - Minnesota COVID-19 Modeling
 - Vaccine Data
- CDC: Coronavirus Disease 2019 (COVID-19) Cases in the U.S.
- Multisystem Inflammatory Syndrome In Children (MIS-C) Statistics
- <u>COVID-19 Vaccine Data: Provider Registration</u>

Data in the data tables is current as of 11 a.m. daily. Dynamic images and maps will update shortly after 11 a.m. daily and will not work if your browser is in compatibility mode.



►



Minnesota Helpline:

For questions related to the COVID-19 pandemic, call 651-297-1304 or 1-800-657-3504 Mon.-Fri.: 9 a.m. to 4 p.m.

Mental Health Crisis Line - Call: **CRISIS (**274747)

COVID-19 information in other languages:

Kab Mob Khaus Las Nas Vais Lav 2019 (COVID-19)

(Hmong)

Cudurka Koronafayras 2019 (COVID-19)

(Somali)

Enfermedad del Coronavirus 2019 (COVID-19)

(Spanish)

American Sign Language (ASL) Videos

Contact us:

If you have questions or comments about this page, use our IDEPC Comment Form or call 651-201-5414 for the MDH Infectious Disease Epidemiology, Prevention and Control Division.

Individual & Family Health

Health Care Facilities, Providers & Insurance

Data, Statistics and Legislation

Diseases & Conditions

Healthy Communities, Environment & Workplaces

About MDH

Locations & Directions

Comments & Questions

Privacy Statement & Disclaimer

Equal Opportunity

651-201-5000 Phone 888-345-0823 Toll-free

Information on this website is available in alternative formats upon request.

附 | Register to Vote 🗸



Wednesday, 17-Feb-2021 08:34:58 CST