

\_\_\_ MENU

HOME

TOPICS →

**ABOUT US** 

COVID-19 updates.

Updated March 26, 2021

Updated daily at 11 a.m., with data current as of 4 p.m. the previous day.

Data is for cases that were tested and returned positive. All data is preliminary and may change as cases are investigated. Many data points are collected during case interviews. Data presented below is for all cases, regardless of interview status. Data for cases pending interview may be listed as "unknown/missing."

Positive PCR test results are considered confirmed cases. Positive antigen test results are considered probable cases.

All probable cases get the same public health follow up and recommendations as cases confirmed by PCR tests.

On this page:

**Daily Update** 

**Testing** 

Minnesota Case Overview

**Case Demographics** 

**Likely Exposure** 

**Residence** 

Weekly Report

Facilities with Cases & Exposures

Other COVID-19 Data and Statistics

Expand All Contract All

# **Daily Update:**

Community Setting

Businesses & Empl

Schools & Child Ca

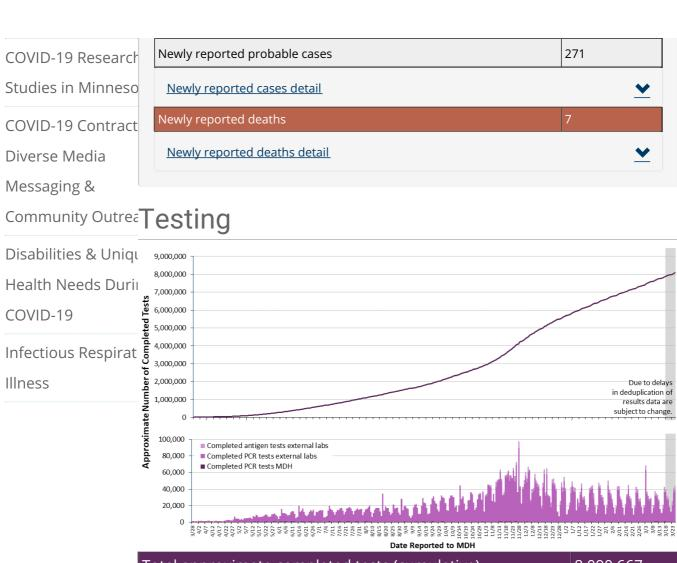
Institutes of Higher

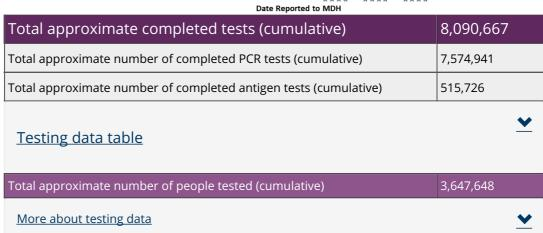
Education

**Related Topics** 

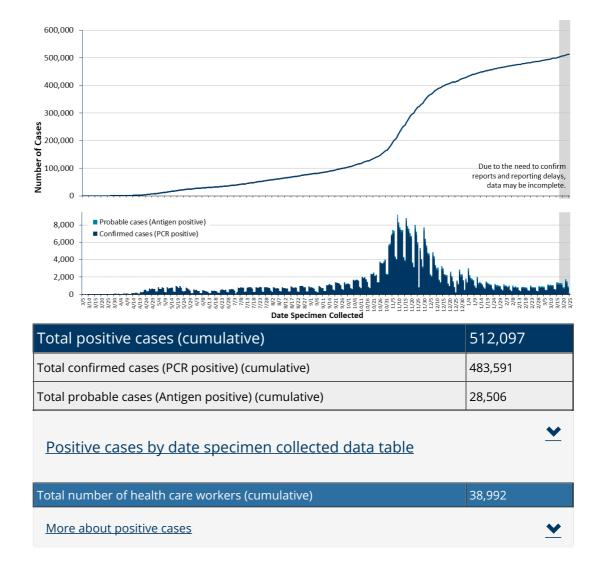
Because all data is preliminary, the change in number of cumulative positive cases and deaths from one day to the next may not equal the newly reported cases or deaths.

Total positive cases (cumulative)	512,097
Total confirmed cases (PCR positive) (cumulative)	483,591
Total probable cases (Antigen positive) (cumulative)	28,506
Newly reported cases	1,714
Newly reported confirmed cases	1,443





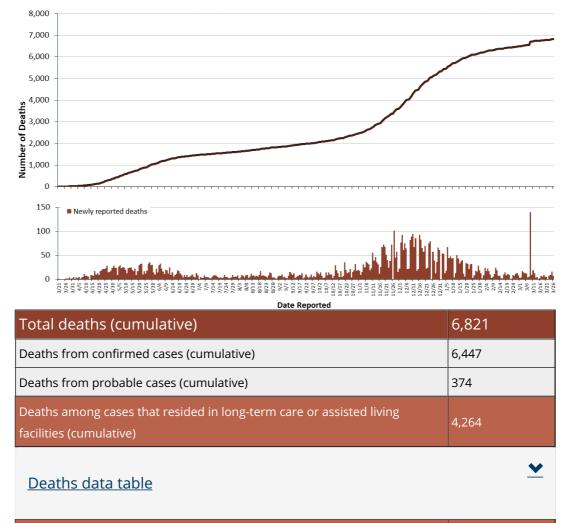
### Minnesota Case Overview



# Patients no longer needing isolation

Patients no longer needing isolation (cumulative)	492,672
More about patients no longer needing isolation	<u> </u>

#### **Deaths**



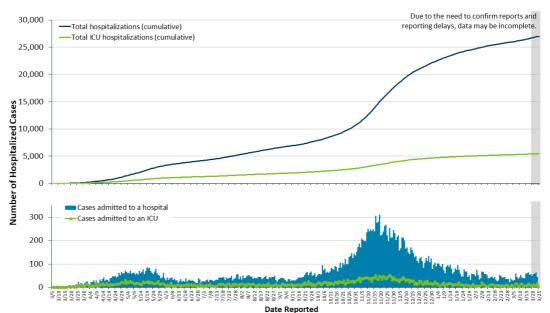
Total non-laboratory-confirmed COVID-19 deaths (death certificate) (cumulative)

78


More about deaths



### Hospitalizations



Total cases hospitalized (cumulative)	27,000
Total cases hospitalized in ICU (cumulative)	5,555




# Case Demographics

### Age



### Gender



# Race & Ethnicity



# Likely Exposure



Not all cases among health care workers have a likely exposure as health care staff.

### Residence

# Cases by County of Residence

County of residence is confirmed during the case interview. At the time of this posting not all interviews have been completed.



# Residence Type

#### Residence type data table



MN DOC: COVID-19 Testing of People Incarcerated in MN Prisons

# Weekly Report

This report includes more detailed information on testing, demographics, syndromic surveillance, and more. Updated every Thursday.

- Weekly COVID-19 Report: 3/25/2021 (PDF)
  - COVID-19 Weekly Report

Archive of past weekly reports and some downloadable data.

# Facilities with Cases & Exposures

Cases in Pre-K through Grade 12 School Buildings, by County



Congregate Care Facilities with Exposures, by County



#### Other Statistics

- Minnesota COVID-19 Public Dashboard
  - Response and Preparation Capacity
  - Public Health Risk Measures (Dial Back Dashboard)
  - Minnesota COVID-19 Modeling
  - Vaccine Data
- CDC: Coronavirus Disease 2019 (COVID-19) Cases in the U.S.
- Multisystem Inflammatory Syndrome In Children (MIS-C) Statistics
- COVID-19 Vaccine Data: Provider Registration

Data in the data tables is current as of 11 a.m. daily. Dynamic images and maps will update shortly after 11 a.m. daily and will not work if your browser is in compatibility mode.







# COVID-19 Public Hotline:

For questions related to the COVID-19 pandemic, call 1-833-431-2053 Mon.-Fri.: 9 a.m. to 7 p.m.

Mental Health Crisis Line - Call: \*\*CRISIS (\*\*274747)

# COVID-19 information in other languages:

Kab Mob Khaus Las Nas Vais Lav 2019 (COVID-19)

#### (Hmong)

Cudurka Koronafayras 2019 (COVID-19)

#### (Somali)

Enfermedad del Coronavirus 2019 (COVID-19)

#### (Spanish)

American Sign Language (ASL) Videos

#### Contact us:

If you have questions or comments about this page, use our <u>IDEPC Comment Form</u> or call 651-201-5414 for the MDH <u>Infectious Disease</u> <u>Epidemiology, Prevention and Control Division</u>.

Individual & Family Health

Health Care Facilities, Providers

& Insurance

Data, Statistics and Legislation

Diseases & Conditions

Healthy Communities, Environment

& Workplaces

**About MDH** 

Locations & Directions

Comments & Questions

Privacy Statement & Disclaimer

**Equal Opportunity** 

651-201-5000 Phone 888-345-0823 Toll-free

Information on this website is available in alternative formats upon request.

**m1** | Register to Vote ✔



Friday, 26-Mar-2021 07:48:26 CDT