

Menu

Coronavirus Disease 2019 (COVID-19)

Updated November 27, 2020

The national Centers for Disease Control and Prevention (CDC) and the Mississippi State Department of Health continue to closely monitor the outbreak of respiratory illnesses caused by the novel (new) coronavirus COVID-19, and are working to limit the spread of cases nationally and in Mississippi.

Mississippi Coronavirus Hotline (7 days a week, 7 a.m.-7 p.m.): 877-978-6453

General Information

- MSDH COVID-19 vaccination plan (draft)
- ▶ COVID-19 overview, questions and answers
- ▶ COVID-19 and You: Video Q & A with State Health Officer Dr. Thomas Dobbs
- Guidance, prevention and testing
- Handouts: Basic disease prevention, handwashing and more
- ASL, Spanish and Vietnamese materials

Home isolation is mandatory if you have tested positive for COVID-19 by order of the State Health Officer. (If you are awaiting results of routine testing *not* related to exposure, you may return to work and follow the safety guidance of your employer.)

Quarantine is mandatory for household members of someone who has COVID-19. Home quarantine permits working under certain circumstances.

More about isolation and quarantine »

Healthcare Professionals Guidance and more→

- Healthcare guidance
- Electronic reporting
- Vaccine providers
- Specimens
- Lab dropoff
- MS-HAN Alerts

ALL HEALTHCARE

Current Cases and Statistics

County and state data \rightarrow

- ▶ Today's update
- ▶ County data reports
- State data charts
- Schools and LTC facilities
- Lab testing
- ▶ Recoveries

ALL STATISTICS

Guidance, Testing and Prevention

Personal and community –

- Getting tested
- Personal protection
- Gatherings and events
- Business and community
- School guidelines
- State agencies

ALL GUIDANCE

COVID-19 in Mississippi

New Cases and Deaths as of November 26

NEW CASES
1,005
NEW DEATHS
6

New COVID-19 related deaths reported to MSDH as of 6 p.m. yesterday. The deaths occurred between November 25 and November 26 in the counties below.

County	Total
Desoto	3
Lamar	1
Panola	1
Quitman	1

LTC OUTBREAKS

193

Current outbreaks in long-term care facilities only. (See LTC facility outbreak definition.)

Correction: Outbreaks reported as of November 23rd and 24th omitted personal care home outbreaks. The corrected numbers of long-term care outbreaks for these two days are 182 and 190.

About our case counts: We currently update our case totals each day based on test results from the previous day. Outside laboratories also report positive test results to us, which are included in our totals. Repeated tests for the same individual are counted only once. County case numbers and deaths may change as investigation finds new or additional information.

County COVID-19 Data

Race and Ethnicity

▶ Total COVID-19 cases and deaths by county, race and ethnicity PDF Current and past data tables, updated daily

Data Snapshots for Individual Counties

Weekly COVID-19 snapshots for each Mississippi county

High Cases and Incidence

Mississippi counties ranked by weekly cases and incidence

Cumulative Cases and Deaths by County

Totals of all reported COVID-19 cases for 2020, including those in long-term care (LTC) facilities.

The numbers in this table are provisional. County case numbers and deaths may change as investigation finds new or additional information. The data provided below is the most current available.

County	Total Cases	Total Deaths	Total LTC Facility Cases	Total LTC Facility Deaths
Adams	1411	50	64	14
Alcorn	1496	28	88	13
Amite	531	14	15	2
Attala	1122	34	118	23
Benton	491	17	44	9
Bolivar	2409	84	222	30
Calhoun	739	13	25	4
Carroll	721	15	45	9
Chickasaw	1071	32	48	14
Choctaw	323	7	1	0
Claiborne	583	16	43	9
Clarke	893	53	93	27
Clay	903	27	20	3
Coahoma	1501	43	126	11
Copiah	1630	40	71	9
Covington	1222	38	69	16
De Soto	9953	104	103	20
Forrest	3805	86	182	41
Franklin	336	5	4	1
George	1245	24	47	6
Greene	600	22	40	6
Grenada	1406	45	115	21
Hancock	1202	39	62	10
Harrison	7045	110	346	37
Total	148,387	3,769	7,586	1,430

County	Total Cases	Total Deaths	Total LTC Facility Cases	Total LTC Facility Deaths
Hinds	9892	198	524	82
Holmes	1299	61	102	20
Humphreys	531	19	33	8
Issaquena	114	4	0	0
Itawamba	1515	34	89	17
Jackson	6270	119	123	15
Jasper	820	22	1	0
Jefferson	348	11	14	3
Jefferson Davis	565	17	8	1
Jones	3548	88	188	38
Kemper	425	18	41	9
Lafayette	3215	49	149	29
Lamar	2892	50	43	12
Lauderdale	3425	145	323	77
Lawrence	708	14	26	2
Leake	1335	43	42	7
Lee	5010	95	196	39
Leflore	2047	90	196	48
Lincoln	1887	65	166	36
Lowndes	2341	64	115	33
Madison	4734	106	291	53
Marion	1158	46	105	15
Marshall	2138	50	58	15
Monroe	1973	77	175	52
Montgomery	736	25	53	9
Neshoba	2196	118	156	43
Newton	1042	29	44	10
Noxubee	706	17	21	4
Oktibbeha	2443	62	193	31
Panola	2198	50	59	10
Pearl River	1508	67	103	23
Perry	661	26	20	7
Pike	1616	58	98	27
Total	148,387	3,769	7,586	1,430

County	Total Cases	Total Deaths	Total LTC Facility Cases	Total LTC Facility Deaths
Pontotoc	1992	28	19	2
Prentiss	1442	30	88	9
Quitman	489	7	0	0
Rankin	5462	102	217	31
Scott	1521	29	30	3
Sharkey	309	17	43	8
Simpson	1467	53	138	19
Smith	705	16	55	8
Stone	761	14	58	9
Sunflower	1916	55	84	15
Tallahatchie	968	27	31	7
Tate	1680	51	71	18
Tippah	1245	30	61	4
Tishomingo	1089	42	96	26
Tunica	606	19	15	2
Union	1660	25	46	11
Walthall	763	28	67	13
Warren	1753	57	125	26
Washington	3161	107	186	39
Wayne	1172	23	59	10
Webster	434	14	52	11
Wilkinson	394	22	20	5
Winston	1216	24	62	11
Yalobusha	706	27	80	18
Yazoo	1542	39	137	15
Total	148,387	3,769	7,586	1,430

Case Classifications

Mississippi investigates and reports both probable and confirmed cases and deaths according to the CSTE case definition.

	Confirmed	Probable	Total
Cases	120,069	28,318	148,387
Deaths	3,292	477	3,769

Confirmed cases and deaths are generally determined by positive PCR tests, which detect the presence of ongoing coronavirus infection.

Probable cases are those who test positive by other testing methods such as antibody or antigen, and have recent

symptoms consistent with COVID-19, indicating a recent infection.

Probable deaths are those individuals with a designation of COVID-19 as a cause of death on the death certificate, but where no confirmatory testing was performed.

Deaths from COVID-19 and Other Causes

This table of death counts compares COVID-19 deaths in Mississippi by week with deaths from other major causes, including contributing and underlying causes.

Mississippi Provisional Death Counts by Week Updated weekly

K-12 School Report

Mississippi K-12 schools make weekly reports of cases among students, teachers and staff, number of outbreaks, and teachers and students under quarantine as a result of COVID-19 exposure. An outbreak in a school setting is defined as 3 or more individuals diagnosed with COVID-19 in the same group within a 14-day period.

Note: These cases have been directly reported to MSDH by each school, and may not yet have appeared in our state and county totals of cases reported by laboratories.

K-12 reports of COVID-19 school cases, outbreaks and exposure Updated weekly

Long-Term Care Facility Cases and Outbreaks

Long-term care (LTC) facilities like nursing homes are considered high risk locations because their residents are older or in poor health. A single confirmed COVID-19 infection in an LTC facility resident, or more than one infection in employees or staff in a 14-day period constitutes an outbreak. Residential care facilities also represent group living facilities where COVID-19 can be easily spread. We investigate residents, staff and close contacts of infected individuals for possible exposure.

These outbreak figures are reported directly to MSDH by the facility. Many of the cases and deaths reported by facilities may not yet be included in our totals of lab-reported cases.

- Mississippi COVID-19 cases and deaths in long-term care facilities PDF Long-term care facilities include nursing homes, personal care homes, assisted living homes, and intermediate care facilities for individuals with intellectual disability (ICF-IID)
- Mississippi COVID-19 cases and deaths in residential care facilities PDF Residential care facilities include psychiatric or chemical dependency residential treatment centers and long-term acute care facilities.

Ongoing Outbreaks in Nursing Homes

Because nursing homes report COVID-19 data directly to the Centers for Medicare and Medicaid (CMS), we have replaced our usual long-term care facility report with the most recent CMS nursing home data, avoiding duplicate reporting requirements for these facilities.

Data such as illness in residents and staff, deaths in residents, as well as a number of other data elements are now publicly available on the CMS website. MSDH is providing the following links to view this data, which is reported directly by the Nursing Homes and is updated daily.

Note: Cases and deaths listed on the CMS website may not have appeared yet in our county totals, which are based on reports from testing laboratories.

- Search for nursing home COVID-19 data
- About the CMS COVID-19 dataset
- CMS state and national COVID-19 nursing home data

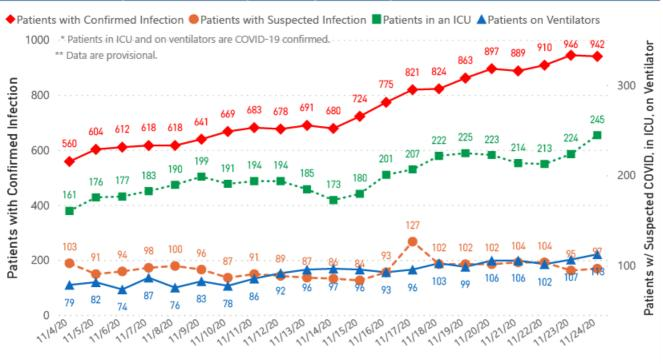
Mississippi COVID-19 Data Charts and Map

Detailed charts of COVID-19 cases, deaths and hospitalizations will resume on Saturday.

All data reports below are updated as they become available.

Hospitalizations and Bed Availability

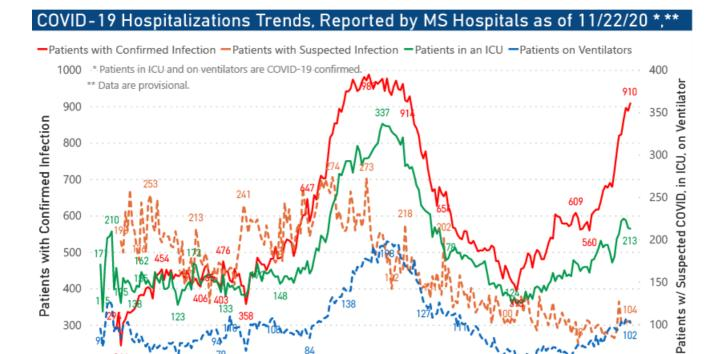
Interactive charts of hospitalizations



COVID-19 Hospitalizations Reported by MS Hospitals, 11/4/20-11/24/20 *,**

Hospitalization and ICU Use to Date

Updated weekly



100

102

Nov 2020

Daily Statewide Data Charts

5

67 May 2020

Our state case map and other data charts are also available in interactive form.

69

Jun 2020

84

Jul 2020

▶ View interactive map

300

200

View interactive epidemiological trend and syndromic surveillance

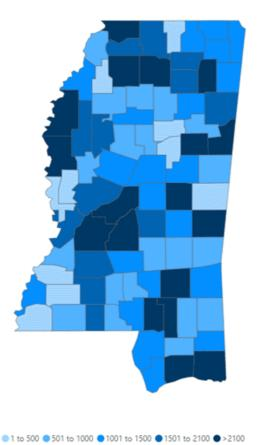
The charts below are based on available data at the time of publication. Charts do not include cases where insufficient details of the case are known.

Aug 2020

Sep 2020

Oct 2020

Mississippi COVID-19 Cases and Deaths by Race with Ethnicity as of 6 pm CT, November 24, 2020



	American Indian or Iaska Native	Asian	Black	White	Other	Unknown
Non Hispanio	662	441	43,225	48,622	1,613	791
Hispanio	= 22	18	196	1,164	2,178	222
Unknow Ethnicity	804	114	9,341	11,750	5,219	19,252

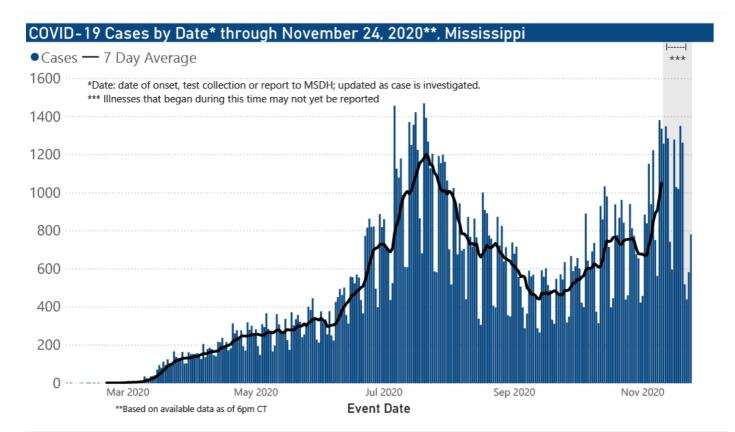
Total Cases

145,636

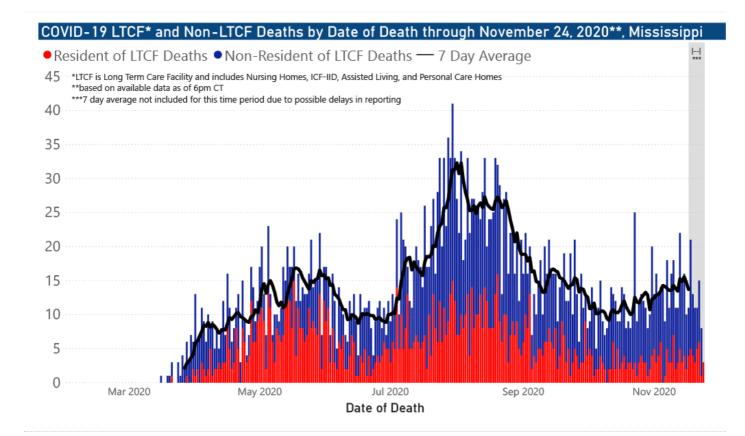
Total Deaths

3,745

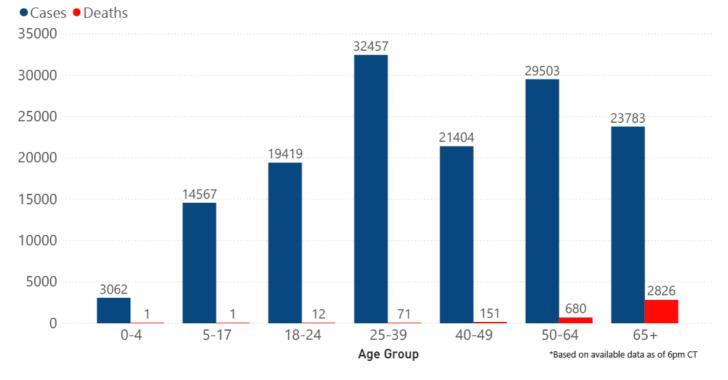
	American Indian or Alaska Native	Asian	Black	White	Other	Unknown
Non Hispan	68 ic	5	1,461	1,534	18	6
Hispan	ic 1	0	7	20	16	1
Unkno Ethnici	21	6	195	267	31	88

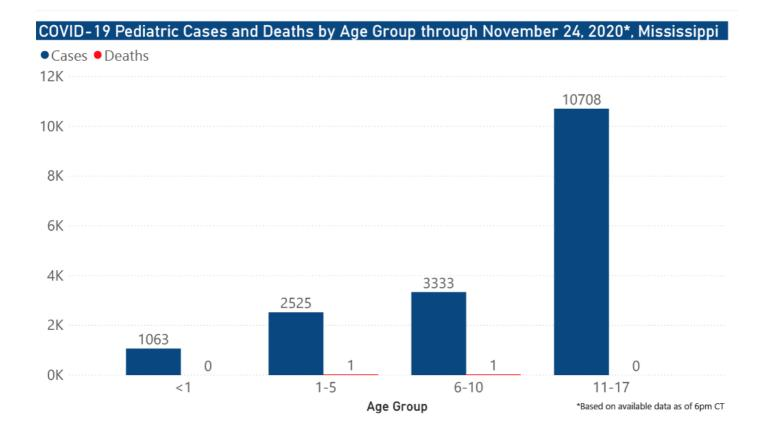


Note: Values up to two weeks in the past on the chart of Cases by Date above can change as we update it with new information from disease investigation.

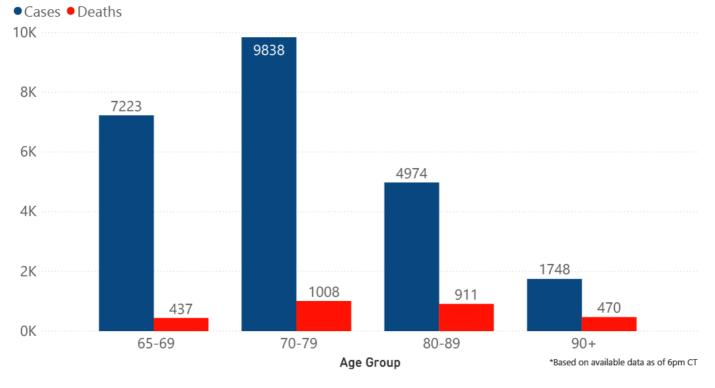


COVID-19 Cases and Deaths by Age Group through November 24, 2020*, Mississippi





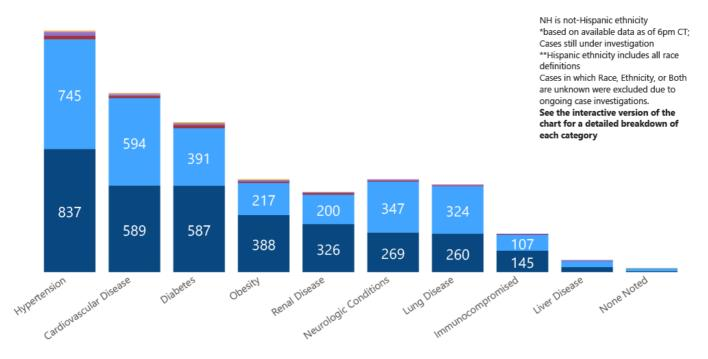
COVID-19 Geriatric Cases and Deaths by Age Group through November 24, 2020*, Mississippi



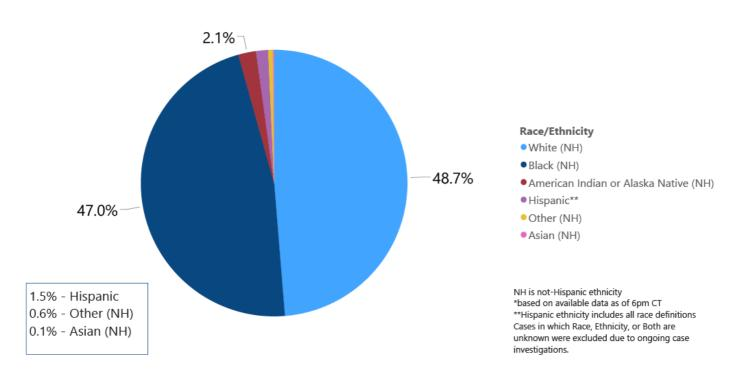
Weekly Statewide Data Summaries

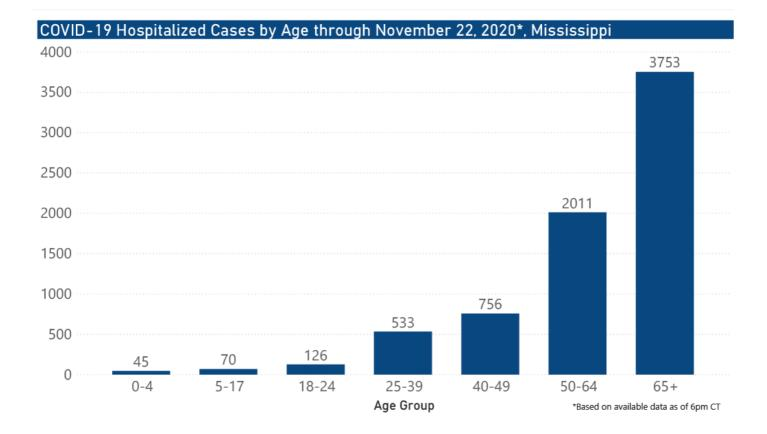
COVID-19 Underlying Conditions in Deaths by Race/Ethnicity through November 22, 2020*, Mississippi

Race/Ethnicity
Black (NH)
White (NH)
American Indian or Alaska Native (NH)
Hispanic**
Other (NH)
Asian (NH)

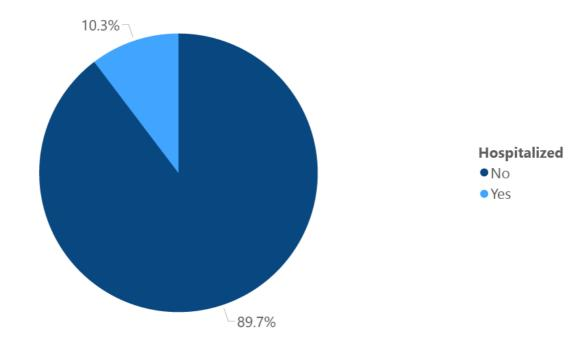


COVID-19 Deaths by Race/Ethnicity through November 22, 2020*, Mississippi





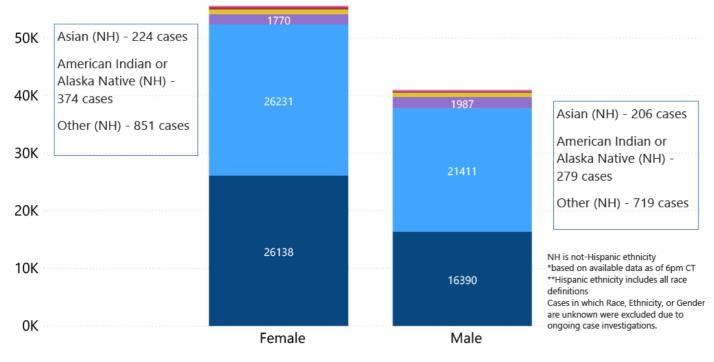
COVID-19 Cumulative Hospitalizations-Investigated Cases November 22, 2020 *



* Cases in which hospitalization is unknown were excluded due to ongoing case investigations; based on available data as of 6 pm CT

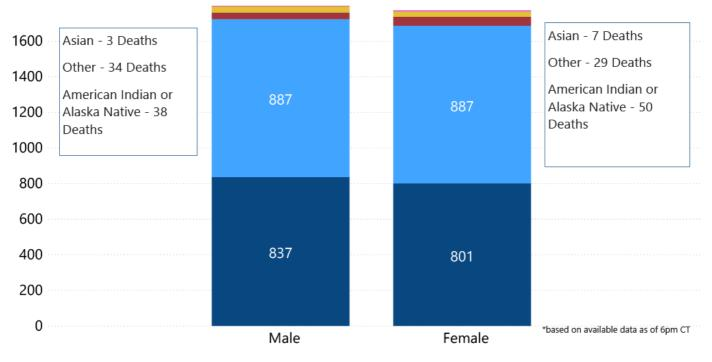
COVID-19 Cases by Race/Ethnicity and Gender through November 22, 2020*, Mississippi

Race/Ethnicity
Black (NH)
White (NH)
Hispanic**
Other (NH)
American Indian or Alaska Native (NH)
Asian (NH)

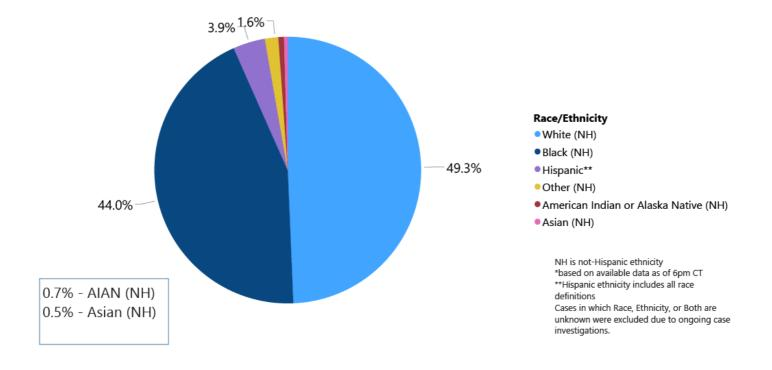


COVID-19 Deaths by Race and Gender through November 22, 2020*, Mississippi

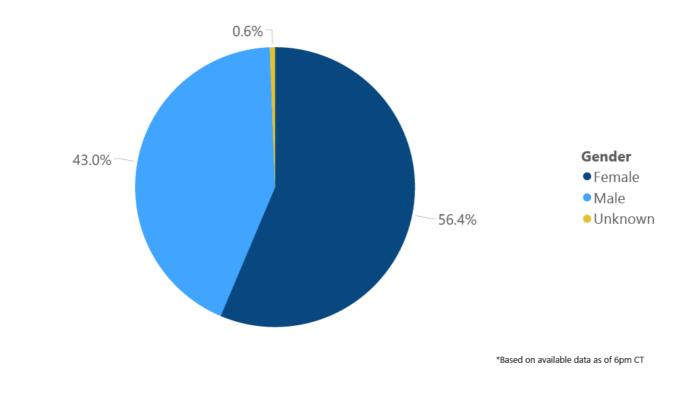
Race • Black • White • American Indian or Alaska Native • Other • Asian



COVID-19 Cases by Race/Ethnicity through November 22, 2020*, Mississippi

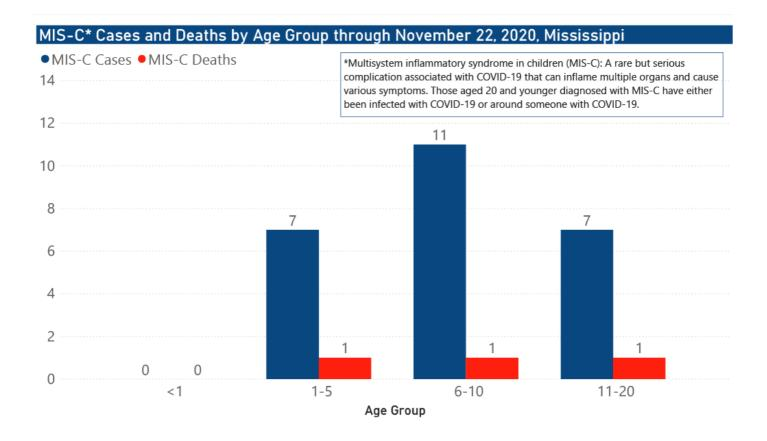


COVID-19 Cases by Gender through November 22, 2020*, Mississippi



Weekly Pediatric MIS-C Cases and Deaths

Multisystem inflammatory syndrome in children (MIS-C) is a rare but serious condition associated with COVID-19 that causes inflammation in many body parts, including the heart and other vital organs.



Weekly High Case and High Incidence Counties

Tracking counties with recent high numbers of COVID-19 cases, adjusted for population, provides insight on where local outbreaks are most serious, and where protective measures should be increased. For more accurate reporting, these weekly charts include sample collection dates only up to seven days in the past to allow for case investigation and delays in lab test reports.

Cases counts in these charts is based on the date of illness onset. If the date of illness is not known, the date the test sample was taken, or the date of test result reporting is used instead. Counts are adjusted as cases are investigated.

Counties are ranked by highest weekly case counts, and by weekly incidence (cases proportional to population). A separate table ranking all counties is also available. **All tables updated weekly**.

▶ Full tables of counties ranked by weekly incidence and cases PDF

COVID-19 High	Incidence MS	Counties Over 2 Weel	k Period (November 2-	15, 2020*)	
County	Cases (November 2-15)	Cases per 100,000 (November 2-15) ▼	Cases to Date (through November 15)	Cases per 100,000 Total	Percent Change
CARROLL	107	1075.7	653	6564.8	20%
MONTGOMERY	101	1033.2	681	6966.8	17%
MARSHALL	322	912.3	1946	5513.7	20%
ATTALA	160	880.4	986	5425.3	19%
BENTON	66	799.1	454	5497.0	17%
LEE	668	781.9	4475	5237.8	18%
TISHOMINGO	147	758.4	996	5138.5	17%
WINSTON	134	746.3	1059	5898.1	14%
PONTOTOC	238	739.7	1815	5641.2	15%
TATE	203	716.8	1523	5377.6	15%
UNION	202	701.0	1499	5202.2	16%
LAWRENCE	87	691.2	668	5307.5	15%

*based on available data as of 6pm CT Cases based on test date. Cases without test date excluded due to ongoing investigations. Table will be updated weekly. A one week lag is used for reporting.

COVID-19 Hi	gh Case MS C	ounties Over 2 Week	Period (November 2-	-15, 2020*)	
County	Cases (November 2-15) ▼	Cases per 100,000 (November 2-15)	Cases to Date (through November 15)	Cases per 100,000 Total	Percent Change
DESOTO	1167	631.0	9023	4878.7	15%
HINDS	816	352.0	9132	3938.9	10%
HARRISON	740	355.6	6553	3149.3	13%
JACKSON	686	477.7	5870	4087.3	13%
LEE	668	781.9	4475	5237.8	18%
RANKIN	621	399.9	4904	3158.3	14%
MADISON	408	383.9	4385	4126.2	10%
LAUDERDALE	384	518.0	3115	4202.4	14%
MARSHALL	322	912.3	1946	5513.7	20%
FORREST	284	379.2	3496	4667.7	9%
LAFAYETTE	280	518.3	2929	5422.2	11%
PONTOTOC	238	739.7	1815	5641.2	15%

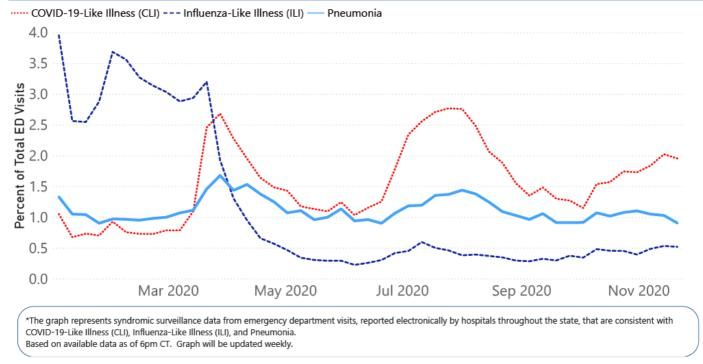
*based on available data as of 6pm CT

Cases based on test date. Cases without test date excluded due to ongoing investigations. Table will be updated weekly. A one week lag is used for reporting.

Syndromic Surveillance

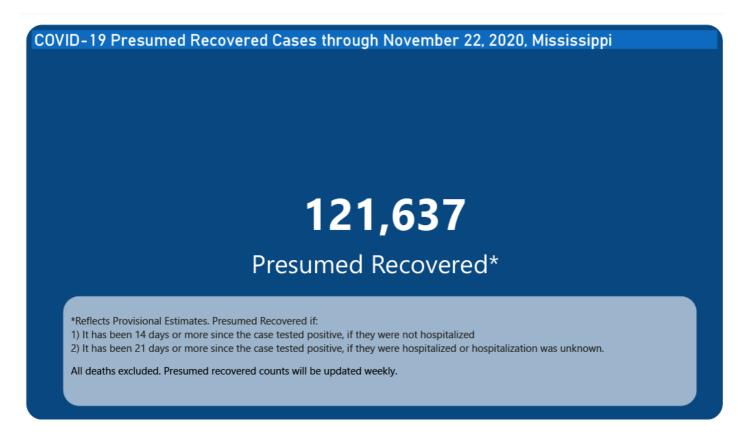
Emergency department visits by those with symptoms characteristic of COVID-19, influenza and pneumonia, updated weekly.

Percentage of Emergency Department and Clinic visits for CLI, ILI, and Pneumonia Cases Weekly Statewide Summary, January 4, 2020 - November 21, 2020



Estimated Recoveries

Presumed COVID-19 cases recovered, estimated weekly (does not include cases still under investigation).



- COVID-19 cases in the United States (CDC)
- U.S. COVID-19 Tracker (CDC)
- COVID-19 Global Case Map (Johns Hopkins University)

COVID-19 Testing

Statewide Combined Testing as of November 21

COVID-19 testing providers around the state include commercial laboratories as well as hospital labs. Combined with testing done by the MSDH Public Health Laboratory, the figures provide a complete picture of all Mississippi testing. (Updated weekly)

PCR testing detects current, active COVID-19 infection in an individual.

Antibody (serology) testing identifies individuals with past COVID-19 infection based on antibodies they develop one to three weeks after infection.

Antigen testing is another way to identify current COVID-19 infection.

	Total tests	PCR	Antibody	Antigen
MSDH Public Health Laboratory	128,300	127,057	1,243	0
Other testing providers	1,159,516	937,885	48,771	172,860
Total tests for COVID-19 statewide	1,287,816	1,064,942	50,014	172,860

MSDH Individuals Tested as of November 26

MSDH Public Health Laboratory (MPHL) testing totals as of 3 p.m. These totals are for tests performed at the MPHL only.

- Total individuals tested by the MPHL: 87,277
- Total positive individuals from MPHL tests: 9,674

Getting Tested for COVID-19

The MSDH Public Health Laboratory, its partners, and private providers are testing statewide for COVID-19.

Anyone with symptoms of fever, severe cough or severe chest pains – especially those who are older or in poor health – should make arrangements for testing with their doctor or one of the many healthcare providers now performing testing. Healthcare providers can assess your health history and symptoms, and perform testing for COVID-19 as needed. MSDH is also helping conduct free drive-up testing sites in many parts of the state. **Always call ahead to the testing provider for instructions on safely being examined before you visit for your test.**

▶ Find a COVID-19 testing provider near you

Prevention and Guidance for Individuals and the Community

» Preventive steps to take, recommendations, guidance and general information on COVID-19

Get COVID-19 e-mail updates daily with our free newsletter: email address

2020

Related resources

print

- **IT IS REAL: COVID-19 as Told by Survivors**
- Local COVID-19 Testing Providers
- COVID-19 Guidance and Prevention for Individuals and the Community Updated November 24, 2020

More topics

- ▶ [Espanol, Tieng Viet, ASL]
- County Data
- Diagnostic Testing EUA
- Handouts and Posters
- Healthcare Professionals
- Interactive Map and Charts
- Long-Term Care Outbreaks
- Prevention and Safety Guidance
- School Cases and Outbreaks
- ▶ Testing for COVID-19

FREE

Community STD/HIV Education

Up-to-date information and education for those living with STDs or HIV, or fighting against it.

Sessions monthly

LEARN MORE

AGENCY	
About Us	
Administration	
Board of Health	
County Offices	
Institutional Review	
Jobs	
Locations	
Public Health Laboratory	
RFPs/Grants	
More »	
Intranet	
OHIT+ER Service Center	
Webmail	

INFORMATION

Calendar of Events

Phone Numbers

I NEED A ...

Certificate of Need Children's Health Insurance Food Permit **Professional License**

PUBLICATIONS



