





Menu



Coronavirus Disease 2019 (COVID-19)

Updated April 30, 2021

Healthcare Professionals

Guidance and more→

- ▶ Healthcare guidance
- ▶ Electronic reporting
- Vaccine providers
- Specimens
- Lab dropoff
- ▶ Facilities guidance
- MS-HAN Alerts

ALL HEALTHCARE

Current Cases and **Statistics**

County and state data -

- Latest update
- State data and reports
- County data
- Charts and maps
- Hospitalizations
- Lab testing
- ▶ Recoveries

ALL STATISTICS

Vaccination, Safety and Testing

Stopping the spread →

- Vaccinations
- Getting tested
- Personal protection
- Gatherings and events

- Business and community
- School guidelines
- Long-term care facilities

ALL GUIDANCE

Mississippi COVID-19 Vaccine Confidence Survey: Read the summary »

Small gatherings and activities without a mask are safe for those who are fully vaccinated. Learn more »

General Information

- ▶ Mississippi COVID-19 Hotline (7 days a week, 7 a.m.-7 p.m.): 877-978-6453
- ▶ COVID-19 overview, questions and answers, and resources in other languages

COVID-19 in Mississippi

New Cases and Deaths as of April 29

NEW CASES 246 New COVID-19 positive test results reported to MSDH as of 3 p.m. yesterday. TOTAL MISSISSIPPI CASES 311,900

_

NEW DEATHS

New COVID-19 related deaths reported to MSDH as of 3 p.m. yesterday.

Three deaths occurred on April 28 in the counties below:

► County list

One death occurred on March 20, identified from death certificate reports.

► County list

TOTAL MISSISSIPPI DEATHS

7,199

► Totals by county

LTC OUTBREAKS

28

Current outbreaks in long-term care (LTC) facilities only. (See LTC facility outbreak definition.)

► Cases by county

About our case counts: We currently update our case totals each weekday based on test results from the previous day (or weekend). Outside laboratories also report positive test results to us, which are included in our totals. Multiple positive tests for the same individual are counted only once. County case numbers and deaths may change as investigation finds new or additional information.

Statewide COVID-19 Data and Reports

- ▶ K-12 School Reports
 Weekly COVID-19 cases, outbreaks and exposure reported by Mississippi schools
- ▶ Long-Term Care Facility and Residential Care Facility COVID-19 Reports
 Data reported directly to MSDH by the facility; cases and deaths in these reports may not yet be included in our totals of lab-reported cases.
- Ongoing Outbreaks in Nursing Homes
 A wide variety of data from the Centers for Medicare and Medicaid (CMS)
- Deaths from COVID-19 and Other Causes PDF
 Provisional counts by week of deaths from COVID-19, pneumonia/influenza, and heart disease
- Laboratory Testing
 Number and type of COVID-19 tests performed
- Mississippi COVID-19 Vaccination Report PDF
 Vaccinations distributed and administered as reported to MSDH by vaccination providers
- Statewide data charts

County COVID-19 Data

Variant Strains

▶ COVID-19 cases by variant type PDF cases by county, updated weekly

Race and Ethnicity

▶ Total COVID-19 cases and deaths by county, race and ethnicity PDF Current and past data tables, updated weekdays

Data Snapshots for Individual Counties

▶ Weekly COVID-19 snapshots for each Mississippi county

High Cases and Incidence

- Map of Mississippi counties by 7-day incidence
- ▶ Table of counties ranked by weekly cases and incidence

Cumulative Cases and Deaths by County

Totals of all reported COVID-19 cases, including those in long-term care (LTC) facilities.

The numbers in this table are provisional. County case numbers and deaths may change as investigation finds new or additional information.

Long-term care case updates have been delayed pending data review.

County	Total Cases	Total Deaths
Adams	2567	82
Alcorn	3097	68
Amite	1227	41
Attala	2142	73
Benton	984	25
Bolivar	4793	131
Calhoun	1685	32
Carroll	1215	27
Chickasaw	2065	57
Choctaw	752	18
Claiborne	1021	30
Clarke	1782	79
Clay	1843	54
Coahoma	2931	79
Copiah	2957	65
Covington	2560	80
De Soto	21321	256
Forrest	7620	149
Franklin	831	23
Total	311,900	7,199

County	Total Cases	Total Deaths
George	2452	47
Greene	1300	33
Grenada	2590	85
Hancock	3759	86
Harrison	17735	306
Hinds	20214	414
Holmes	1882	72
Humphreys	953	32
Issaquena	168	6
Itawamba	2990	77
Jackson	13363	246
Jasper	2206	48
Jefferson	651	28
Jefferson Davis	1067	32
Jones	8354	163
Kemper	958	28
Lafayette	6142	118
Lamar	6191	85
Lauderdale	7218	240
Lawrence	1281	23
Leake	2640	73
Lee	9944	171
Leflore	3484	125
Lincoln	3928	110
Lowndes	6348	144
Madison	10035	215
Marion	2684	80
Marshall	4368	103
Monroe	4084	133
Montgomery	1262	42
Neshoba	4021	176
Newton	2470	61
Total	311,900	7,199

County	Total Cases	Total Deaths
Noxubee	1268	34
Oktibbeha	4593	98
Panola	4530	103
Pearl River	4482	144
Perry	1259	38
Pike	3280	105
Pontotoc	4188	72
Prentiss	2780	59
Quitman	795	16
Rankin	13520	278
Scott	3139	73
Sharkey	501	17
Simpson	2935	88
Smith	1619	34
Stone	1808	33
Sunflower	3346	90
Tallahatchie	1771	40
Tate	3309	84
Tippah	2868	68
Tishomingo	2244	67
Tunica	1044	25
Union	4079	76
Walthall	1335	45
Warren	4348	119
Washington	5313	133
Wayne	2622	41
Webster	1145	32
Wilkinson	665	30
Winston	2267	81
Yalobusha	1617	36
Yazoo	3095	69
Total	311,900	7,199

Mississippi investigates and reports both probable and confirmed cases and deaths according to the CSTE case definition.

	Confirmed	Probable	Total
Cases	190,713	121,187	311,900
Deaths	4,969	2,230	7,199

Confirmed cases and deaths are generally determined by positive PCR tests, which detect the presence of ongoing coronavirus infection.

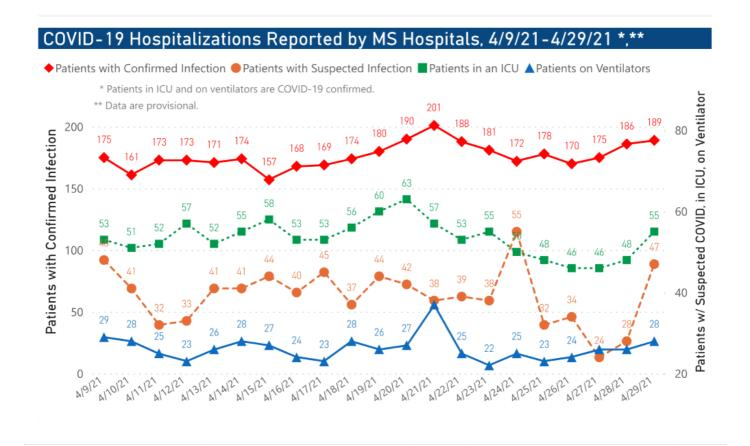
Probable cases are those who test positive by other testing methods such as antibody or antigen, and have recent symptoms consistent with COVID-19, indicating a recent infection.

Probable deaths are those individuals with a designation of COVID-19 as a cause of death on the death certificate, but where no confirmatory testing was performed.

Mississippi COVID-19 Data Charts and Maps


Hospitalizations and Bed Availability

▶ View interactive hospitalization charts




Hospitalization Trend to Date

Updated weekly



Hospital Bed Availability

Updated weekdays (interactive)



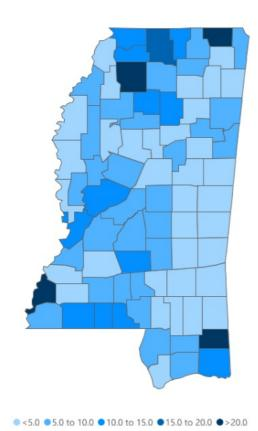
Daily Case Maps

View all interactive maps

Recent COVID-19 Activity

The chart below shows counties according to COVID-19 incidence (cases by population) over the last 7 days. Also see weekly county incidence tables

Mississippi COVID-19 Cases Incidence Rate * as of April 29, 2021



Mississippi

7 Day Average **New Cases**

7 Day Average Incidence Rate *

221.6

7.4

Cumulative Cases 2019 Estimated Population

311,900

2,976,149

County	Incidence Rate	New Cases (7-Day Avg)	2019 Est. Population
Adams	43.8	13.4	30,693
Panola	23.4	8.0	34,192
Alcorn	20.9	7.7	36,953
George	20.4	5.0	24,500
Marshall	19.4	6.9	35,294
Simpson	13.9	3.7	26,658
Benton	13.8	1.1	8,259
Pike	13.1	5.1	39,288
Amite	12.8	1.6	12,297
DeSoto	12.6	23.3	184,945

^{*} Based on average daily new cases of past 7 days per 100,000 population.

Cumulative COVID-19 Cases

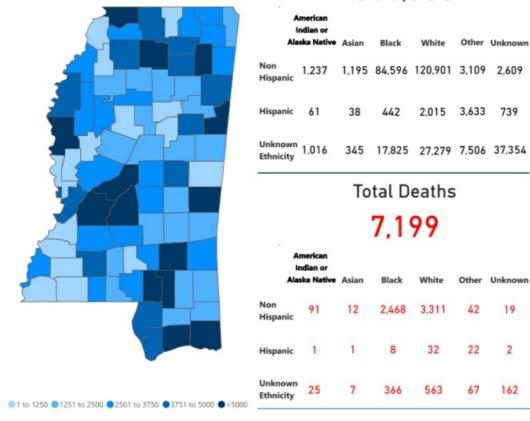
Total cases and deaths by county since the start of the pandemic. Also see weekly estimate of recoveries

Mississippi COVID-19 Cases and Deaths by Race with Ethnicity as of 3 pm CT, April 29, 2021

Mississippi

Total Cases

311,900

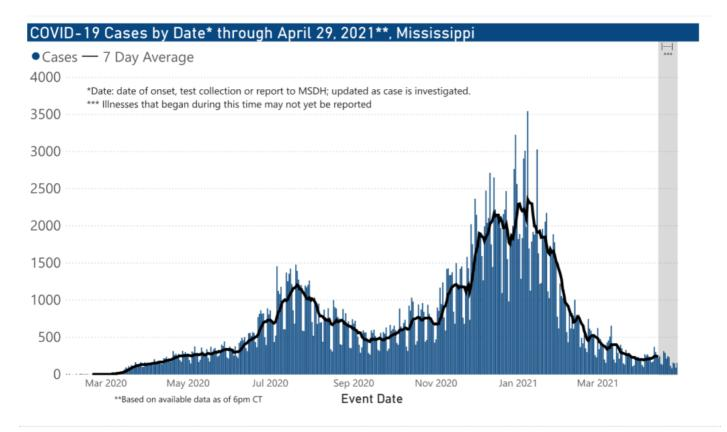


Daily Statewide Data Charts

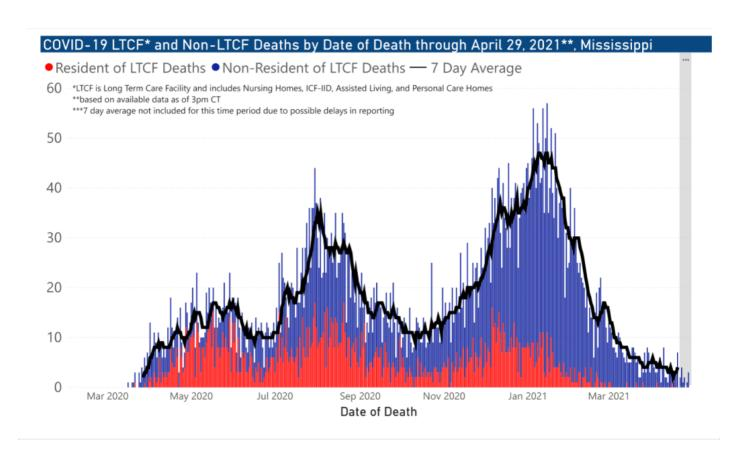
Our state case map and other data charts are also available in interactive form.

▶ View interactive epidemiological and surveillance charts

The charts below are based on available data at the time of publication. Charts do **not** include cases where insufficient details of the case are known.



Note: Values up to two weeks in the past on the chart of Cases by Date above can change as we update it with new information from disease investigation.



Weekly Statewide Data Charts

Includes:

• Cases, deaths and hospitalizations, analyzed by age, race/ethnicity, gender and other factors

- MIS-C cases and deaths
- Counties with high COVID-19 cases and incidence
- Syndromic surveillance
- ► All weekly charts

Estimated Recoveries

Presumed COVID-19 cases recovered, estimated weekly (does not include cases still under investigation).

COVID-19 Presumed Recovered Cases through April 26, 2021, Mississippi

300,323

Presumed Recovered*

*Reflects Provisional Estimates. Presumed Recovered if:

- 1) It has been 14 days or more since the case tested positive, if they were not hospitalized
- 2) It has been 21 days or more since the case tested positive, if they were hospitalized or hospitalization was unknown.

All deaths excluded. Presumed recovered counts will be updated weekly.

U.S. and World Cases

- COVID-19 cases in the United States (CDC)
- ▶ U.S. COVID-19 Tracker (CDC)
- COVID-19 Global Case Map (Johns Hopkins University)

COVID-19 Testing

Statewide Combined Testing as of April 25 (revised)

COVID-19 testing providers around the state include commercial laboratories, hospital labs and the MSDH Public Health Laboratory results from all these sources are combined in the table below. (Updated weekly)

PCR testing detects current, active COVID-19 infection in an individual.

Antibody (serology) testing identifies individuals with past COVID-19 infection based on antibodies they develop one to

three weeks after infection.

Antigen testing is another way to identify current COVID-19 infection.

Serology (antibody) tests	91,328
Antigen tests	845,278
Total tests	2,703,122

▶ Getting tested for COVID-19

Prevention and Guidance for Individuals and the Community

▶ Preventive steps to take, recommendations, guidance and general information on COVID-19

Last reviewed on Mar 5,

2020 error on this email page print

Related resources

- **▶ Free COVID-19 Testing and Local Testing Providers**
- ▶ COVID-19 Guidance and Prevention for Individuals and the Community Updated April 28, 2021

More topics

- ▶ [Espanol, Tieng Viet, ASL]
- County Data
- ▶ Handouts and Posters
- ▶ Healthcare Professionals
- ▶ Interactive Maps and Charts
- ▶ Prevention and Safety Guidance
- School Cases and Outbreaks
- Statewide COVID-19 Data
- ▶ Testing for COVID-19
- ▶ Vaccination Against COVID-19

Get COVID-19 e-mail updates daily with our free newsletter: email address +

Free COVID-19 Rapid Testing

Free drive-through testing open to the public No symptoms required for college students and others

Check our weekly schedule of free testing locations statewide

FULL INFORMATION

AGENCY About Us
Administration
Board of Health
County Offices
Institutional Review
Jobs
Locations
Public Health Laboratory
RFPs/Grants
More »
Intranet
OHIT+ER Service Center
Webmail
Apps Apps
Calendar of Events
Contact Us
Meetings
Health Resources
Hotlines
Locations
News
Newsletter
Phone Numbers
Español
I NEED A
Birth Certificate
Certificate of Need
Children's Health Insurance
Complaint Form
Criminal History Check
Death Certificate
Divorce Record
Food Permit
Immunization Record
J-1 Visa
License Verification
Marriage Record
Professional License

PUBLICATIONS









