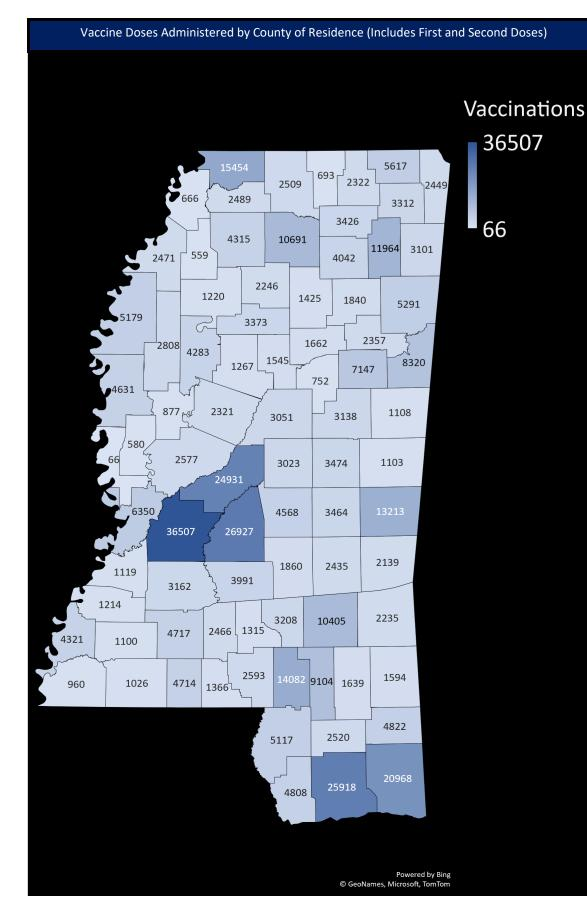
## Mississippi State Department of Health COVID-19 Vaccination Reporting Updated February 13, 2021

Vaccine providers administering COVID-19 vaccine are required to report the doses administered to the Mississippi Immunization Information Exchange (MIIX), the statewide immunization registry, within 24 hours after administration



Total Reported Vaccinations by Mississippi Providers		
First Doses Administered	316,488	
Second Doses Administered (Fully Vaccinated)	120,032	
Total Doses Administered	436,520	

Vaccine Doses Distributed			
Fed. Pharmacy Partnership LTCF (CVS/Walgreens)	98,475		
Mississippi Enrolled Providers*	564,175		
Total	662,650		

\*includes hospitals, private clinics, and MSDH drive through clinics

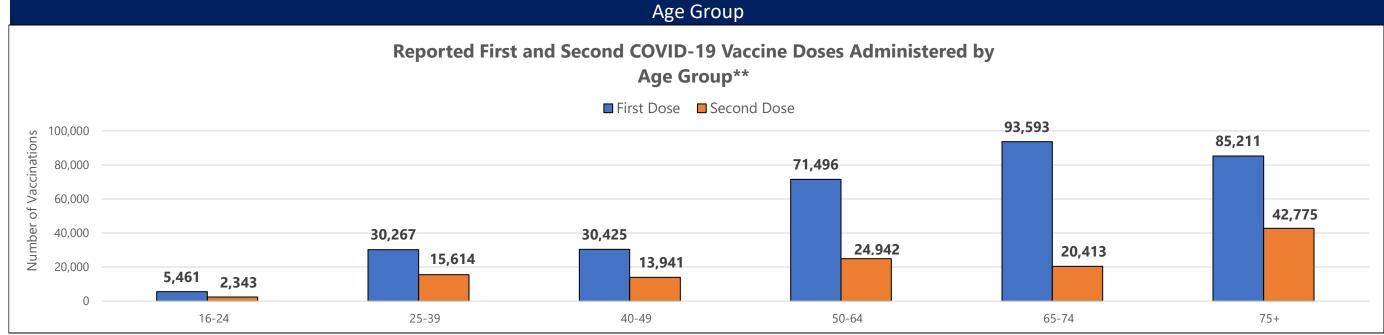
Vaccine Doses Administered by Facility			
Facility	First Dose	Second Dose	
Hospital	75,871	47,373	
Fed. Pharmacy Partnership LTCF (CVS/Walgreens)	27,596	13,763	
MSDH/Drive Throughs	142,650	35,712	
Clinics	68,722	22,864	
Pharmacies	1,649	320	

Race*				
Race	First Dose	Second Dose	Vaccinations	% of Vaccinations
White	178,411	72,821	251,232	71%
Black	55,801	14,495	70,296	20%
Asian	3,639	1,462	5,101	1%
AIAN**	304	101	405	0%
Pacific Islander	157	67	224	0%
Multi-racial	49	41	90	0%
Other	19,356	5,636	24,992	7%

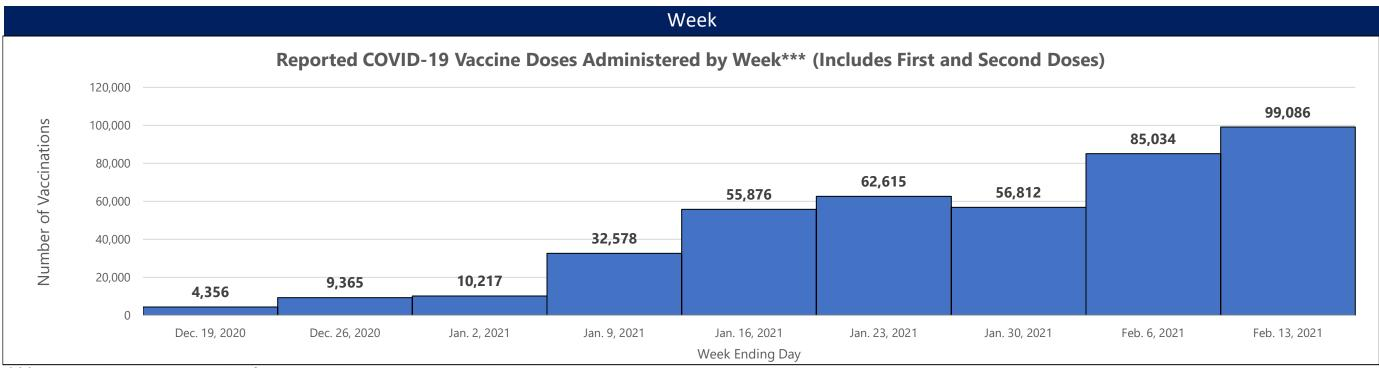
\*Those with unknown race are excluded

\*\*American Indian and Alaskan Native

Ethnicity				
Ethnicity	First Dose	Second Dose	Vaccinations	% of Vaccinations
Not Hispanic	280,409	106,027	386,436	89%
Hispanic	2,602	882	3,484	1%
Unknown	33,481	13,123	46,604	11%



\*\*Those with unknown ages are excluded



\*\*\*Those with unknown week of vaccine administration are excluded