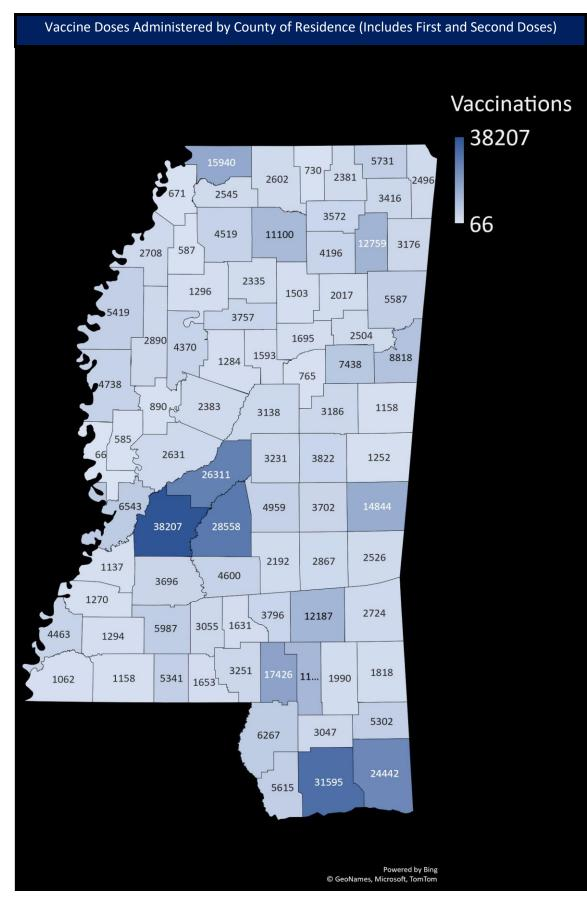
## Mississippi State Department of Health COVID-19 Vaccination Reporting Updated February 21, 2021

Vaccine providers administering COVID-19 vaccine are required to report the doses administered to the Mississippi Immunization Information Exchange (MIIX), the statewide immunization registry, within 24 hours after administration



Total Reported Vaccinations by Mississippi Providers		
First Doses Administered	336,932	
Second Doses Administered (Fully Vaccinated)	142,031	
Total Doses Administered	478,963	

Vaccine Doses Distributed	
Fed. Pharmacy Partnership LTCF (CVS/Walgreens)	88,725
Mississippi Enrolled Providers*	636,230
Total	724,995

\*includes hospitals, private clinics, and MSDH drive through clinics

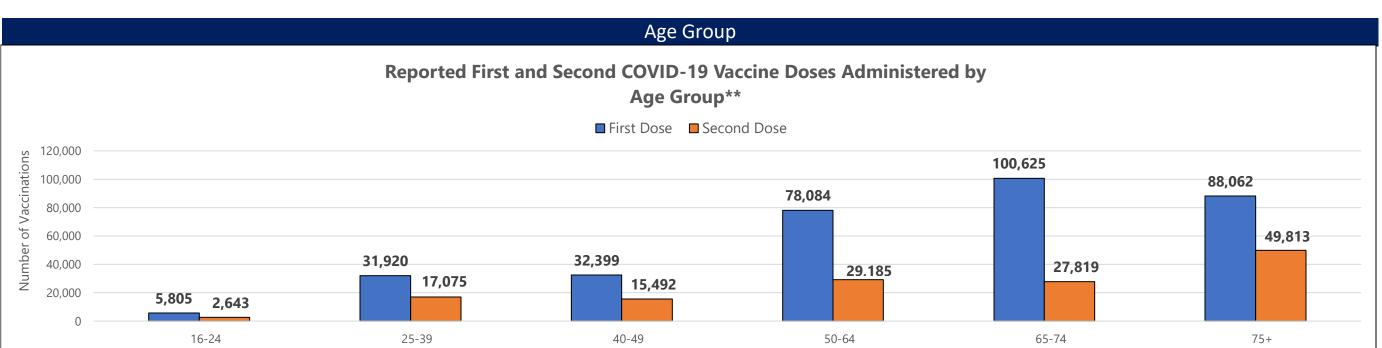
Vaccine Doses Administered by Facility				
Facility	First Dose	Second Dose		
Hospital	78,129	54,691		
Fed. Pharmacy Partnership LTCF (CVS/Walgreens)	28,577	17,085		
MSDH/Drive Throughs	150,866	41,976		
Clinics	73,538	27,773		
Pharmacies	5,822	506		

		Race*		
Race	First Dose	<b>Second Dose</b>	Vaccinations	% of Vaccinations
White	193,042	86,083	279,125	72%
Black	61,942	17,457	79,399	20%
Asian	3,904	1,676	5,580	1%
AIAN**	339	122	461	0%
Pacific Islander	182	81	263	0%
Multi-racial	51	43	94	0%
Other	17,835	6,250	24,085	6%

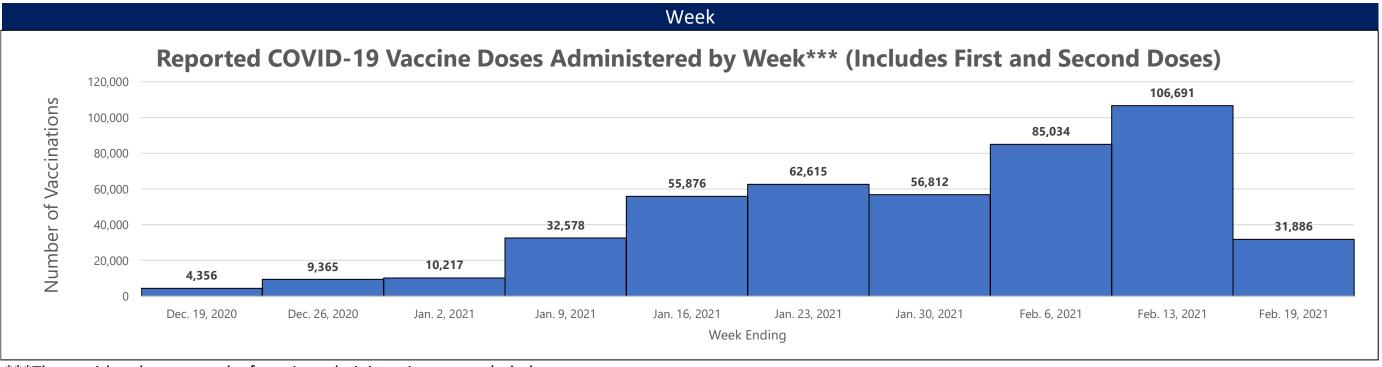
<sup>\*</sup>Those with unknown race are excluded

<sup>\*\*</sup>American Indian and Alaskan Native

Ethnicity					
Ethnicity	First Dose	<b>Second Dose</b>	Vaccinations	% of Vaccinations	
Not Hispanic	298,511	125,439	423,950	89%	
Hispanic	3,061	1,050	4,111	1%	
Unknown	35,365	15,542	50,907	11%	



<sup>\*\*</sup>Those with unknown ages are excluded



<sup>\*\*\*</sup>Those with unknown week of vaccine administration are excluded