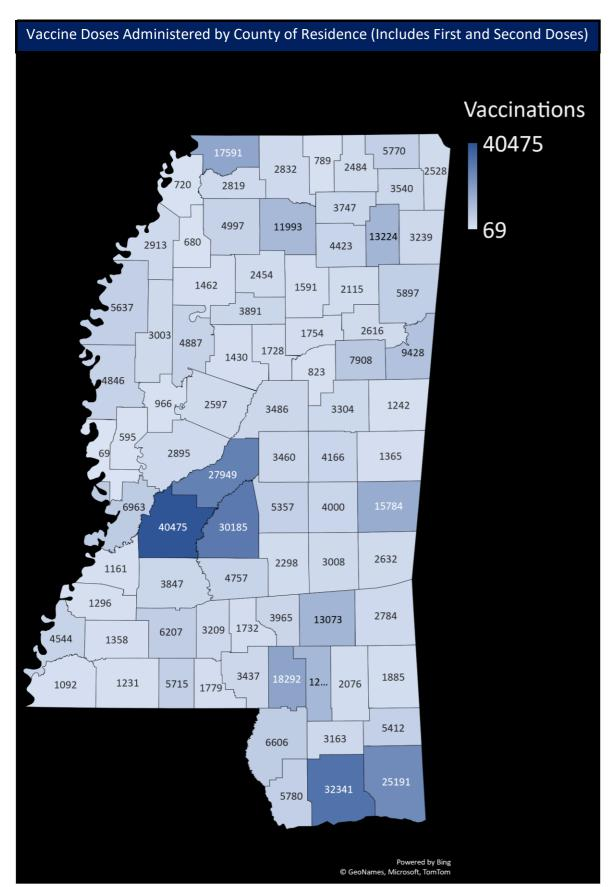
## Mississippi State Department of Health COVID-19 Vaccination Reporting Updated as of 9a.m. February 23, 2021

Vaccine providers administering COVID-19 vaccine are required to report the doses administered to the Mississippi Immunization Information Exchange (MIIX), the statewide immunization registry, within 24 hours after administration



Total Reported Vaccinations by Mississippi Providers		
People Receiving One or More Doses	349,506	
People Receiving Two Doses	156,474	
Total Doses Administered	505,980	

Vaccine Doses Distributed			
Fed. Pharmacy Partnership LTCF (CVS/Walgreens)	88,725		
Mississippi Enrolled Providers*	688,610		
Total	777.335		

<sup>\*</sup>includes hospitals, private clinics, and MSDH drive through clinics

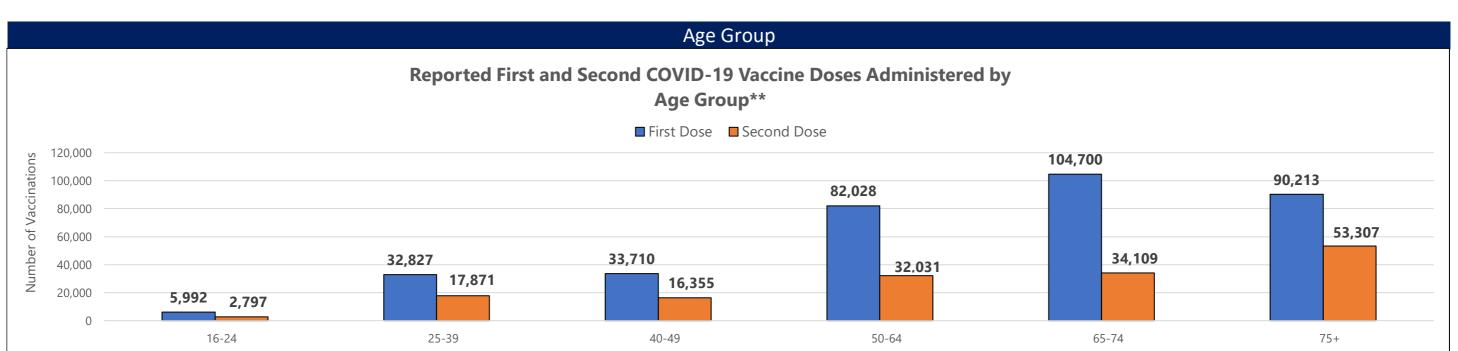
Vaccine Doses Administered by Facility				
Facility	First Dose	Second Dose		
Hospital	78,721	56,339		
Fed. Pharmacy Partnership LTCF (CVS/Walgreens)	28,769	17,713		
MSDH/Drive Throughs	159,981	50,624		
Clinics	75,269	31,174		
Pharmacies	6,766	624		

Race*					
Race	First Dose	Second Dose	Vaccinations	Vaccination%	
White	201,185	95,492	296,677	72%	
Black	66,345	20,097	86,442	21%	
Asian	4,067	1,873	5,940	1%	
AIAN**	357	138	495	0%	
Pacific Islander	195	90	285	0%	
Multi-racial	51	44	95	0%	
Other	16,925	6,559	23,484	6%	

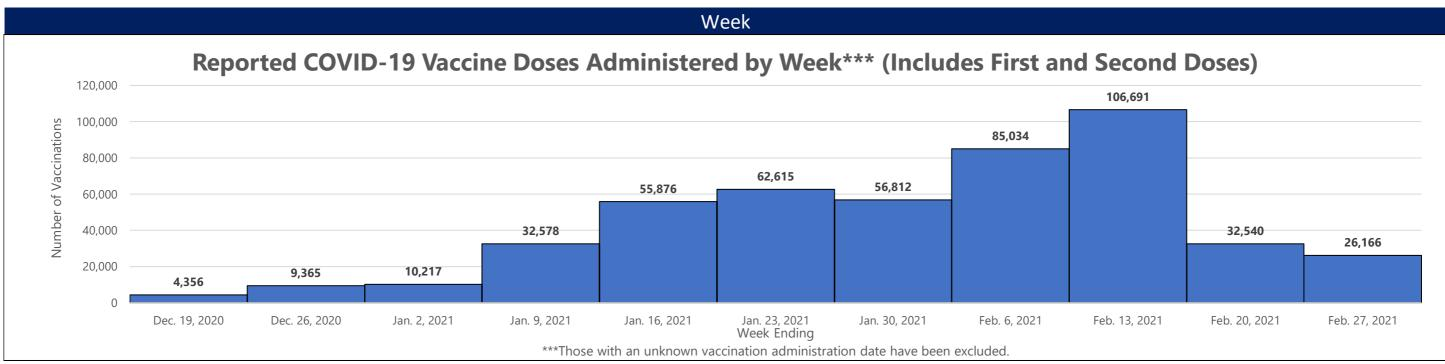
<sup>\*</sup>Those with unknown race are excluded

<sup>\*\*</sup>American Indian and Alaskan Native

Ethnicity					
Ethnicity	First Dose	Second Dose	Vaccinations	Vaccination%	
Not Hispanic	311,133	139,028	450,161	89%	
Hispanic	3,237	1,148	4,385	1%	
Unknown	35,141	16,298	51,439	10%	



<sup>\*\*</sup>Those with unknown ages are excluded



<sup>\*\*\*</sup>Those with unknown week of vaccine administration are excluded