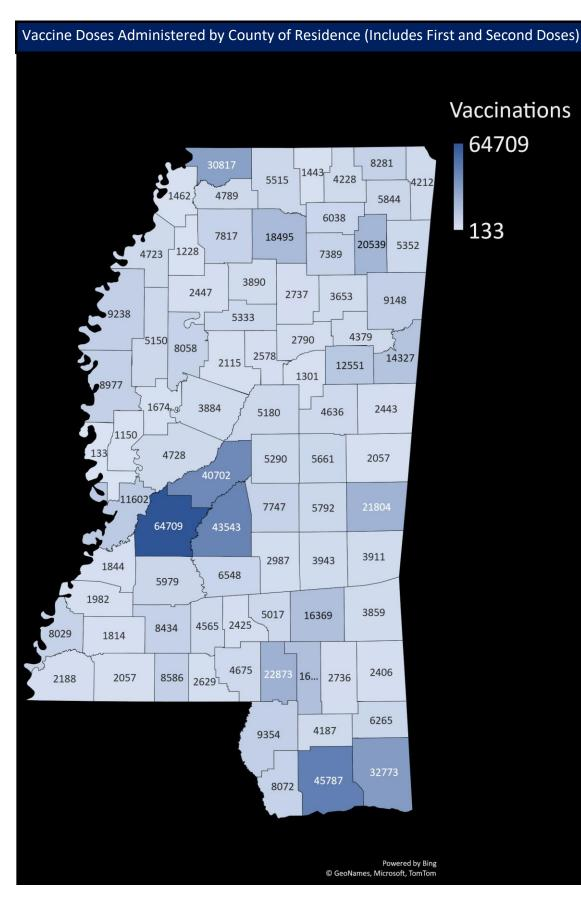
## Mississippi State Department of Health COVID-19 Vaccination Reporting Updated as of 8a.m. March 8, 2021

Vaccine providers administering COVID-19 vaccine are required to report the doses administered to the Mississippi Immunization Information Exchange (MIIX), the statewide immunization registry, within 24 hours after administration



Total Reported Vaccinations by Mississippi Providers			
Total Doses Administered	758,262		
People Receiving One or More Doses	488,215		
People Fully Vaccinated*	275,575		
*Two doses of Pfizer/Moderna or one dose of Janssen (Johnson and Johnson) vaccine			

Vaccine Doses Distributed			
Fed. Pharmacy Partnership LTCF (CVS/Walgreens)	88,725		
Mississippi Enrolled Providers*	966,440		
Total	1,055,165		

\*includes hospitals, private clinics, and MSDH drive through clinics

Vaccine Doses Administered by Facility			
Facility	First Dose	Second Dose	
Hospital	93,969	74,322	
Fed. Pharmacy Partnership LTCF (CVS/Walgreens)	32,177	24,538	
MSDH/Drive Throughs	234,429	109,712	
Clinics	103,922	60,331	
Pharmacies	23,718	1,144	

Race*					
Race	<b>Received One or More Doses</b>	Fully Vaccinated	Vaccinations	Vaccination%	
White	299,442	179,767	479,209	66%	
Black	129,473	53,129	182,602	25%	
Asian	6,558	3,289	9,847	1%	
AIAN**	589	258	847	0%	
Pacific Islander	309	154	463	0%	
Multi-racial	61	47	108	0%	
Other	31,001	19,531	50,532	7%	

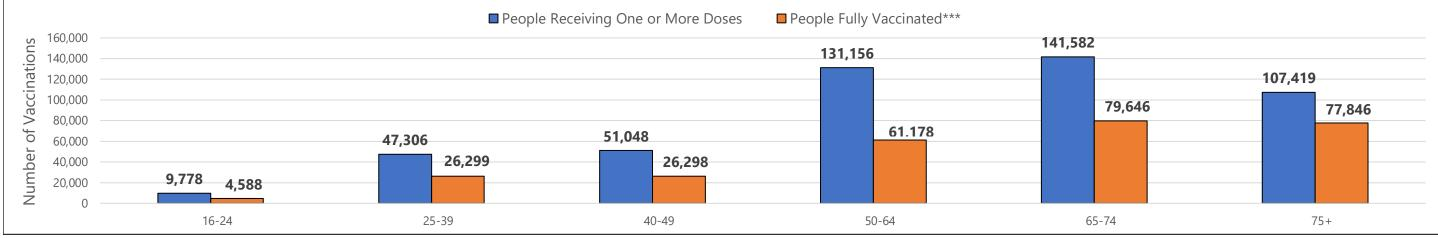
\*Those with unknown race are excluded

\*\*American Indian and Alaskan Native

Ethnicity					
Ethnicity	Received One or More Doses	Fully Vaccinated	Vaccinations	Vaccination%	
Not Hispanic	439,839	242,283	682,122	90%	
Hispanic	5,533	2,156	7,689	1%	
Unknown	42,849	25,608	68,457	9%	

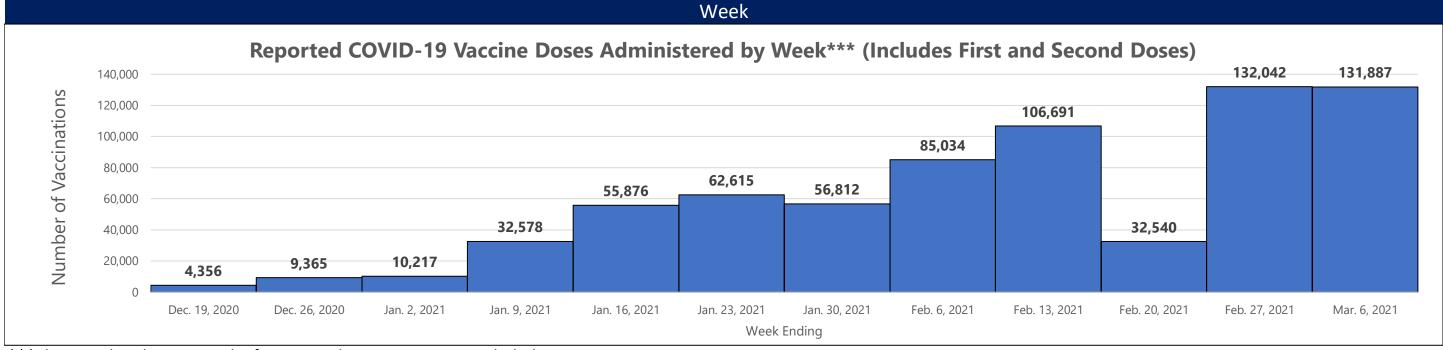
## Reported People Receiving One or More Doses and People Fully Vaccinated by

Age Group\*\*



\*\*Those with unknown ages are excluded

\*\*\*Two doses of Pfizer/Moderna or one dose of Janssen (Johnson and Johnson) vaccine



<sup>\*\*\*</sup>Those with unknown week of vaccine administration are excluded