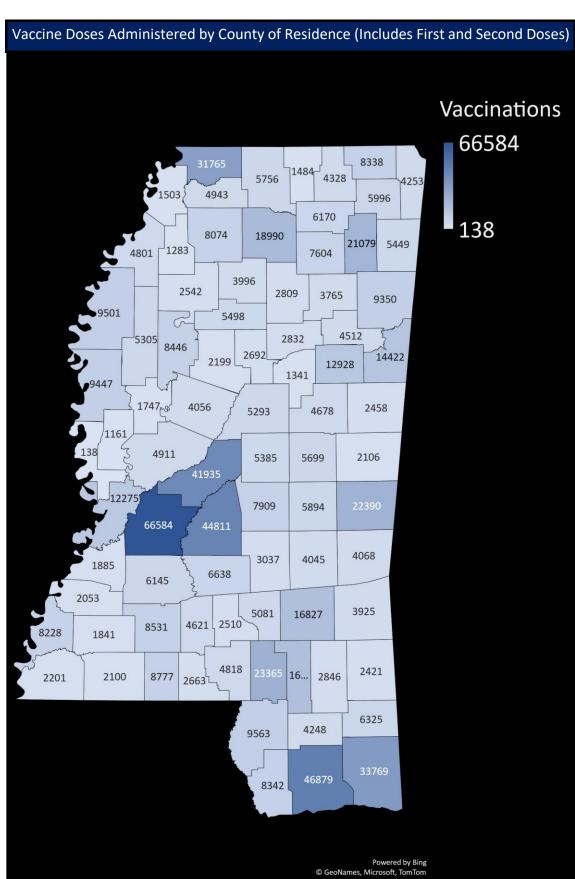
Mississippi State Department of Health COVID-19 Vaccination Reporting

Updated as of 8a.m. March 9, 2021

Vaccine providers administering COVID-19 vaccine are required to report the doses administered to the Mississippi Immunization Information Exchange (MIIX), the statewide immunization registry, within 24 hours after administration



Total Reported Vaccinations by Mississippi Providers			
Total Doses Administered	778,948		
People Receiving One or More Doses	502,177		
People Fully Vaccinated*	285,231		

*Two doses of Pfizer/Moderna or one dose of Janssen (Johnson and Johnson) vaccine

Vaccine Doses Distributed			
Fed. Pharmacy Partnership LTCF (CVS/Walgreens)	88,725		
Mississippi Enrolled Providers*	966,440		
Total	1,055,165		

*includes hospitals, private clinics, and MSDH drive through clinics

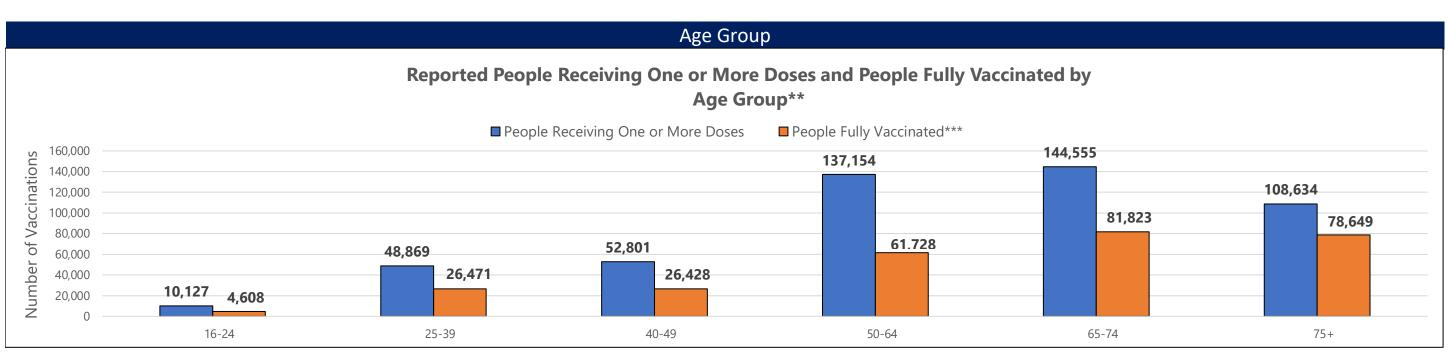
Vaccine Doses Administered by Facility			
Facility	First Dose	Second Dose	
Hospital	95,194	74,917	
Fed. Pharmacy Partnership LTCF (CVS/Walgreens)	32,361	24,623	
MSDH/Drive Throughs	241,739	114,895	
Clinics	107,287	61,176	
Pharmacies	25,596	1,160	

Race*					
Race	Received One or More Doses	Fully Vaccinated	Vaccinations	Vaccination%	
White	305,241	184,985	490,226	66%	
Black	134,181	55,859	190,040	26%	
Asian	6,773	3,411	10,184	1%	
AIAN**	612	272	884	0%	
Pacific Islander	312	162	474	0%	
Multi-racial	62	49	111	0%	
Other	32,169	20,417	52,586	7%	

^{*}Those with unknown race are excluded

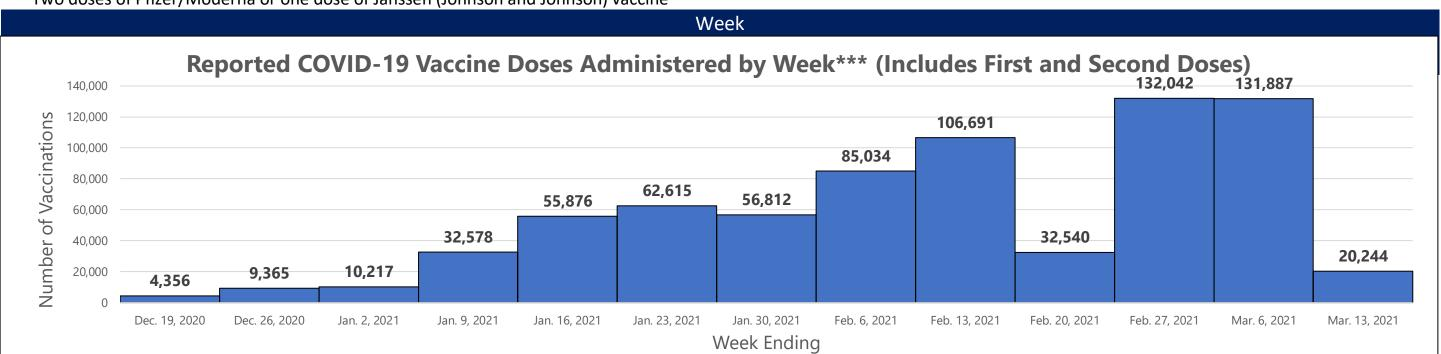
^{**}American Indian and Alaskan Native

Ethnicity					
Ethnicity	Received One or More Doses	Fully Vaccinated	Vaccinations	Vaccination%	
Not Hispanic	452,495	251,302	703,797	90%	
Hispanic	5,832	2,258	8,090	1%	
Unknown	43,856	26,153	70,009	9%	



^{**}Those with unknown ages are excluded

***Two doses of Pfizer/Moderna or one dose of Janssen (Johnson and Johnson) vaccine



^{***}Those with unknown week of vaccine administration are excluded