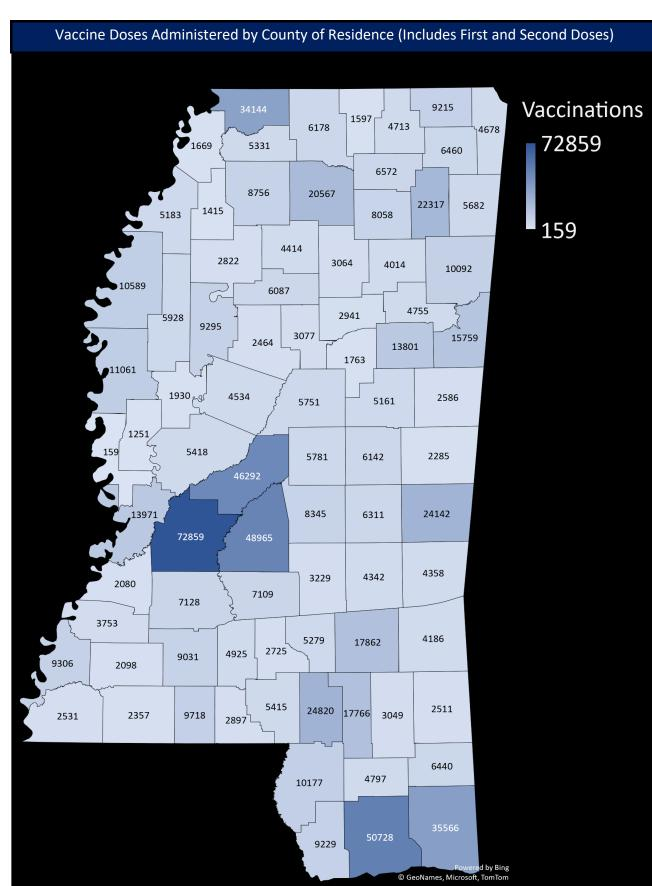
## Mississippi State Department of Health COVID-19 Vaccination Reporting

Updated as of 8a.m. March 11, 2021

Vaccine providers administering COVID-19 vaccine are required to report the doses administered to the Mississippi Immunization Information Exchange (MIIX), the statewide immunization registry, within 24 hours after administration



Total Reported Vaccinations by Mississippi Providers		
Total Doses Administered	823,691	
People Receiving One or More Doses	534,573	
People Fully Vaccinated*	302,524	

\*Two doses of Pfizer/Moderna or one dose of Janssen (Johnson and Johnson) vaccine

Vaccine Doses Distributed			
Fed. Pharmacy Partnership LTCF (CVS/Walgreens)	88,725		
Mississippi Enrolled Providers*	991,590		
Total	1,080,315		

\*includes hospitals, private clinics, and MSDH drive through clinics

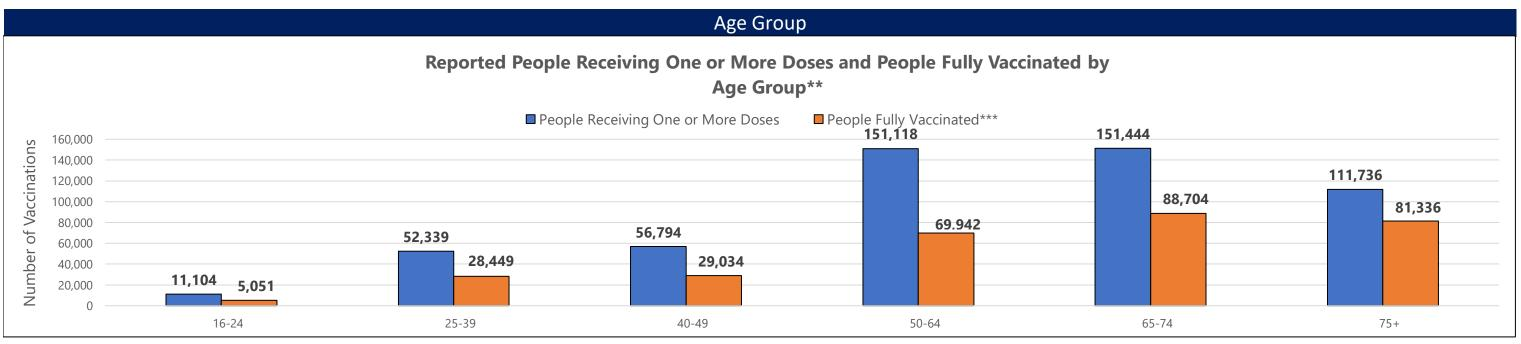
Vaccine Doses Administered by Facility			
Facility	First Dose	Second Dose	
Hospital	98,850	76,475	
Fed. Pharmacy Partnership LTCF (CVS/Walgreens)	32,882	24,708	
MSDH/Drive Throughs	255,702	123,116	
Clinics	116,980	63,571	
Pharmacies	30,158	1,248	

Race*					
Race	Received One or More Doses	<b>Fully Vaccinated</b>	Vaccinations	Vaccination%	
White	321,395	198,598	519,993	65%	
Black	146,600	63,451	210,051	26%	
Asian	7,314	3,790	11,104	1%	
AIAN**	655	306	961	0%	
Pacific Islander	346	175	521	0%	
Multi-racial	64	50	114	0%	
Other	34,191	21,165	55,356	7%	

<sup>\*</sup>Those with unknown race are excluded

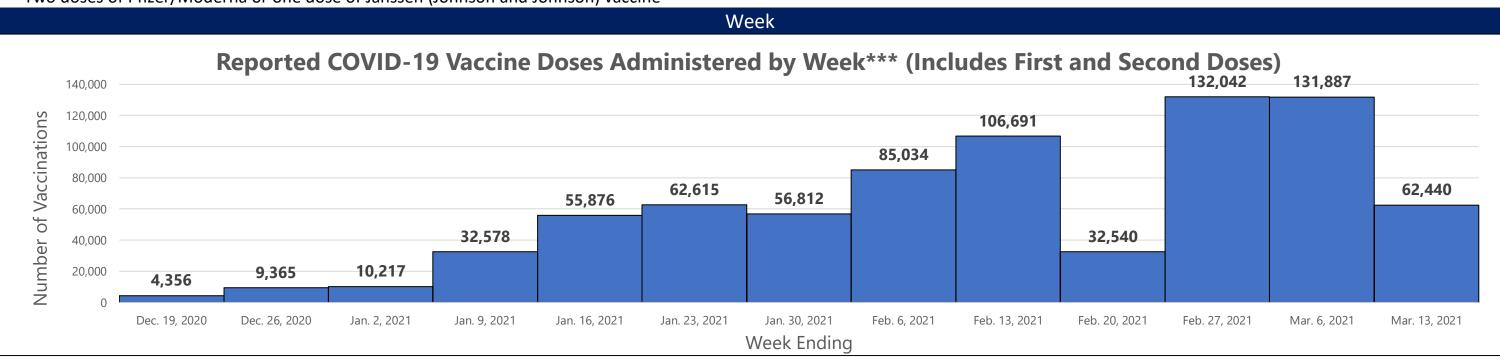
<sup>\*\*</sup>American Indian and Alaskan Native

Ethnicity					
Ethnicity	Received One or More Doses	<b>Fully Vaccinated</b>	Vaccinations	Vaccination%	
Not Hispanic	481,689	272,816	754,505	90%	
Hispanic	6,559	2,665	9,224	1%	
Unknown	46,333	27,043	73,376	9%	



<sup>\*\*</sup>Those with unknown ages are excluded

<sup>\*\*\*</sup>Two doses of Pfizer/Moderna or one dose of Janssen (Johnson and Johnson) vaccine



<sup>\*\*\*</sup>Those with unknown week of vaccine administration are excluded