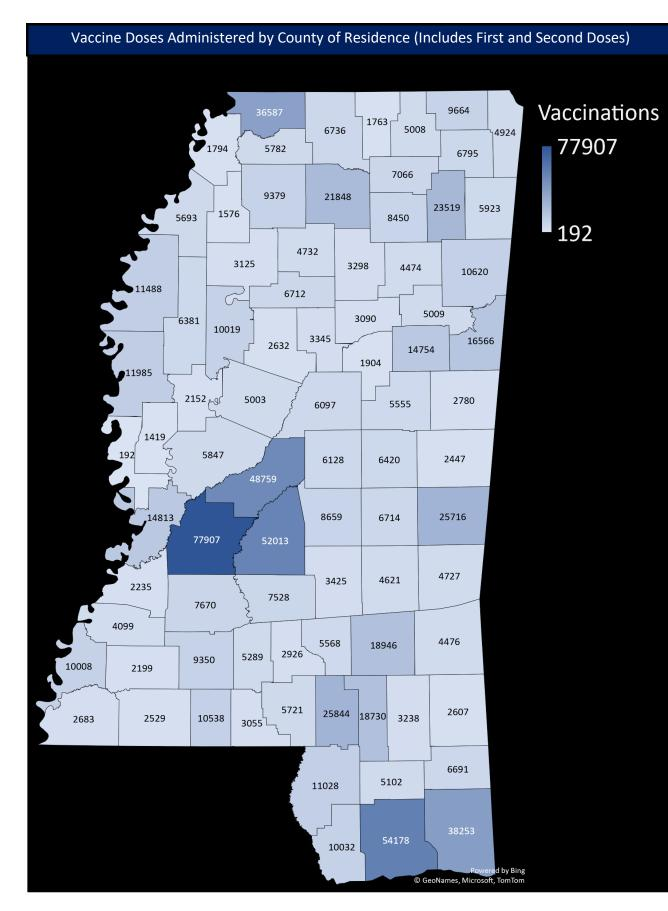
Mississippi State Department of Health COVID-19 Vaccination Reporting Updated as of 8a.m. March 13, 2021

Vaccine providers administering COVID-19 vaccine are required to report the doses administered to the Mississippi Immunization Information Exchange (MIIX), the statewide immunization registry, within 24 hours after administration



| Total Reported Vaccinations by Mississippi Providers | | | |
|---|---------|--|--|
| Total Doses Administered | 878,103 | | |
| People Receiving One or More Doses | 574,048 | | |
| People Fully Vaccinated* | 321,138 | | |
| *Two doses of Pfizer/Moderna or one dose of Janssen (Johnson and Johnson) vaccine | | | |
| | | | |

| Vaccine Doses Distributed | | | |
|--|-----------|--|--|
| Fed. Pharmacy Partnership LTCF (CVS/Walgreens) | 88,725 | | |
| Mississippi Enrolled Providers* | 1,032,470 | | |
| Total | 1,121,195 | | |

*includes hospitals, private clinics, and MSDH drive through clinics

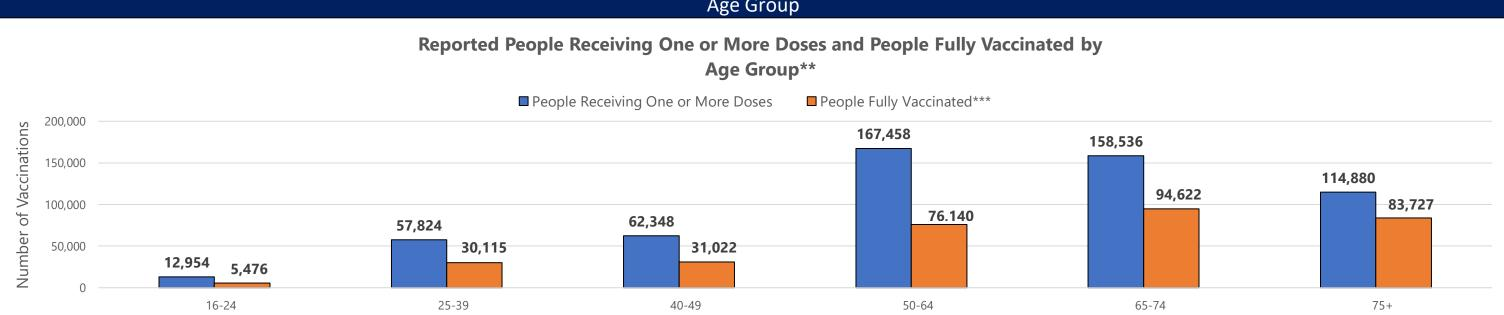
| Vaccine Doses Administered by Facility | | | |
|--|------------|-------------|--|
| Facility | First Dose | Second Dose | |
| Hospital | 103,114 | 78,872 | |
| Fed. Pharmacy Partnership LTCF (CVS/Walgreens) | 33,820 | 24,929 | |
| MSDH/Drive Throughs | 272,456 | 130,333 | |
| Clinics | 128,224 | 67,906 | |
| Pharmacies | 36,434 | 2,015 | |

| Race* | | | | | |
|------------------|-----------------------------------|------------------|--------------|--------------|--|
| Race | Received One or More Doses | Fully Vaccinated | Vaccinations | Vaccination% | |
| White | 342,201 | 209,626 | 551,827 | 64% | |
| Black | 163,578 | 70,091 | 233,669 | 27% | |
| Asian | 8,110 | 4,028 | 12,138 | 1% | |
| AIAN** | 752 | 336 | 1,088 | 0% | |
| Pacific Islander | 374 | 194 | 568 | 0% | |
| Multi-racial | 69 | 50 | 119 | 0% | |
| Other | 35,789 | 22,009 | 57,798 | 7% | |

*Those with unknown race are excluded

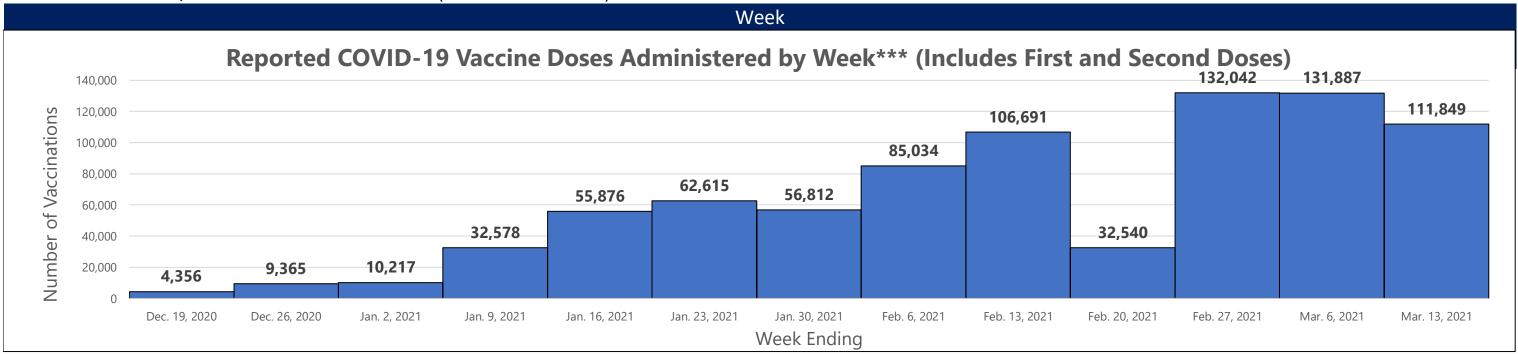
**American Indian and Alaskan Native

| Ethnicity | | | | | |
|--------------|----------------------------|------------------|--------------|--------------|--|
| Ethnicity | Received One or More Doses | Fully Vaccinated | Vaccinations | Vaccination% | |
| Not Hispanic | 515,958 | 289,178 | 805,136 | 90% | |
| Hispanic | 7,381 | 2,965 | 10,346 | 1% | |
| Unknown | 50,709 | 28,968 | 79,677 | 9% | |



**Those with unknown ages are excluded

***Two doses of Pfizer/Moderna or one dose of Janssen (Johnson and Johnson) vaccine



***Those with unknown week of vaccine administration are excluded