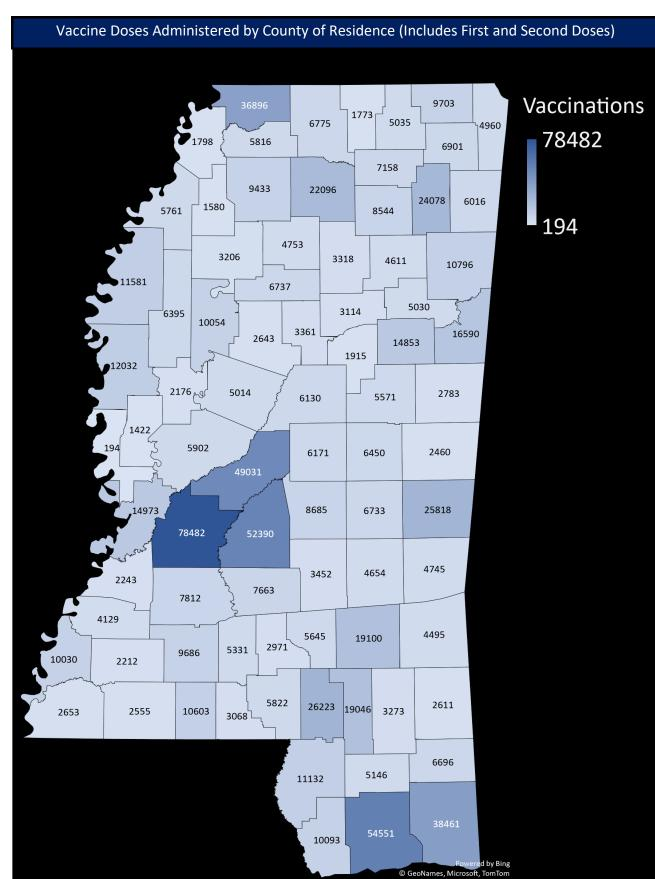
Mississippi State Department of Health COVID-19 Vaccination Reporting

Updated as of 8a.m. March 14, 2021

Vaccine providers administering COVID-19 vaccine are required to report the doses administered to the Mississippi Immunization Information Exchange (MIIX), the statewide immunization registry, within 24 hours after administration



Total Reported Vaccinations by Mississippi Providers			
Total Doses Administered	885,799		
People Receiving One or More Doses	579,795		
People Fully Vaccinated*	323,476		

*Two doses of Pfizer/Moderna or one dose of Janssen (Johnson and Johnson) vaccine

Vaccine Doses Distributed				
Fed. Pharmacy Partnership LTCF (CVS/Walgreens)	88,725			
Mississippi Enrolled Providers*	1,032,470			
Total	1,121,195			

*includes hospitals, private clinics, and MSDH drive through clinics

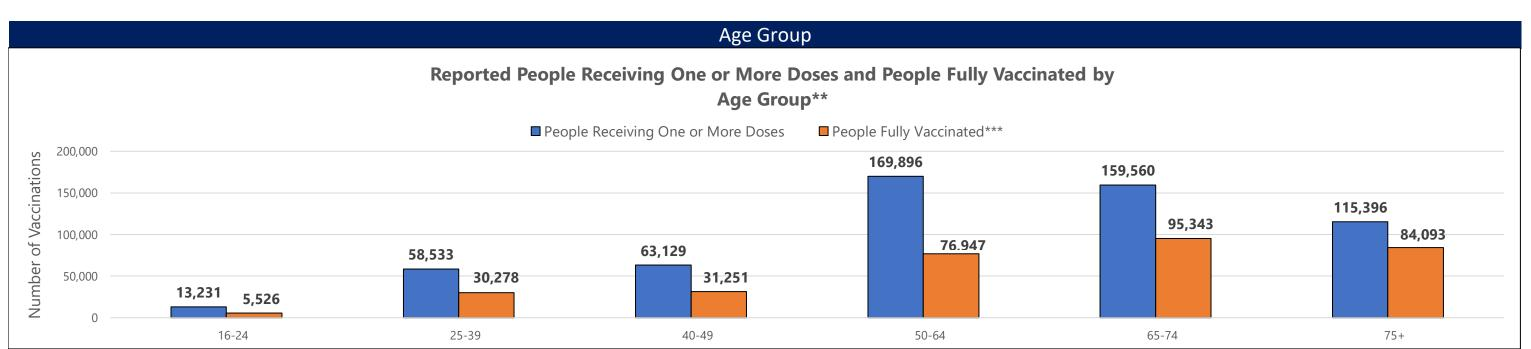
Vaccine Doses Administered by Facility			
Facility	First Dose	Second Dose	
Hospital	103,633	80,148	
Fed. Pharmacy Partnership LTCF (CVS/Walgreens)	34,443	25,052	
MSDH/Drive Throughs	273,638	130,353	
Clinics	130,353	68,037	
Pharmacies	37,728	2,414	

Race*						
Race	Received One or More Doses	Fully Vaccinated	Vaccinations	Vaccination%		
White	345,115	211,012	556,127	64%		
Black	165,489	70,958	236,447	27%		
Asian	8,233	4,044	12,277	1%		
AIAN**	772	341	1,113	0%		
Pacific Islander	374	192	566	0%		
Multi-racial	69	50	119	0%		
Other	36,065	21,994	58,059	7%		

^{*}Those with unknown race are excluded

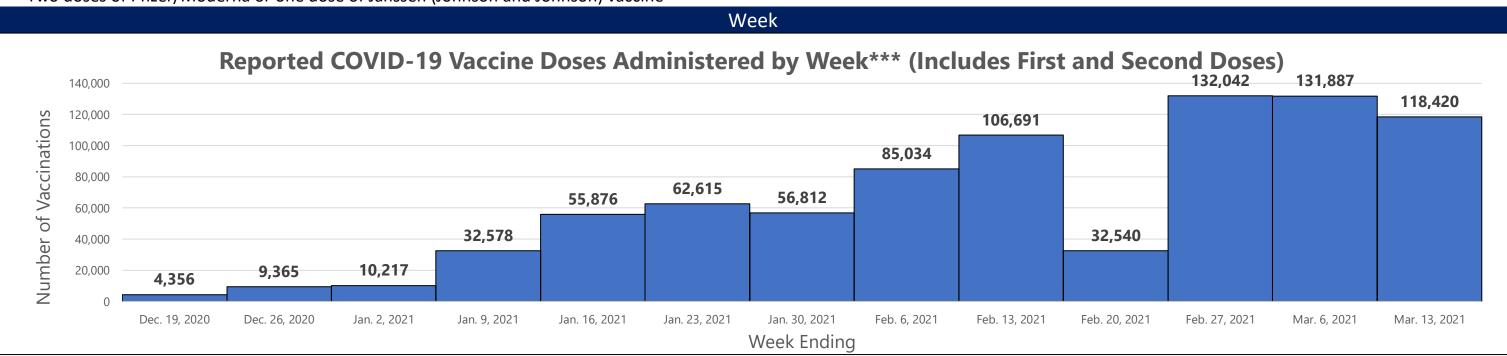
^{**}American Indian and Alaskan Native

Ethnicity					
Ethnicity	Received One or More Doses	Fully Vaccinated	Vaccinations	Vaccination%	
Not Hispanic	520,668	291,181	811,849	90%	
Hispanic	7,491	3,004	10,495	1%	
Unknown	51,636	29,262	80,898	9%	



^{**}Those with unknown ages are excluded

^{***}Two doses of Pfizer/Moderna or one dose of Janssen (Johnson and Johnson) vaccine



^{***}Those with unknown week of vaccine administration are excluded