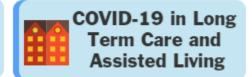

Coronavirus Disease 2019 (COVID-19)









Archive of Montana COVID-19 Epi Profiles



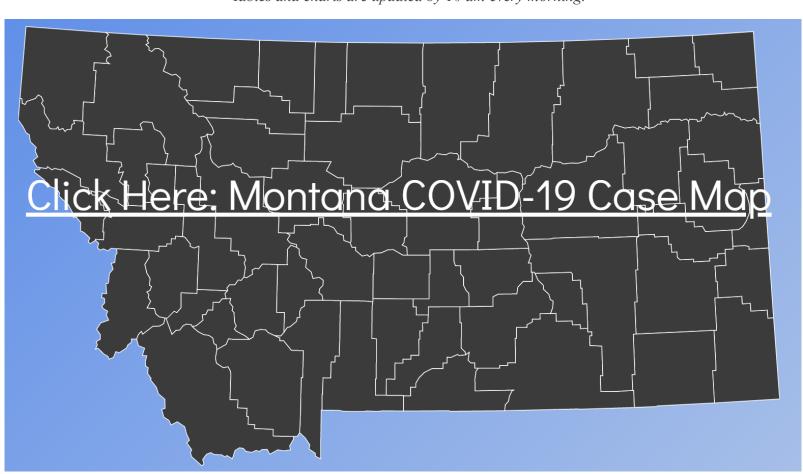
Demographic Information for Confirmed Cases

Data for the following tables are updated daily

COVID-19 Cases in Montana Total Number of Cases - Number of Deaths

35,159 399

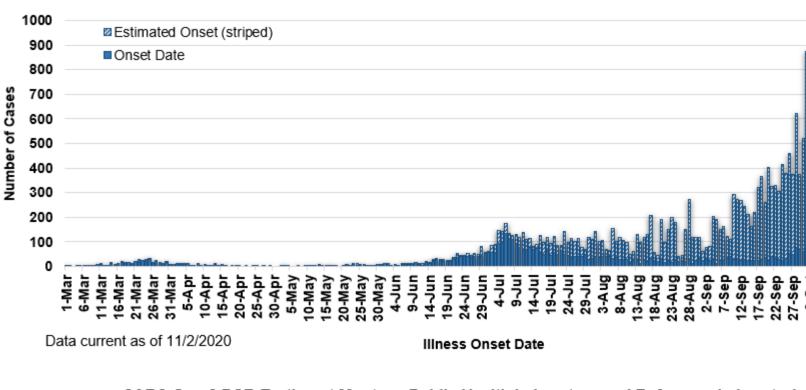
* Tables and charts are updated by 10 am every morning.



County of Residence	Number of Cases	Number of Deaths	Community Transmission*
Beaverhead	308	1	Yes
Big Horn	1,431	39	Yes
Blaine	385	7	
Broadwater	94	1	
Carbon	284	1	
Carter	77	2	**
Cascade	2,374	16	Yes
Chouteau	126	-	**
Custer	367	5 3	Yes
Daniels	49	3	
Dawson	296	4	
Deer Lodge	492	3	
Fallon	96	_	
Fergus	270	2	**
Flathead	3,750	27	Yes
Gallatin	3,743	9	Yes
Garfield	30		
Glacier	1,049	16	Yes
Golden Valley	16		
Granite	74		
Hill	934	20	
Jefferson	197		
Judith Basin	18		
Lake	656	7	
Lewis and Clark	1,173	6	Yes
Liberty	38		
Lincoln	343	6	Yes
Madison	214	1	Yes
McCone	68		
Meagher	91	5	Yes
Mineral	17		
Missoula	2,534	23	Yes
Musselshell	130	2	
Park	295		
Petroleum	4		
Phillips	196	1	
Pondera	196	1 5	
Powder River	67	5	
Powell	198		
Prairie	33		
Ravalli	577	4	Yes
Richland	365	6	
Roosevelt	1,043	30	
Rosebud	870	21	Yes
Sanders	113	2	
Sheridan	93		
Silver Bow	699	5	Yes
Stillwater	248	5 3 2 1	
Sweet Grass	110	2	
Teton	94	1	Yes
Toole	430	8	
Treasure	24	1	
Valley	401	1 5 3	
Wheatland	74	3	
Wibaux	45		
Yellowstone	7,260	96	Yes
Total	35,159	399	· · · · ·
	- 2		

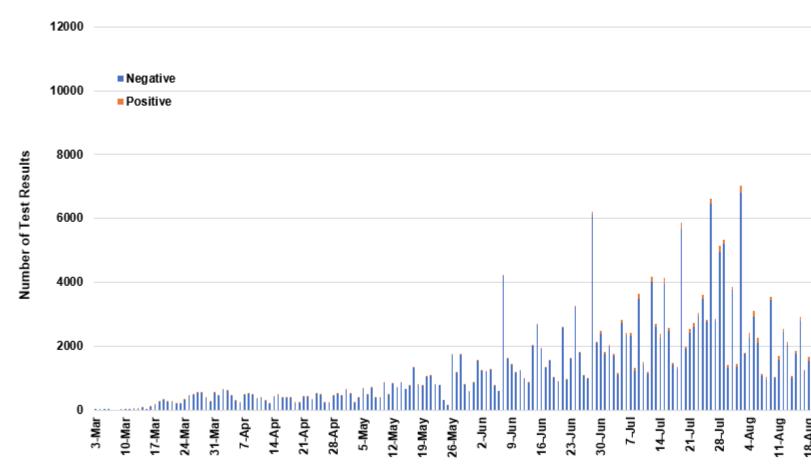
* Community transmission - a community has identified cases who are unable to be linked with other known cases or travel. This status has been determined after consultation between state and local health departments.

COVID-19 Cases in Montana by Date of Illness Onset, 2020 [N=35,159]



SARS-Cov-2 PCR Testing at Montana Public Health Laboratory and Reference Laboratorie

Test Result Date



Hospitalization Status

Number of Cases (percent of total)

Ever hospitalized 1,384 (4%)
Not Hospitalized 33,775 (96%)
Total 35,159

Number of Cases (percent of total) Age Group 0-9 years 1,466 (4%) 10-19 years 4,017 (11%) 20-29 years 7,112 (20%) 5,745 (16%) 30-39 years 40-49 years 4,670 (13%) 50-59 years 4,582 (13%) 60-69 years 3,827 (11%) 70-79 years 2,271 (6%) 80-89 years 1,084 (3%) 90-99 years 360 (1%) 100 +25 (<1%)

35,159

Sex Number of Cases (percent of total)

Female 18,208 (52%) Male 16,951 (48%)

Total 35,159

Total

Race and Ethnicity
White

Number of Cases (percent of total)
13.539 (39%)

American Indian, Alaska Native, Native Hawaiian, and Pacific Islander
Asian
Black or African American
Other Race

3,798 (11%)
70 (<1%)
121 (<1%)
1,040 (2%)

Undetermined/Under investigation 16,591 (47%)

Total 35,159 Ethnicity:

Hispanic/Latino 593 (2%)

Not Hispanic/Latino 14,447 (42%)
Undetermined/Under investigation 20,119 (55%)
Total 35,159

Current Status of Cases Number of Cases (percent of total)

Hospitalized 389 (1%)
Deceased 399 (1%)
Recovering 12,381 (35%)
Recovered and released from isolation 21,990 (63%)
Total number of cases 35,159

Location (at time of testing) of individuals diagnosed but not residing or counted in Montana:

10tai 250	County Beaverhead Big Horn Carbon Cascade Custer Dawson Deer Lodge Fallon Fergus Flathead Gallatin Glacier Granite Lake Lewis and Clark Lincoln Madison Meagher Missoula Park Powell Ravalli Silver Bow Stillwater Sweet Grass Toole Yellowstone Total	Number of Cases (percent of total) 3 (1%) 1 (<1%) 3 (1%) 20 (9%) 4 (2%) 3 (1%) 1 (<1%) 1 (<1%) 2 (1%) 46 (19%) 49 (20%) 1 (<1%) 1 (<1%) 1 (<1%) 1 (<1%) 10 (4%) 6 (2%) 3 (1%) 27 (11%) 1 (<1%) 17 (7%) 10 (3%) 1 (<1%) 8 (3%) 5 (2%) 2 (1%) 3 (1%) 2 (1%) 2 (1%) 3 (1%) 2 (1%) 2 (1%) 20 (9%) 250
-----------	--	---

Cases reported in the tables above include 13 residents of other states who were tested, isolated and/or hospitalized in Montana during the early phases of the pandemic. As COVID-19 is now widespread across the United States, data no longer include out-of-state residents who test positive in Montana in order to align with Council of State and Territorial Epidemiologists guidelines that classify cases by the individual's usual state of residence. This is standard practice for all communicable diseases to ensure accurate case reporting for Montana and the US. Additional individuals were diagnosed in Montana but are not included due to residency and/or the transient nature of their visit to the state: data for these individuals are reflected in the table immediately above.