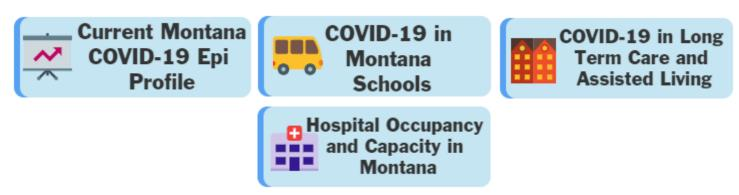
Coronavirus Disease 2019 (COVID-19)



Due to the state holiday 11/3/20, school and LTC/ALF reports will be posted the evening of 11/5/20

Archive of Montana COVID-19 Epi Profiles



Demographic Information for Confirmed Cases

Data for the following tables are updated daily

COVID-19 Cases in Montana Total Number of Cases - Number of Deaths

35,955 404

* Tables and charts are updated by 10 am every morning.



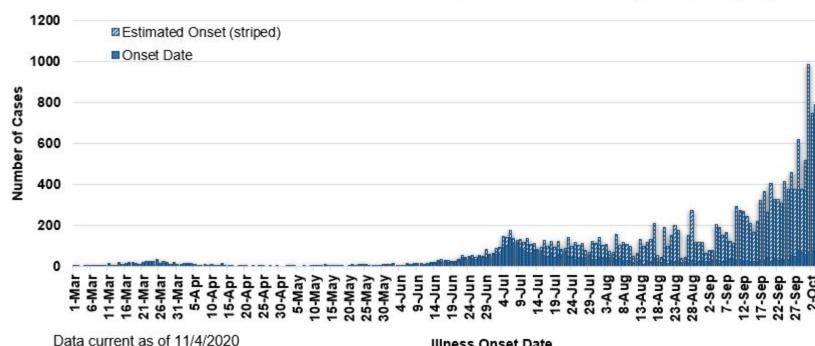
County of Residence Beaverhead Big Horn Blaine Broadwater	Number of Cases 309 1,478 397 94	Number of Deaths 1 40 8	Community Transmission* Yes Yes
Carbon	288	1	
Carter Cascade	77 2,472	2 16	Yes
Chouteau	130	10	165
Custer	371	5	Yes
Daniels	55	5 3 4 5	
Dawson	297	4	
Deer Lodge	500	5	
Fallon	96		
Fergus	271	2	
Flathead	3,847	27	Yes
Gallatin	3,909	9	Yes
Garfield	31		
Glacier	1,069	16	Yes
Golden Valley	16		
Granite	74		
Hill	970	20	
Jefferson	197		
Judith Basin	18	_	
Lake	665	7	
Lewis and Clark	1,214	6	Yes
Liberty	38		**
Lincoln	346	6	Yes

County of Residence	Number of Cases	Number of Deaths	Community Transmission*
Madison	216	1	Yes
McCone	68		
Meagher	91	5	Yes
Mineral	17		
Missoula	2,607	24	Yes
Musselshell	130	2	
Park	296		
Petroleum	4		
Phillips	197	1	
Pondera	198	1	
Powder River	67	5	
Powell	210		
Prairie	35		
Ravalli	595	4	Yes
Richland	370	6	
Roosevelt	1,045	30	
Rosebud	873	21	Yes
Sanders	117	2	
Sheridan	97		
Silver Bow	699	5	Yes
Stillwater	259	5 3 2 1	
Sweet Grass	117	2	
Teton	95	1	Yes
Toole	448	8	
Treasure	24	1	
Valley	405	5	
Wheatland	74	3	
Wibaux	45		
Yellowstone	7,327	96	Yes
Total	35,955	404	

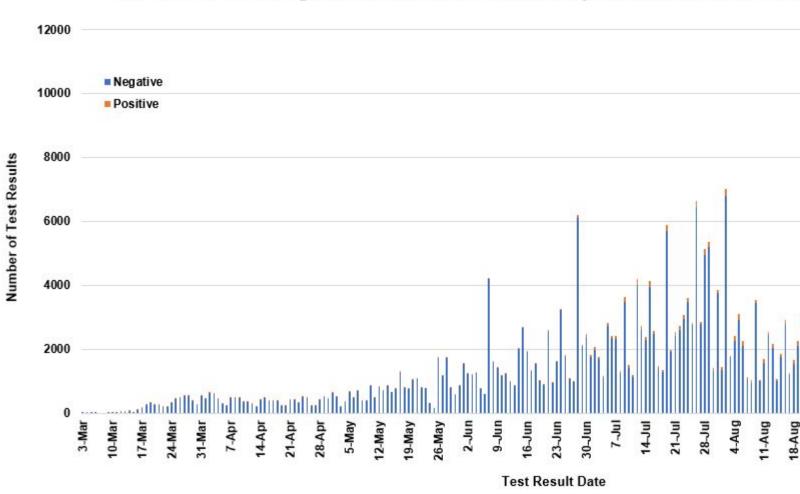
^{*} Community transmission - a community has identified cases who are unable to be linked with other known cases or travel. This status has been determined after consultation between state and local health departments.

COVID-19 Cases in Montana by Date of Illness Onset, 2020 [N=35,955]

Illness Onset Date



SARS-Cov-2 PCR Testing at Montana Public Health Laboratory and Reference Laboratories



View your county's test positivity rate at the Center for Medicare and Medicaid Services' (CMS) webpage.

Hospitalization Status Ever hospitalized Not Hospitalized Total	Number of Cases (percent of total) 1,402 (4%) 34,553 (96%) 35,955
Age Group 0-9 years 10-19 years 20-29 years 30-39 years 40-49 years 50-59 years 60-69 years 70-79 years 80-89 years 90-99 years 100+	Number of Cases (percent of total) 1,491 (4%) 4,096 (11%) 7,262 (20%) 5,864 (16%) 4,820 (13%) 4,680 (13%) 3,918 (11%) 2,324 (6%) 1,107 (3%) 366 (1%) 27 (<1%)
Total	35,955

 Sex
 Number of Cases (percent of total)

 Female
 18,611 (52%)

 Male
 17,343 (48%)

 Total
 35,955

Race and Ethnicity

Number of Cases (percent of total)

White 13,819 (38%)

American Indian, Alaska Native, Native Hawaiian, and Pacific Islander
Asian

Black or African American
Other Race
Undetermined/Under investigation

3,848 (11%)
71 (<1%)
122 (<1%)
1,094 (3%)
17,001 (47%)

Total 35,955

Ethnicity:

Total

Hispanic/Latino596 (2%)Not Hispanic/Latino14,667 (41%)Undetermined/Under investigation20,692 (58%)Total35,955

Current Status of Cases Number of Cases (percent of total)

Hospitalized 399 (1%)
Deceased 404 (1%)
Recovering 13,006 (36%)
Recovered and released from isolation 22,146 (62%)
Total number of cases 35,955

Location (at time of testing) of individuals diagnosed but not residing or counted in Montana:

Number of Cases (percent of total) County Beaverhead 3 (1%) Big Horn 1 (<1%) Carbon 3 (1%) 20 (9%) Cascade 4 (2%) Custer 3 (1%) Dawson Deer Lodge 1 (<1%) Fallon 1 (<1%) 2 (1%) Fergus 46 (19%) Flathead 49 (20%) Gallatin 1 (<1%) Glacier 1 (<1%) Granite 10 (4%) Lake 6 (2%) Lewis and Clark 3 (1%) Lincoln Madison 27 (11%) Meagher 1 (<1%) 17 (7%) Missoula Park 10 (3%) 1 (<1%) Powell 8 (3%) Ravalli 5 (2%) Silver Bow 2 (1%) Stillwater 3 (1%) **Sweet Grass** 2 (1%) Toole Yellowstone 20 (9%)

250

Cases reported in the tables above include 13 residents of other states who were tested, isolated and/or hospitalized in Montana during the early phases of the pandemic. As COVID-19 is now widespread across the United States, data no longer include out-of-state residents who test positive in Montana in order to align with Council of State and Territorial Epidemiologists guidelines that classify cases by the individual's usual state of residence. This is standard practice for all communicable diseases to ensure accurate case reporting for Montana and the US. Additional individuals were diagnosed in Montana but are not included due to residency and/or the transient nature of their visit to the state: data for these individuals are reflected in the table immediately above.