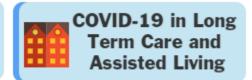

Coronavirus Disease 2019 (COVID-19)









## Archive of Montana COVID-19 Epi Profiles



Demographic Information for Confirmed Cases

Data for the following tables are updated daily

COVID-19 Cases in Montana Total Number of Cases - Number of Deaths

38,948 445

<sup>\*</sup> Tables and charts are updated by 10 am every morning.



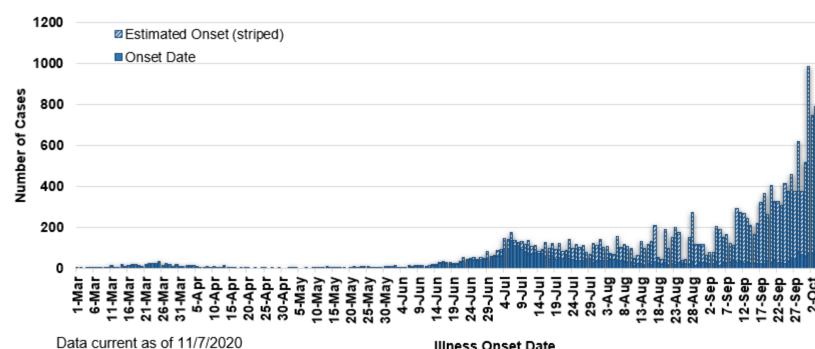
County of Residence Beaverhead Big Horn Blaine Broadwater Carbon	Number of Cases 332 1,534 404 111 344	Number of Deaths 2 40 8	Community Transmission* Yes Yes
Carter	86	1 2 34	
Cascade	2,844	34	Yes
Chouteau	160		
Custer	406	5	Yes
Daniels	57	5 3 7	
Dawson	341		
Deer Lodge	510	6	
Fallon	110		
Fergus	303	2	
Flathead	4,195	27	Yes
Gallatin	4,282	10	Yes
Garfield	31		
Glacier	1,103	17	Yes
Golden Valley	16		
Granite	83		
Hill	1,014	20	
Jefferson	231		
Judith Basin	21	-	
Lake	701	7	37
Lewis and Clark	1,354	7	Yes
Liberty	40	1	37
Lincoln	385	6	Yes

County of Residence	Number of Cases	Number of Deaths	Community Transmission*
Madison	249	1	Yes
McCone	71		
Meagher	96	5	Yes
Mineral	17		
Missoula	2,873	27 2	Yes
Musselshell	150	2	
Park	324		
Petroleum	5		
Phillips	212	3	
Pondera	198	1	
Powder River	74	5 1	
Powell	313	1	
Prairie	36		
Ravalli	660	4	Yes
Richland	384	6	
Roosevelt	1,085	31	
Rosebud	891	21	Yes
Sanders	118	2	
Sheridan	132		
Silver Bow	785	10	Yes
Stillwater	278	4	
Sweet Grass	136	2	
Teton	110		Yes
Toole	468	8	
Treasure	24	1	
Valley	446	5	
Wheatland	76	3	
Wibaux	47		
Yellowstone	7,688	97	Yes
Total	38,948	445	

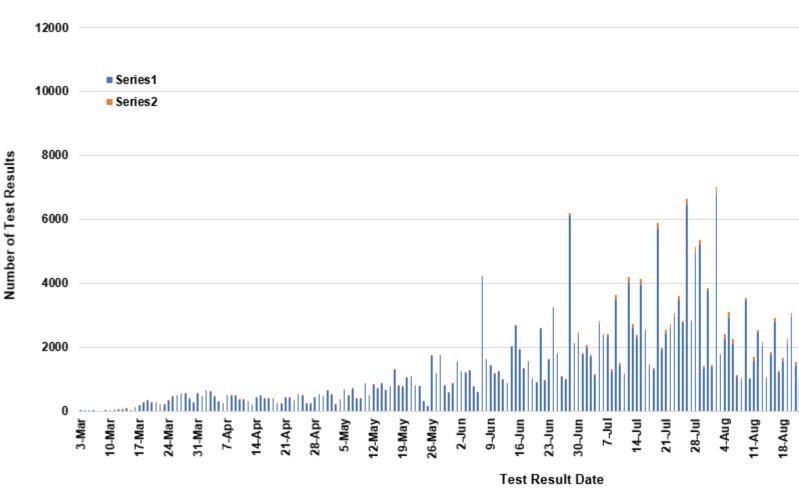
<sup>\*</sup> Community transmission - a community has identified cases who are unable to be linked with other known cases or travel. This status has been determined after consultation between state and local health departments.

## COVID-19 Cases in Montana by Date of Illness Onset, 2020 [N=38,948]

Illness Onset Date



## SARS-Cov-2 PCR Testing at Montana Public Health Laboratory and Reference Laboratories



View your county's test positivity rate at the Center for Medicare and Medicaid Services' (CMS) webpage.

Hospitalization Status	Number of Cases (percent of total)
Ever hospitalized	1,447 (4%)
Not Hospitalized	37,483 (96%)
Total	38,948
Age Group 0-9 years 10-19 years 20-29 years 30-39 years 40-49 years 50-59 years 60-69 years 70-79 years 80-89 years 90-99 years 100+ Total	Number of Cases (percent of total) 1,623 (4%) 4,463 (11%) 7,848 (20%) 6,318 (16%) 5,217 (13%) 5,093 (13%) 4,272 (11%) 2,503 (6%) 1,196 (3%) 390 (1%) 24 (<1%) 38,948

Sex Number of Cases (percent of total) Female 20,212 (52%) Male 18,736 (48%) 38,948 Total

Race and Ethnicity Number of Cases (percent of total) White 15,211 (38%)

American Indian, Alaska Native, Native Hawaiian, and Pacific Islander 4,001 (11%) 75 (<1%) 129 (<1%) Black or African American 1,323 (3%) Other Race Undetermined/Under investigation 18,209 (47%)

Total 38,948 **Ethnicity:** 

Hispanic/Latino 642 (2%) 15,859 (41%) Not Hispanic/Latino 22,447 (58%) Undetermined/Under investigation

**Total** 38,948

Current Status of Cases Number of Cases (percent of total)

Hospitalized 446 (1%) Deceased 445 (1%) Recovering 14,232 (36%) Recovered and released from isolation 23,825 (62%) Total number of cases 38,948

## Location (at time of testing) of individuals diagnosed but not residing or counted in Montana:

County Number of Cases (percent of total) Beaverhead 3 (1%) 1 (<1%) Big Horn 3 (1%) Carbon 20 (9%) Cascade 4 (2%) Custer Dawson 3 (1%) Deer Lodge 1 (<1%) Fallon 1 (<1%) 2 (1%) Fergus Flathead 46 (19%) 49 (20%) Gallatin Glacier 1 (<1%) 1 (<1%) Granite 10 (4%) Lake Lewis and Clark 6 (2%) Lincoln 3 (1%) Madison 27 (11%) 1 (<1%) 17 (7%) Meagher Missoula 10 (3%) Park 1 (<1%) Powell 8 (3%) Ravalli Silver Bow 5 (2%) 2 (1%) Stillwater 3 (1%) **Sweet Grass** Toole 2 (1%)

Yellowstone

20 (9%)

County Total Number of Cases (percent of total)

Cases reported in the tables above include 13 residents of other states who were tested, isolated and/or hospitalized in Montana during the early phases of the pandemic. As COVID-19 is now widespread across the United States, data no longer include out-of-state residents who test positive in Montana in order to align with Council of State and Territorial Epidemiologists guidelines that classify cases by the individual's usual state of residence. This is standard practice for all communicable diseases to ensure accurate case reporting for Montana and the US. Additional individuals were diagnosed in Montana but are not included due to residency and/or the transient nature of their visit to the state: data for these individuals are reflected in the table immediately above.