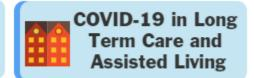

Coronavirus Disease 2019 (COVID-19)









Archive of Montana COVID-19 Epi Profiles



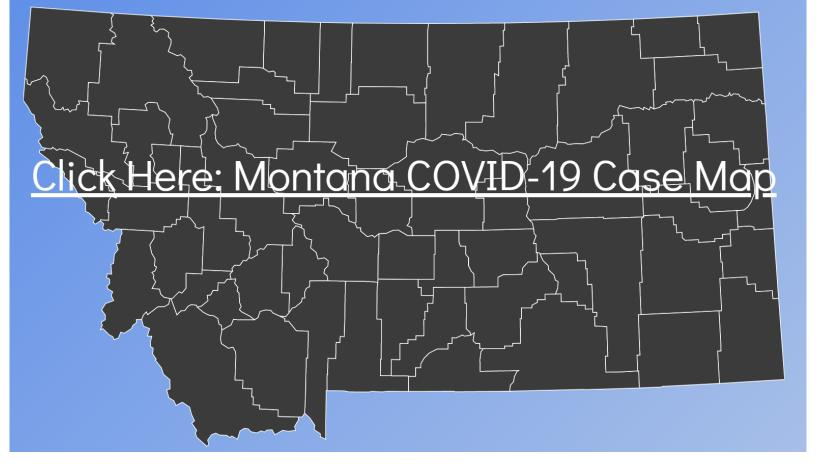
Demographic Information for Confirmed Cases

Data for the following tables are updated daily

COVID-19 Cases in Montana Total Number of Cases - Number of Deaths

49,398 543

^{*} Tables and charts are updated by 11 am every morning.



County of Residence Beaverhead Big Horn Blaine Broadwater	Number of Cases 479 1,700 465 144	Number of Deaths 3 47 14	Community Transmission* Yes Yes
Carbon	491	4	
Carter	97	3	
Cascade	4,133	51	Yes
Chouteau	210	1	
Custer	566	6	Yes
Daniels	68	6 3 8	
Dawson	456		
Deer Lodge	612	10	
Fallon	168		
Fergus	451	2	
Flathead	5,249	27	Yes
Gallatin	5,947	13	Yes
Garfield	50	1	
Glacier	1,117	18	Yes
Golden Valley	21		
Granite	103	1	
Hill	1,164	25	
Jefferson	333		
Judith Basin	39		
Lake	840	8	
Lewis and Clark	1,929	9	Yes
Liberty	52	1	•
Lincoln	575	6	Yes

County of Residence	Number of Cases	Number of Deaths	Community Transmission*
Madison	332	2	Yes
McCone	78		
Meagher	101	7	Yes
Mineral	27	1	
Missoula	3,596	32	Yes
Musselshell	181	2	
Park	477	1	
Petroleum	5		
Phillips	230	4	
Pondera	236	2	
Powder River	78	2 5	
Powell	391	1	
Prairie	48		
Ravalli	828	9	Yes
Richland	487	7	
Roosevelt	1,145	36	
Rosebud	825	23	Yes
Sanders	180	2	
Sheridan	217		
Silver Bow	1,290	13	Yes
Stillwater	363	4	
Sweet Grass	188	3 3 8	
Teton	135	3	Yes
Toole	573	8	
Treasure	28		
Valley	500	1 5 3	
Wheatland	90	3	
Wibaux	69	1	
Yellowstone	9,241	107	Yes
Total	49,398	543	

^{*} Community transmission - a community has identified cases who are unable to be linked with other known cases or travel. This status has been determined after consultation between state and local health departments.

View your county's test positivity rate at the Center for Medicare and Medicaid Services' (CMS) webpage.

Hospitalization Status	Number of Cases (percent of total)
Ever hospitalized	2,161 (4%)
Not Hospitalized	47,237 (96%)
Total	49,398

Age Group 0-9 years 10-19 years 20-29 years 30-39 years 40-49 years 50-59 years 60-69 years 70-79 years 80-89 years 90-99 years 100+ Total	Number of Cases (percent of total) 2,016 (4%) 5,756 (12%) 9,813 (20%) 7,954 (16%) 6,627 (13%) 6,479 (13%) 5,523 (11%) 3,200 (6%) 1,505 (3%) 491 (1%) 33 (<1%) 49,398

Sex Number of Cases (percent of total)

 Female
 24,523 (50%)

 Male
 22,363 (45%)

 Unknown
 2,512 (5%)

 Total
 49,398

Race and Ethnicity Number of Cases (percent of total)

White 29,718 (60%)

American Indian, Alaska Native, Native Hawaiian, and Pacific Islander
Asian

Black or African American

Other Race

Undetermined/Under investigation

5,688 (12%)
155 (<1%)
251 (1%)
2,702 (5%)
10,884 (22%)

Total 49,398

Ethnicity:

Lewis and Clark

Lincoln

Madison

Meagher

Missoula

Park

Powell

Ravalli Silver Bow

Stillwater

Hispanic/Latino 1,185 (2%)
Not Hispanic/Latino 30,723 (62%)
Undetermined/Under investigation 17,490 (35%)

Total 49,398

Current Status of Cases Number of Cases (percent of total)

Hospitalized 454 (1%)
Deceased 543 (1%)
Recovering 21,079 (43%)
Recovered and released from isolation 27,322 (55%)
Total number of cases 49,398

Location (at time of testing) of individuals diagnosed but not residing or counted in Montana:

County
Beaverhead
Big Horn

Number of Cases (percent of total)
3 (1%)
1 (<1%)

Carbon 3 (1%) Cascade 20 (9%) 4 (2%) Custer 3 (1%) Dawson 1 (<1%) Deer Lodge 1 (<1%) Fallon 2 (1%) Fergus Flathead Gallatin 1 (<1%) Glacier Granite 1 (<1%) Lake

1 (<1%)
1 (<1%)
2 (1%)
46 (19%)
49 (20%)
1 (<1%)
1 (<1%)
10 (4%)
6 (2%)
3 (1%)
27 (11%)
1 (<1%)
17 (7%)
10 (3%)
1 (<1%)

8 (3%)

5 (2%)

2(1%)

County	Number of Cases (percent of total)
Sweet Grass	3 (1%)
Toole	2 (1%)
Yellowstone	20 (9%)
Total	250

Cases reported in the tables above include 13 residents of other states who were tested, isolated and/or hospitalized in Montana during the early phases of the pandemic. As COVID-19 is now widespread across the United States, data no longer include out-of-state residents who test positive in Montana in order to align with Council of State and Territorial Epidemiologists guidelines that classify cases by the individual's usual state of residence. This is standard practice for all communicable diseases to ensure accurate case reporting for Montana and the US. Additional individuals were diagnosed in Montana but are not included due to residency and/or the transient nature of their visit to the state: data for these individuals are reflected in the table immediately above.