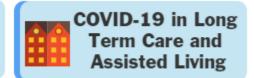

Coronavirus Disease 2019 (COVID-19)









Archive of Montana COVID-19 Epi Profiles



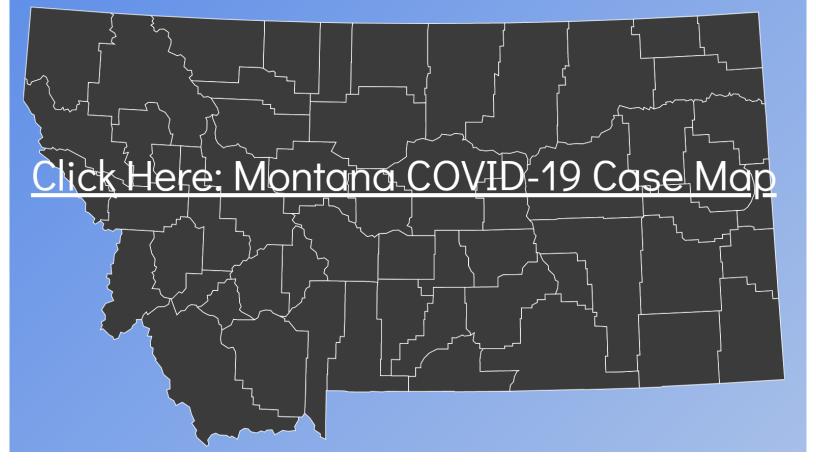
Demographic Information for Confirmed Cases

Data for the following tables are updated daily

COVID-19 Cases in Montana Total Number of Cases - Number of Deaths

51,818 561

^{*} Tables and charts are updated by 11 am every morning.



County of Residence Beaverhead Big Horn Blaine Broadwater	Number of Cases 489 1,733 475 151	Number of Deaths 3 48 17	Community Transmission* Yes Yes
Carbon	510	4	
Carter	100	4 3	
Cascade	4,344	53	Yes
Chouteau	221	1	
Custer	620	6 3	Yes
Daniels	88	3	
Dawson	492	8	
Deer Lodge	632	10	
Fallon	200		
Fergus	467	2	
Flathead	5,488	27	Yes
Gallatin	6,233	13	Yes
Garfield	55	1	
Glacier	1,145	18	Yes
Golden Valley	22		
Granite	112	1	
Hill	1,192	25	
Jefferson	371		
Judith Basin	46		
Lake	866	10	
Lewis and Clark	2,048	9	Yes
Liberty	59	1	**
Lincoln	620	6	Yes

County of Residence	Number of Cases	Number of Deaths	Community Transmission*
Madison	353	2	Yes
McCone	81		
Meagher	102	7	Yes
Mineral	32	1	
Missoula	3,819	32	Yes
Musselshell	186	2 2	
Park	492	2	
Petroleum	5		
Phillips	240	5	
Pondera	258	5 2 5	
Powder River	79		
Powell	393	1	
Prairie	60		
Ravalli	920	9	Yes
Richland	490	7	
Roosevelt	1,165	37	
Rosebud	833	23	Yes
Sanders	185	2	
Sheridan	224		
Silver Bow	1,506	17	Yes
Stillwater	375	4	
Sweet Grass	208	4 3 3	
Teton	154	3	Yes
Toole	574	8	
Treasure	28		
Valley	507	1 5 3	
Wheatland	94		
Wibaux	73	1	
Yellowstone	9,603	109	Yes
Total	51,818	561	

^{*} Community transmission - a community has identified cases who are unable to be linked with other known cases or travel. This status has been determined after consultation between state and local health departments.

View your county's test positivity rate at the Center for Medicare and Medicaid Services' (CMS) webpage.

Hospitalization Status	Number of Cases (percent of total)
Ever hospitalized	2,221 (4%)
Not Hospitalized	49,597 (96%)
Total	51,818

Sex Number of Cases (percent of total)

 Female
 25,803 (50%)

 Male
 23,441 (45%)

 Unknown
 2,574 (5%)

 Total
 51,818

Race and Ethnicity

Number of Cases (percent of total)

White 30,499 (60%)

American Indian, Alaska Native, Native Hawaiian, and Pacific Islander
Asian

Black or African American

Other Race

Undetermined/Under investigation

5,733 (11%)
253 (1%)
253 (1%)
2,731 (5%)
12,442 (22%)

Total 51,818

Ethnicity:

Hispanic/Latino1,210 (2%)Not Hispanic/Latino31,310 (62%)Undetermined/Under investigation19,298 (36%)

Total 51,818

Current Status of Cases Number of Cases (percent of total)

Hospitalized 482 (1%)
Deceased 561 (1%)
Recovering 20,298 (42%)
Recovered and released from isolation 30,477 (56%)
Total number of cases 51,818

Location (at time of testing) of individuals diagnosed but not residing or counted in Montana:

County
Beaverhead
Big Horn
Carbon

Number of Cases (percent of total)
3 (1%)
1 (<1%)
3 (1%)

Cascade 20 (9%) 4 (2%) Custer 3 (1%) Dawson 1 (<1%) Deer Lodge 1 (<1%) Fallon 2 (1%) Fergus Flathead 46 (19%) Gallatin 49 (20%)

 Flathead
 46 (19%)

 Gallatin
 49 (20%)

 Glacier
 1 (<1%)</td>

 Granite
 1 (<1%)</td>

 Lake
 10 (4%)

 Lewis and Clark
 6 (2%)

 Lincoln
 3 (1%)

 Madison
 27 (11%)

 Meagher
 1 (<1%)</td>

 Madison
 27 (11%)

 Meagher
 1 (<1%)</td>

 Missoula
 17 (7%)

 Park
 10 (3%)

 Powell
 1 (<1%)</td>

 Ravalli
 8 (3%)

 Silver Bow
 5 (2%)

Stillwater 2 (1%)

County	Number of Cases (percent of total)
Sweet Grass	3 (1%)
Toole	2 (1%)
Yellowstone	20 (9%)
Total	250

Cases reported in the tables above include 13 residents of other states who were tested, isolated and/or hospitalized in Montana during the early phases of the pandemic. As COVID-19 is now widespread across the United States, data no longer include out-of-state residents who test positive in Montana in order to align with Council of State and Territorial Epidemiologists guidelines that classify cases by the individual's usual state of residence. This is standard practice for all communicable diseases to ensure accurate case reporting for Montana and the US. Additional individuals were diagnosed in Montana but are not included due to residency and/or the transient nature of their visit to the state: data for these individuals are reflected in the table immediately above.