

8,267

Situation Report #372

Navajo Nation Dikos Ntsaaígíí-19 (COVID-19)



1,943

Last Updated: March 8, 2021

Navajo Nation Residents

Total Confirmed Cases ¹			Total Recovered			Total Confirmed Deaths		
29,873 New Cases from Last Update: 6			16,184			1,203 New Death(s) Reported: 2		
Total Tests Completed ²			Total Positive Tests ³			Total Negative Tests		
246,802			38,065			198,123		
Service Area Confirmed Cases								
Bordertown	Chinle	Crownpoint	Fort Defiance	Gallup	Kaventa	Shiprock	Tuba City	Winslow

4,724

2,640

5,495

Daily Confirmed Cases on Navajo Nation in All 400 200 100 Mar 1, 20 May 1, 20 Jul 1, 20 Sep 1, 20 Nov 1, 20 Jan 1, 21

2,859

3,558

Navajo Nation Service Area Rates per 10,000 population

5,015

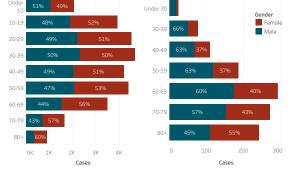
3,621



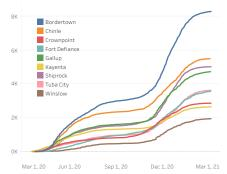
**Map reflects estimates on the total number of cases by population area since March 2020, NOT the number of cases in the past 7 or 14 days as presented in Gating Criteria. This map does not reflect current risk levels.

*Click on service area to display more information. Click outside service area to display Navajo Nation information. Ramah is included with Gallup service area and Alamo, Tohajiilee are included with Crownpoi Mar 1, 21 service area.

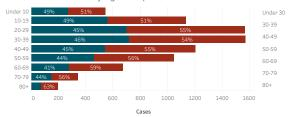
COVID-19 Deaths by Age Groups COVID-19 by Age Groups



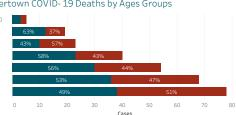
Total Count of Cases since March



Bordertown COVID-19 by Age Groups



Bordertown COVID- 19 Deaths by Ages Groups



- Some Cases are due to delayed reporting
 Multiple tests performed on same individuals have been de-duplicated.
 Includes bordertown

Data is updated Monday - Friday