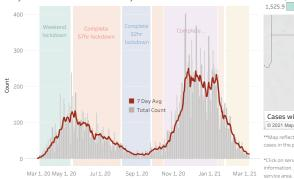
Situation Report #373



Navajo Nation Dikos Ntsaaígíí-19 (COVID-19) Last Updated: March 9, 2021

Navajo Nation Residents								
Total Confirmed Cases ¹			Total Recovered			Total Confirmed Deaths		
29,887 New Cases from Last Update: 12			16,202			1,204 New Death(s) Reported: 1		
Total Tests Completed ²			Total Positive Tests ³			Total Negative Tests		
247,314			38,102			198,542		
Service Area Confirmed Cases								
Bordertown	Chinle	Crownpoint	Fort Defiance	Gallup	Kayenta	Shiprock	Tuba City	Winslow
8,269	5,496	2,860	3,558	4,727	2,641	5,017	3,624	1,946

Daily Confirmed Cases on Navajo Nation in All



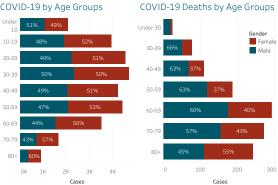
Navajo Nation Service Area Rates per 10,000 population 2,412.9 1,525.9



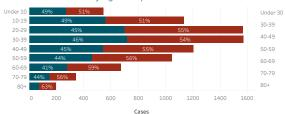
*Click on service area to display more information. Click outside service area to display Navajo Nation information. Ramah is included with Gallup service area and Alamo, Tohajiilee are included with Crownpoint

Total Count of Cases since March

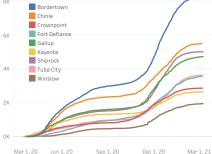
COVID-19 by Age Groups



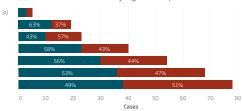
Bordertown COVID-19 by Age Groups







Bordertown COVID- 19 Deaths by Ages Groups



Some Cases are due to delayed reporting
Multiple tests performed on same individuals have been de-duplicated.
Includes bordertown

Data is updated Monday - Friday

Data is reported by the Navajo Epidemiology Center at different times throughout the week Please note the last updated date.

Date is based on notification by states.

accuracy and reliability of the data, however, the data is provided "as is" without warranty of any kind. NDOH/NEC disclaims any responsibility as to the quality, accuracy, reliability, timeliness, usefulness or completeness of data or information as provided. Data should not be used as advice or be a substitute for specific advice from a professional. Please be aware that the data may contain errors in collection, analysis and representation and ma not meet the needs or expectations of users. Errors may not always be co Made by: Tex Etsitty ...