

## Situation Report #375

# Navajo Nation Dikos Ntsaaígíí-19 (COVID-19)



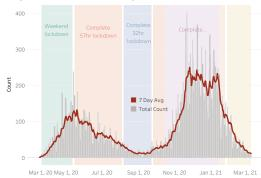
Last Updated: March 11, 2021

## Navajo Nation Residents

Total Confirmed Cases <sup>1</sup>			Total Recovered			Total Confirmed Deaths					
29,911			16,212			1,212					
New Cases fr	om Last Update:	8				New I	Death(s) Reported:	7			
Total Tests Completed <sup>2</sup>			Total Positive Tests <sup>3</sup>			Total Negative Tests					
248,630			38,175			199,649					
Service Area Confirmed Cases											
Bordertown	Chinle	Crownpoint	Fort Defiance	Gallup	Kayenta	Shiprock	Tuba City	Winslow			
0 270	E 407	2.064	2 562	4 720	2 6 4 2	E 010	2 620	1 050			

Bordertown	Chinle	Crownpoint	Fort Defiance	Gallup	Kayenta	Shiprock	Tuba City	Winslow
8,278	5,497	2,864	3,562	4,730	2,643	5,019	3,628	1,950

## Daily Confirmed Cases on Navajo Nation in All



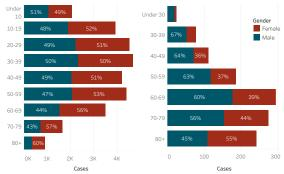
## Navajo Nation Service Area Rates per 10,000 population



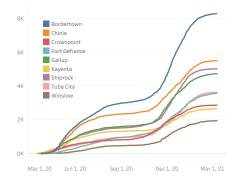
\*\*Map reflects estimates on the total number of cases by population area since March 2020, NOT the number of cases in the past 7 or 14 days as presented in Gating Criteria. This map does not reflect current risk levels.

\*Click on service area to display more information. Click outside service area to display Navajo Nation information. Ramah is included with Gallup service area and Alamo, Tohajiilee are included with Crownpoint

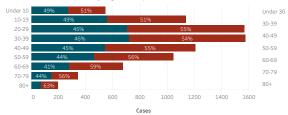
#### COVID-19 Deaths by Age Groups COVID-19 by Age Groups



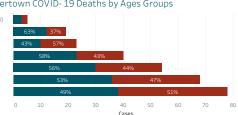
#### Total Count of Cases since March



#### Bordertown COVID-19 by Age Groups



#### Bordertown COVID- 19 Deaths by Ages Groups



- Some Cases are due to delayed reporting
  Multiple tests performed on same individuals have been de-duplicated.
  Includes bordertown

Data is updated Monday - Friday