Situation Report #377



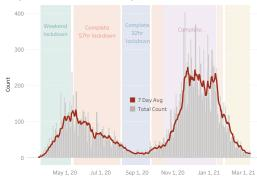


Last Updated: March 13, 2021

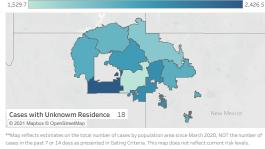
## Navajo Nation Residents

Total Confirmed Cases <sup>1</sup>			Total Recovered			Total Confirmed Deaths		
29,945 New Cases from Last Update: 15			16,223			1,218 New Death(s) Reported: 3		
Total Tests Completed <sup>2</sup>			Total Positive Tests <sup>3</sup>			Total Negative Tests		
248,781			38,179			199,803		
Service Area Confirmed Cases								
Bordertown 8,302	Chinle 5,508	Crownpoint 2,867	Fort Defiance 3,567	Gallup 4,732	Kayenta 2,644	Shiprock 5,020	Tuba City <b>3,632</b>	Winslow 1,957

Daily Confirmed Cases on Navajo Nation in All

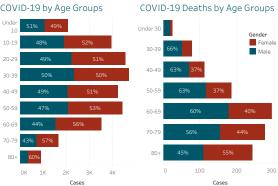


Navajo Nation Service Area Rates per 10,000 population



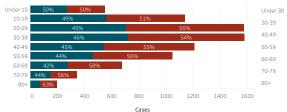
\*Click on service area to display more information. Click outside service area to display Navajo Nation information. Ramah is included with Gallup service area and Alamo, Tohajiilee are included with Crownpoint service area.

COVID-19 by Age Groups

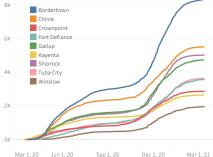




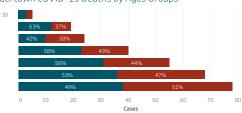
## Bordertown COVID-19 by Age Groups







Bordertown COVID- 19 Deaths by Ages Groups



Some Cases are due to delayed reporting
Multiple tests performed on same individuals have been de-duplicated.
Includes bordertown

Data is updated Monday - Friday

Data is reported by the Navajo Epidemiology Center at different times throughout the we Please note the last updated date.

Date is based on notification by states.

accuracy and reliability of the data, however, the data is provided "as is" without warranty of any kind. NDOH/NEC disclaims any responsibility as to the quality, accuracy, reliability, timeliness, usefulness or completeness of data or information as provided. Data should not be used as advice or be a substitute for specific advice from a professional. Please be aware that the data may contain errors in collection, analysis and representation and ma not meet the needs or expectations of users. Errors may not always be co Made by: Tex Etsitty ..