Situation Report #379

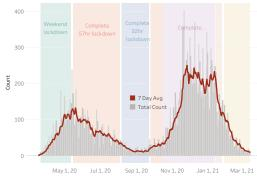
Last Updated: March 15, 2021





Navajo Nation Residents Total Confirmed Cases<sup>1</sup> Total Recovered Total Confirmed Deaths 29,954 16,276 1,218 New Cases from Last Update: 6 New Death(s) Reported: 0 Total Tests Completed<sup>2</sup> Total Positive Tests<sup>3</sup> Total Negative Tests 200,548 249,493 38,207 Service Area Confirmed Cases Gallup Kayenta Bordertown Chinle Crownpoint Fort Defiance Shiprock Tuba City Winslow 8,304 5,511 2,867 3,567 4,732 2,644 5,022 3,634 1,959

Daily Confirmed Cases on Navajo Nation in All



1,529.7 ,429.0

Navajo Nation Service Area Rates per 10,000 population

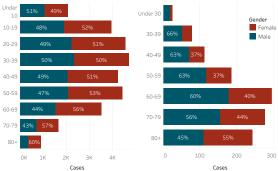


\*Click on service area to display more information. Click outside service area to display Navajo Nation

information. Ramah is included with Gallup service area and Alamo, Tohajiilee are included with Crownp service area

Total Count of Cases since March

COVID-19 by Age Groups




800

Cases

1000

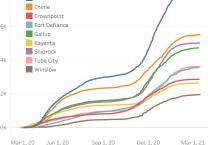
1200

1400 1600

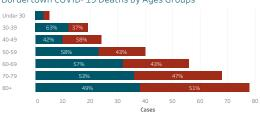


COVID-19 Deaths by Age Groups

## Bordertown



Bordertown COVID- 19 Deaths by Ages Groups



Some Cases are due to delayed reporting
Multiple tests performed on same individuals have been de-duplicated.

400 600

Bordertown COVID-19 by Age Groups

Data is updated Monday - Friday

Under 10

30-3 40.49

50-5

80-

200

Data is reported by the Navajo Epide Please note the last updated date.

Date is based on notification by states

accuracy and reliability of the data, however, the data is provided "as is" without warranty of any kind. NDOH/NEC disclaims any responsibility as to the quality, accuracy, reliability, timeliness, usefulness or completeness or data or information as provided. Data should not be used as advice or be a substitute for specific advice from a professional. Please be aware that the data may contain errors in collection, analysis and representation and me not meet the needs or expectation Made by: Tex Etsitty ...

80+