Situation Report #381

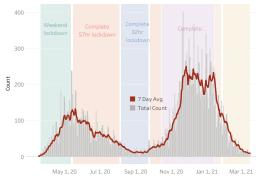
Last Updated: March 17, 2021



Navajo Nation Dikos Ntsaaígíí-19 (COVID-19)

Navajo Nation Residents Total Confirmed Cases¹ Total Recovered Total Confirmed Deaths 16,288 29,968 1,222 New Cases from Last Update: 10 New Death(s) Reported: 3 Total Tests Completed² Total Positive Tests³ Total Negative Tests 200,988 250,106 38,239 Service Area Confirmed Cases Gallup Kayenta Bordertown Chinle Crownpoint Fort Defiance Shiprock Tuba City Winslow 8,309 5,512 2,869 3,568 4,735 2,646 5,025 3,634 1,961

Daily Confirmed Cases on Navajo Nation in All





*Click on service area to display more information. Click outside service area to display Navajo Nation information. Ramah is included with Gallup service area and Alamo, Tohajiilee are included with Crownp service area

Total Count of Cases since March

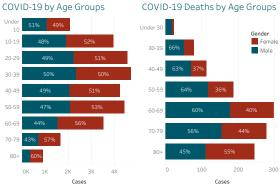
Under 10 10-19

30-39

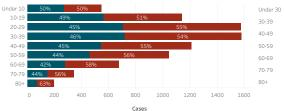
40-4

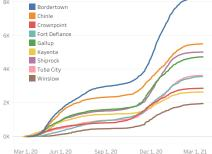
60-69 70-79

80-

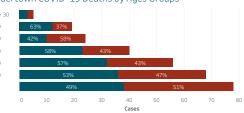








Bordertown COVID- 19 Deaths by Ages Groups



Some Cases are due to delayed reporting
Multiple tests performed on same individuals have been de-duplicated.

Data is updated Monday - Friday

Data is reported by the Navajo Epide Please note the last updated date.

Date is based on notification by states

accuracy and reliability of the data, however, the data is provided "as is" without warranty of any kind. NDOH/NEC disclaims any responsibility as to the quality, accuracy, reliability, timeliness, usefulness or completeness or data or information as provided. Data should not be used as advice or be a substitute for specific advice from a professional. Please be aware that the data may contain errors in collection, analysis and representation and me not meet the needs or expectation Made by: Tex Etsitty ...